

Catalogue 2025

3

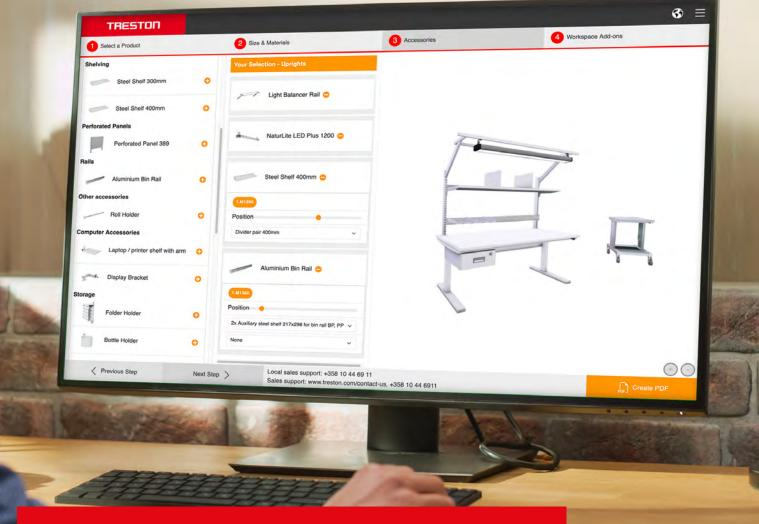
lint i

INDUSTRIAL FURNITURE AND WORKSTATIONS

WORKSPACES FOR HAPPIER WORKFACES

OTI

Design your own workstation or trolley and view it in 3D



ONLINE 3D

CONFIGURATOR



Improved user experience with our enhanced 3D Configurator! The latest version boasts a suite of enhancements, ensuring a more intuitive, user-friendly, and visually appealing experience.

To get started, all you need is a mobile phone or a computer with internet browser; no downloading is required and using the software is free of charge.

3d.treston.com

Workspaces for happier workfaces

About us	4
Industrial ergonomics	6
ESD protection	12
LEAN thinking	14
Customised workstation solutions	16
Our sustainability approach	18
Decorating with colour	20

1.	Workbenches	21
	Concept - the most versatile workbench	24
	WB - aesthetic and easily adaptable	30
	QuatreX - 4-legged electric workbench	34
	TED - electric desk for industrial use	38
	Quick Edge - extremely fast height adjustment	42
	TP - ideal basic workbench	44
	TPH - standard workbench with one shelf	50
	TPB - efficient packing bench	54
	Industrial workbenches - for heavy industry	56

2.	Workbench accessories	60
	Concept, QuatreX, TED, Quick Edge, TP, Industrial workbenches	61
	WB and QuatreX	78
	TPH and TPB	83
	Accessories that suit all benches	88
	Packing material roll stands and cutters	92

3. Lighting

4.

Chairs

5.	Trolleys	108
	Ergonomics for manual handling of loads	110
	Universal trolley WTR	116
	Treston Industrial Multi trolley	117
	Adjustable trolley TRTA	120
	Reel holder trolley RRT	121
	Mobile workstations	122
	Trolleys for additional workspace	123
	Packing trolleys	124
	Heavy-duty trolley	126
	Fitter's trolley	127
	Tool trolley	128
	Bin and cabinet trolley	130

6.	Drawer units	132
	Light steel cabinet LMC	134
	Drawer units 30 and 35	135
	Drawer unit 45	136
	Drawer unit 53	140
	Drawer units 70, 90 and 130	144

7.	Storage systems	158
	FiFo Flow Rack	159
	Shelving system	164
	Heavy shelving system	167
	Shelving cabinets	170
	Industrial cabinets	172
	Perforated panels	177
	Tool storage systems	180
	Panel hooks	184
	Small-parts storage cabinets	191
	Spacemisers for small-parts storage cabinets	193
	Storage bin cabinets	194
	Spacemisers for storage bin cabinets	195
	High density storage cabinets	196
	Shelf bins	197
	Stacking bins	202
	Storage and picking bins	205
	Small drawers	206
	Stacking bin racks	207

8. Spare parts

94

101

210





WORKSPACES For happier Workfaces

There's no way around it. Sustainable long term business success in every industry is founded on empowered, motivated and healthy employees, and hyper adaptability to constant change. OGS

0

8

The solution is simple.

A smart industrial workspace that adapts flexibly to the needs of the individual and the constant changes in the process. A next generation workstation and material flow solution that drives better business performance , environmental performance and personal performance by integrating and optimizing all work phases into a leaner, cleaner and greener process.

With decades of experience, in depth understanding of ergonomics in industrial environments, unmatched ESD competence and proven LEAN knowhow we at Treston are in a unique position to help our customers in keeping their business and people in good shape.

Workspaces for happier workfaces.

This is our aspiration. This is our promise. This is what Treston is all about.





(TRESTOR)

חמדפשא

0

(2)(3)<l

•

TRESTON

TRESTON

600,000+ workstations delivered

Beng

50+ years of ergonomic workspace development and manufacturing

30+ countries, global footprint

IRESTON - WORKSPACES FOR HAPPIER WORKFACES

1

Industrial ergonomics



Have you paid attention to the methods of transferring objects, the placement and accessibility of tools, the opportunities to perform one's work either sitting down or standing up, and lighting at your workplace? All of the above are part of ergonomic workstation design, and companies that have paid attention to these have been able to significantly improve their productivity.

However, good ergonomics means more than the ability to adjust a workstation's furniture. Improving ergonomics requires knowing the work process from start to finish, but most importantly, identifying the individual needs of the job and the employee. Developing the working environment and working methods pays off, as it helps the company reduce the amount of sick leave and the number of accidents at work, improve the quality of work, and increase efficiency and production volumes. Employees who work in a pleasant environment are more energetic and productive.

DEFINITION OF ERGONOMICS

"The word ergonomics — "the science of work" is derived from the Greek ergon (work) and nomos (laws). Ergonomics (or human factors) is the scientific discipline concerned with the understanding of interactions among humans and other elements of a system, and the profession that applies theory, principles, data, and methods to design in order to optimize human well-being and overall system performance."

Why should you invest in ergonomics?

Musculoskeletal disorders (MSDs) affect most employees. According to European Agency for Safety and Health at Work musculoskeletal disorders (MSDs) are the single largest occupational health hazard in Europe: up to three out of five employees report musculoskeletal symptoms. In addition, Confederation of Finnish Industries has reported that employees in the industrial sector have the most absences due to sickness, on average 16 working days per person/year.

Proper ergonomics can reduce MSD-related absences and improve productivity resulting in significant annual savings. A study estimating the effectiveness of ergonomics interventions revealed that musculoskeletal symptoms and disorders were reduced 57% and absences due to MSDs reduced 72% as a result of measures that improve ergonomics. The above mentioned study on the effectiveness of ergonomics interventions concluded that productivity improved 46% through measures that improved ergonomics.

Indeed there are several aspects that proper ergonomics can have a positive impact on in the long run. The benefits of proper ergonomics are both for the employer and for the employee.

Benefits of ergonomics to the EMPLOYER

- Improves occupational safety and reduces sickness absences
- Improves employees' performance
- Reduces occupational health care costs
- Increases productivity and efficiency
- Motivates and engages employees

Benefits of ergonomics to the EMPLOYEE

- Improves employees' health and well-being
- Healthy and safe working environments promote the ability to work and also have a positive effect on the ability to function during leisure time
- More satisfaction for your work



How to improve the ergonomics of your workspace?

Below you will find a list of the five key factors that you can use to improve the ergonomics of your industrial workstations.

1. Have everything you need close by

When sizing your workstations, make sure that the necessary equipment and furniture are right where they need to be. This includes ensuring that there is sufficient space for various work tasks and that you can easily switch between each task. Remember to pay attention to the purpose of each workspace, as a functional and efficient space is also a safe one.

When planning the layout of your furniture and equipment, ensure that all the devices and materials you need are readily available and easy to reach. Any infrequently used materials can be stored on a shelf or auxiliary top or in a drawer, for example. A carefully planned workspace is also a productive one.

2. Have enough adjustable lighting at your disposal

Your eyes are just as sensitive to your working conditions as the rest of your body. That's why you need to be able to adjust your lighting to each task at hand. Make sure that sufficient lighting is available for each work phase and task. Any tasks that demand a great deal of accuracy for longer periods of time, such as quality control or assembly work, usually require lots of light as well.

When your light source is both sufficiently powerful and correctly directed, it can provide the lighting and contrast you need – regardless of personal preference or the accuracy demanded by each task.

3. Handle your loads carefully

You may think that lifting a 20–25 kg package does not sound like much of a challenge, but manually handling even these types of smaller loads can result in back problems and many other adverse effects to your health. In general, the manual handling of loads represents a major occupational risk that can lead to injuries to the lower back and shoulders. To ensure the health, safety and efficiency of you and your employees, pay particular attention to how loads are handled at your place of work.

To guarantee the efficiency and ergonomics of your workplace, choose the right trolley or mobile auxiliary top for transporting any larger loads, and instruct your employees on the correct techniques for handling loads.

4. Adjust your working posture regularly

Make sure that you vary your working posture throughout the day. It's never a good idea to remain in the same position all the time, no matter if you're seated or standing - so remember to change your working posture frequently. The latest cognitive research has demonstrated the benefits of regularly varying your working posture. According to the research results, even small movements, such as standing up occasionally, can help improve your memory, attentiveness, learning and overall cognitive performance.

5. Remember to adjust your chair

A chair that is designed for ergonomic working postures forms a vital part of any well-functioning, ergonomic and user-friendly workstation. Proper sitting techniques will allow you to work efficiently, reduce the risk that you will neglect to vary your posture, and permit you to operate in a way that is best for you and your work. However, an ergonomic chair is not truly ergonomic until it has been adjusted to the needs of the person using it – so remember to adjust the chair and not the employee!



Free e-book: "Increasing productivity with proper ergonomics"



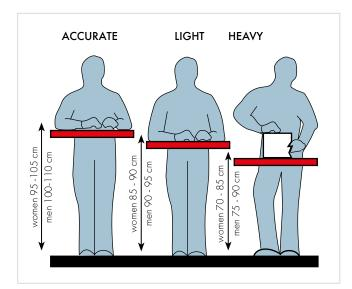
This informational e-book will help you learn how ergonomic environments can have a direct influence on employee well-being, the reduction of time and waste, and ultimately, greater productivity.

treston.com/catalogues-and-brochures





Seated or standing work?



The choice of a seated or standing working position is dependent upon the task to be executed. The height of the work surface is determined by such factors as size and weight of the part, precision requirement, assembly process, repetitiveness etc.

Height adjustability is especially useful when the size of the products being handled varies or when several people use the same workstation.

Semi-sitting

Standing	work
----------	------

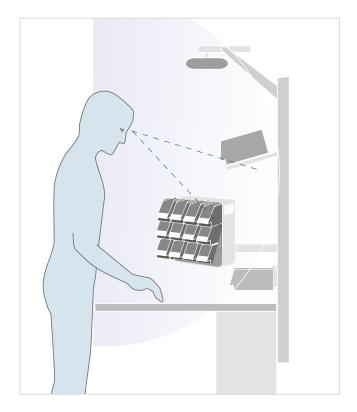
			between sitting and
Task	Primary choice	Secondary choice	standing; reduces the strain of the back due to sitting and the strain of
Lifting the weight over 5 kgs	Standing	Semi-sitting	the lower limbs due to standing.
Working below the elbow level	Standing	Semi-sitting	sidinding.
Need to reach widely in horizontal level	Standing	Semi-sitting	
Light assembly work	Sitting	Semi-sitting	
Precision work	Sitting	Semi-sitting	
Visual monitoring or supervising	Sitting	Semi-sitting	
Need to move between workstations	Semi-sitting	Standing	

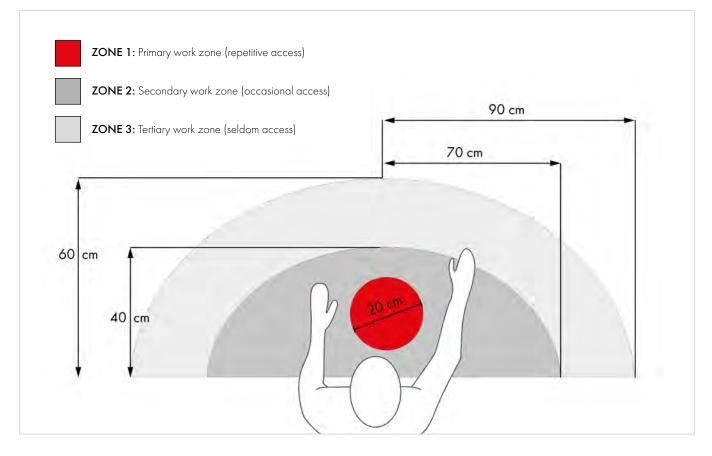


Reaching distances and heights

To improve working postures in assembly work, the mostoften used parts should be placed into the optimal horizontal working area within the operator's sight. Avoid overly large or deep workbenches, which can cause improper reach and reduced productivity. Assembly work is most ergonomic when parts are within easy view and reach.

The vertical work area and reach zone can be fine-tuned with accessories. Our height adjustable arms optimize work movements and keep parts or tools within easy access. Operators can work with wrists and arms in optimal posture with shoulders relaxed. Tilted bin rails and shelves keep the wrist in a neutral position when picking parts. The tilt angle also provides easy identification of the parts with the proper viewing angle.





Ergonomic workzones

Work smarter, not harder

ESD protection guarantees a safe working environment



Particularly in the electronics industry, work is often carried out in an ESD protected area (EPA) that is protected from static discharge. To create and maintain an EPA one needs to pay special attention to furniture and personnel, which need to be grounded. Protection can involve earthing equipment and painting the frame of the workstation with semi-conductive paint.

We have extensive experience in developing, manufacturing and supplying ESD furnishings. All our workstations and related products are available with an electrically semi-conductive coat of paint and we supply furnishings, seats and earthing components for ESD-protected workstations. We also build complete production systems equipped with ESD-protection. Our ESD-protected products meet the requirements specified in the IEC 61340-5-1 standard.

STATIC ELECTRICITY

The abbreviation ESD stands for Electrostatic Discharge, a process that occurs between two objects of differing electric potential. Normally, electric charges are discharged slowly from objects' surfaces. If the difference in electric potential becomes too great, the electrical current accelerates resulting in a sudden current surge.

An ESD protected area is called an EPA. In an EPA, ESD protection must be observed in all materials, employees' clothing and air humidity. Employees in an EPA must also be earthed with protective resistance (1 Mohm) to an ESD earth.



Investing in an EPA is important

There are two types of ESD damage in industrial and technical environments. Firstly, a fatal defect that is usually easily detected during assembly or handling, or at least through careful testing. Such products are usually not delivered to customers. Secondly, another type of ESD damage is latent damage. This is difficult to detect with bear eyes and the product may pass all tests and function normally for some time. However, latent damage affects the performance and durability of the product and and often results in poor product quality.

Static charge management of working area:

- ESD-protected workstations. Attention paid to ESD safe storing, moving and packing.
- Personnel protected with shoes, wrist straps and other needed accessories
- Staff training, work instructions and quality control
- Cleanliness of ESD-protected equipment. Dust and dirt insulate.
- Commitment to continuous improvement in static electricity management




READ MORE ABOUT Treston ESD products from our separate brochure.



treston.com/catalogues-and-brochures

Example of an ESD-protected area (EPA)



- 1. Common point ground
- 2. ESD floor
- 3. Semi-conductive table
- 4. Wrist strap + earth bounding point
- 5. Chair with ESD castors
- 6. Semi-conductive ESD shelf
- 7. Trolley with ESD castors
- 8. ESD garments (e.g. jacket and shoes)
- 9. EPA sign

Work smarter, not harder

LEAN thinking perfects production processes



Developed in the Japanese automotive industry, Lean is an operating philosophy that helps to make production smooth and efficient. Lean-based production processes and workstations are functional and task-oriented. Every item in the workstation has its own designated place, and there are no unnecessary items.

When developing operations, instead of focusing on a single task or workstation, it is better to consider the big picture and identify areas where work, time or materials are wasted. In practice, Lean involves the entire process, including the overall order-supply chain. The Lean system is everything that adds value for the customer and helps put things in the right order. The goal is to eliminate anything that does not add value. When organising workstations according to the Lean system, the first job is to identify

- what is the product that is being made,
- what are the customer needs, and
- what is the pace at which the product needs to be manufactured.



Free e-book: "LEAN thinking perfects production processes"

This e-book will help you understand LEAN philosophy and how Treston, as a manufacturer of technical facilities and ergonomic furniture, can help you with the LEAN thinking to perfect your production processes.

treston.com/catalogues-and-brochures



Treston's ergonomic solutions for Lean and 5S environments

Full-time employees spend around 40 hours a week at their workstations, adding up to around 1700 hours a year. Employees typically spend more of their waking hours at their workstations than at any other single place. Workstations are therefore important places. They should be designed not only extremely functional from a point of view of increasing efficiency but also to be ergonomic, pleasant and comfortable to work. Designing workstations according to the principles of ergonomics and LEAN bring the best benefits to employees, employers and customers.

Ergonomic and hyper-adaptable modular Treston products are ideally suited for use in Lean and 5S production processes. The open design of Treston workstations enables fast visual inspections while providing easy access to tools and components. Accessories can also be easily added, removed and interchanged, enhancing responsiveness and supporting continuity in operations. Tool holders, document shelves and bins help to keep the workstation tidy and well organized. From an ergonomics point of view, they can be positioned in just the right place for the employee to make performing the work as ergonomic and pleasant as possible.

Ergonomic, Lean-compatible workstations give employees an opportunity each day to perform to the best of their abilities. Treston products are ideally suited for use in Lean and 5S production processes:

- 1 Adjustable workbenches and task chairs
- 2 Modular storage solutions
- 3 Ergonomic trolleys
- 4 Adjustable task lighting



Workspaces for happier workfaces

Customised workstation solutions



Sometimes even highly modular industrial furniture and a large selection of accessories cannot meet all the needs of a diverse and ever-evolving working environment.

We can answer customers' specific needs by offering modified versions of our workstations and storage solutions, or by designing a completely tailor-made industrial furniture solution made to the customer's specifications.

Support and advise

Our skilful and helpful sales engineers are here to help you reach the optimal workspace solution, which is ergonomic and productive, and working for your long-term success. From the initiation of a project to order processing and all the way to implementation on site, we are here for you.

Safety and ergonomics guaranteed

Treston ensures you get a safety approved and ergonomic solution. Treston's tailored solutions are based on proven concepts, and our expertise in ergonomics and ESD, as well as experienced engineering and manufacturing teams, ensure you get a risk-free solution.

Experience from various industries and applications

We have decades of know-how in designing complete workstation solutions for a wide range of industries and applications, from electronics industry's high-tech assembly applications to the specific needs of heavy industry.

Fast turn-around times

Over the years, we have established dedicated teams and streamlined our processes. Sales, the design team, and production all work smoothly together to deliver a fast turnaround time and the best customer experience. Our extensive product portfolio helps to get to a tailored solution affordably, and in-stock items ensure the project gets moving fast.

Treston offers both variations and complete custom-made solutions

A bench with tailor-made integrated FiFo system

• Treston bench with a special custom-made integrated FiFo system. Based on the versatile Concept bench model.

A trolley with custom-made tool storage

• A special trolley with custom-made tool storage. The tailor-made trolley helps to get the tools close-by the working station.

A custom-made cabinet with sliding perforated panels

• A customised industrial cabinet with sliding perforated panels to give extra storage space.







Typical modifications

- 1 Cut-outs and designs for desktop
- 2 Different size
- 3 Different colour
- 4 Desktop with a specific ball-roller solution
- 5 Specific accessories
- 6 Integration with a conveyor line

Think further, act greener

Our sustainability approach



At Treston, we are dedicated to creating a more sustainable world through high-quality, innovative and ergonomic workspace solutions tailored for industrial environments. Our sustainability strategy relies on three key pillars:

1. Sustainable products and services

Includes, for example: Ongoing product development, durability and modularity, 10-year warranty, CO2 footprint calculation*, recyclability.

2. Employee wellbeing

Includes, for example: Ergonomic working environments for our employees and customers, health and wellbeing, career development, employee satisfaction.

3. Responsible production and practices

Includes, for example: Quality & environmental management (ISO 9001:2015 and ISO 14001:2015), EcoVadis commitment, preparing for sustainability reporting: CSRD directive and ESRS reporting, manufacturing transparency, energy efficiency, water and waste management, ethical standards.

* In the year 2022 we started to build our internal expertise on CO2 calculations. These insights help us identify and improve the most impactful aspects of our environmental footprint. In the year 2024 we reached the capability to calculate the CO2 footprint for our products. We target to offer the CO2 results for our customers and stakeholders in the year 2025.



Our standards comply with the highest certification requirements

<image/>	<image/>	<image/> <section-header><image/><section-header><section-header><section-header><section-header><section-header><section-header><section-header><section-header><section-header><section-header><section-header><section-header><text></text></section-header></section-header></section-header></section-header></section-header></section-header></section-header></section-header></section-header></section-header></section-header></section-header></section-header>	<image/> <image/> <section-header><text><text><text><text><text><text><text><text><text><text><text><text><text><text><text><text><text></text></text></text></text></text></text></text></text></text></text></text></text></text></text></text></text></text></section-header>
Quality certification	Environmental Management System certification ISO 14001 : 2015	Packaging treatment following to EU directives.	ESD-approval certification Our ESD products fulfill the basic requirements of IEC 61340-5-1.
<section-header></section-header>	<page-header><page-header><text><section-header><section-header><section-header><section-header><section-header><section-header><section-header><section-header><section-header><text><text><section-header><text></text></section-header></text></text></section-header></section-header></section-header></section-header></section-header></section-header></section-header></section-header></section-header></text></page-header></page-header>	<page-header><page-header><text><text><section-header><section-header><section-header><section-header><section-header><section-header><section-header><section-header><section-header><text><text><section-header><section-header><section-header><text></text></section-header></section-header></section-header></text></text></section-header></section-header></section-header></section-header></section-header></section-header></section-header></section-header></section-header></text></text></page-header></page-header>	<page-header><page-header><text><section-header><section-header><section-header><text><section-header><section-header><section-header><text></text></section-header></section-header></section-header></text></section-header></section-header></section-header></text></page-header></page-header>
GS certification for lighting	Cleanroom Suitability of Treston Concept and WB Motorized Workstations ISO 14644-1, class 7	Cleanroom Suitability of Chair Treston Ergo C20PU-ESD ISO 14644-1, class 7	ESD certification Treston WB and Concept workstations fulfill the basic requirements of IEC 61340-5-1.

To obtain a copy of our certificates, please contact info@treston.com.



For plastic bins guarantee is 5 years. The warranty period for worksurtaces, electric components, saddle chairs, lights, and normal wear and tear items such as castors, slides and roll profiles is 2 years. For trading products and components as well as custom-made articles we guarantee 2-year warranty unless otherwise agreed.

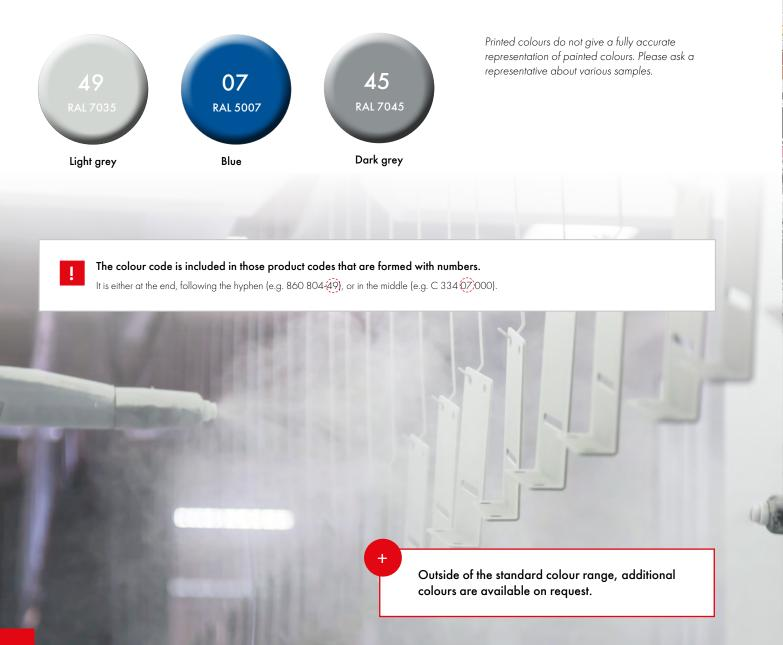
Decorating with colour

Frames of workbenches, cabinets, shelving, drawer units and trolleys are all light grey RAL7035. Outside of the standard colour range, additional colours are available on request. Please contact contact a representative or email us at: sales@ treston.com.

	Colour code	RAL code	Doors	Drawers	Perforated panels and back panels
Light grey	49* & 41**	RAL 7035 (ESD)	STD	A/STD	A/STD
Blue	07	RAL 5007	STD	A/STD	STD
Dark grey	45	RAL 7045	А	А	A
STD = Standard fac	ctory colour, normal war	ehouse delivery, listed pric	ce.		
A = Factory colour,	, delivery 15 days from t	ne factory, listed price.			

* The products ordered with the colour code 49 (RAL 7035) are entirely ESD protected. Please note the ESD protection feature of these colours will result in a slightly darker shade of colour than the given RAL code.

**The frames of the products ordered with the colour code 41 (RAL 7035) are powder coated with a light grey ESD colour, but there are non-ESD parts in these products, such as rails, rubber mats or castors.



1. Workbenches

Ver M

11111

11

ERVICE ERVE

A

10 m

Concept workbench, page 24

- Multiple bench variations with advanced ergonomic features
- Perfectly suitable for assembly, quality control or packing environments
- Highly adaptable to various applications and to the needs of the user
- Superior range of accessories, easily reconfigured
- Excellent stability, suitable for heavy loads up to 500 kg









WB workbench, page 30

- Aesthetic, ergonomic and easily adaptable to a large variety of tasks and environments
- Designed for the needs of R&D, electronics assembly and testing
- Extensive range of accessories to meet any need. Various layout possibilities from back-toback to corner solutions
- Maximum load capacity 300 kg

Treston QuatreX workbench, page 34

- Electrical workbench specifically designed to offer supreme stability, flexibility, and precision
- Meets the needs of various industries and segments, including luxury goods manufacturing, electronics manufacturing, fine mechanics, logistics, and maintenance
- Flexibility and versatility choose perforated or aluminium uprights
- Maximum load capacity 300 kg

TED electric desk, page 38

- TED Electric Desk comes with quick, silent and wide height adjustment
- This ergonomic sit-stand desk perfectly suits lightduty assembly work, packing applications, R&D and industrial offices
- The desk can be customized with accessories which further enhance ergonomics, free desk space and provide order
- Maximum load capacity 200 kg











Quick Edge workstation, page 42

- The quickest height adjustment on the market no electricity needed
- Can be customised for various operating environments
- Multiple accessories available: swivel arms for tool holders and screens, LED lights, shelves with dividers for cartons
- Maximum load capacity 100 kg

TP workbench, page 44

- Standard and cost-effective workbench
- Suitable for a wide range of tasks and environments
- Superior range of accessories, easily reconfigured
- Maximum load capacity up to 300 kg

TPH workbench, page 50

- Standard and cost-effective workbench with one shelf
- Suitable for a wide range of tasks and environments
- Essential range of accessories for basic needs
- Maximum load capacity up to 300 kg

TPB packing bench, page 54

- Safe, economic and ergonomic all-in-one packing bench
- Adapts and grows according to needs
- 50+ accessories and add-on products available
- Maximum load capacity up to 300 kg

Industrial workbenches, page 56

- The industrial workbenches are a sturdy models that can withstand the heavy wear and tear of heavy industry
- Choose Heavy workbench or Heavy Duty workbench and build the combination that best meet your needs
- Maximum load capacity for Heavy workbench up to 550 kg, for Heavy Duty workbench up to 1000 kg



Concept workbenches



The ergonomic Concept workbench can be flexibly adapted to meet the needs of industrial working environments. Multiple sizes and combinations are available in this product family.

Modular design provides total integration with the existing system and the potential to flexibly adapt to changes in the environment. The Concept workbench has the widest range of accessories on the market, and is suitable virtually to any environment, application and industry, from electronics and luxury item manufacturing to medical equipment suppliers (cleanroom suitability ISO class 7).

Concept workbenches are available in allen key, hand crank and electric adjustable versions.



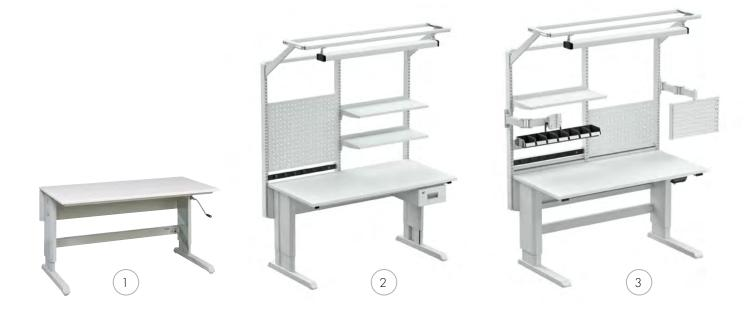
- Multiple bench variations with advanced ergonomic features for quality control, packing and assembly environments
- Highly adaptable to various applications and the needs of the user
- Superior range of accessories for easy reconfiguration
- Excellent stability, suitable for heavy loads up to 500 kg

ACCESSORIES ON PAGE 61

Superior range of accessories available for ergonomic Concept workstation.



Concept workbench examples



1. Concept hand crank adjustable workbench

Qty	Name	Size mm	Code
1	Hand crank adjustable bench frame	1500 x 750	101 49 032
1	High pressure laminate bench top	1500 x 750	TT15075-HPL

2. Concept allen key adjustable workstation

Qty	Name	Size mm	Code
1	Allen key adjustable bench frame	1500 x 750	100 49 032P
1	High pressure laminate bench top	1500 x 750	TT15075-HPL
1	Upright tube module, 1359 mm	2 x M750	UTM2X750M-49
1	Light/balancer rail	2 x M750	918 49 006P
2	Steel shelf	M750 x 300	836 028-49
1	Perforated panel	M750 x 612	861 512-49
1	Drawer unit 30/15	300 x 454 x 150	859 330-49
1	Power rail	M750	TPR7-001
1	Treston NaturLite LED	1200	TNL1200

3. Concept electric adjustable ESD workstation

Qty	Name	Size mm	Code ESD
1	Electric adjustable bench frame	1500 x 750	103 49 032P
1	ESD bench top	1500 x 750	TT15075-ESD
2	Cable duct	M750	860 044-49
1	Upright tube module, 1359 mm	2 × M750	UTM2X750M-49
1	Light/balancer rail	2 × M750	918 49 006P
1	Steel shelf	M750 x 300	836 028-49
1	Perforated panel	M750 x 389	861 511-49
1	Rotating tool panel frame with a double arm	513 x 320	880 865-49P
1	Perforated panel for rotating tool frame	M500	860 951-49
1	Bin rail	M750	859 151-49
7	Stacking bin ESD	105 x 165 x 75	1015-4ESD
1	LCD screen holder with a double arm		930 49 002P
1	Power rail	M750	TPR7-001
1	Treston NaturLite LED	1200	TNL1200




Castor set Ø100 ESD Code 860 429 -00 **Castor set Ø100** Code 834 734 -00 Load capacity with castors 300 kg. Always adjust the bench with castors to the lowest position when the bench is moved.

Designing Concept workstation

- Select the bench frame and the height adjustment method: allen key, hand crank or electric.
- Select a bench top to suit the frame: HPL laminate, LPL laminate or ESD bench top.

700-1100 mm / electric 675-1025 mm / hand crank 670-1100 mm / manual



Concept workbench frame

Workbench frame size W x D mm	Bench frame, allen key adjustable Code	Bench frame max load kg	Bench frame, hand crank adjustable Code	Bench frame max load kg	Bench frame, electric adjustable Code	Bench frame max load kg
1000 x 600	100 49 015P	500	101 49 015	200	103 49 015P	400
1000 x 750	100 49 030P	500	101 49 030	200	103 49 030P	400
1000 x 900	100 49 062P	500	101 49 062	200	103 49 062P	400
1200 x 600	100 49 016P	500	101 49 016	200	103 49 016P	400
1200 x 750	100 49 031P	500	101 49 031	200	103 49 031P	400
1200 × 900	100 49 063P	500	101 49 063	200	103 49 063P	400
1500 x 600	100 49 017P	500	101 49 017	200	103 49 017P	400
1500 x 750	100 49 032P	500	101 49 032	200	103 49 032P	400
1500 × 900	100 49 064P	500	101 49 064	200	103 49 064P	400
1800 x 600	100 49 018P	500	101 49 018	200	103 49 018P	400
1800 x 750	100 49 033P	500	101 49 033	200	103 49 033P	400
1800 × 900	100 49 065P	500	101 49 065	200	103 49 065P	400
2000 x 600	100 49 019P	500			103 49 019P	400
2000 x 750	100 49 034P	500			103 49 034P	400
2000 × 900	100 49 066P	500			103 49 066P	400
Bench height	670 - 1100 mm		675 - 1025 mm		700 - 1100 mm	
steplessly adjustable					Height adjustment spe	ed 13 mm / second

Concept bench tops

Size W x D mm	Code HPL	Code LPL	Code ESD
1000 x 600	TT10060-HPL	TT10060-LPL	TT10060-ESD
1000 x 750	TT10075-HPL	TT10075-LPL	TT10075-ESD
1000 x 900	TT 1 0090-HPL	TT10090-LPL	TT10090-ESD
1030 x 750	TT10375-HPL	TT10375-LPL	TT10375-ESD
1030 x 900	TT10390-HPL	TT10390-LPL	TT10390-ESD
1200 x 600	TT 1 2060-HPL	TT 1 2060-LPL	TT12060-ESD
1200 x 750	TT12075-HPL	TT12075-LPL	TT12075-ESD
1200 x 900	TT 1 2090-HPL	TT 1 2090-LPL	TT 1 2090-ESD
1230 x 750	TT12375-HPL	TT12375-LPL	TT12375-ESD
1230 x 900	TT12390-HPL	TT 1 2390-LPL	TT12390-ESD
1500 x 600	TT 1 5060-HPL	TT 1 5060-LPL	TT15060-ESD
1500 x 750	TT15075-HPL	TT15075-LPL	TT15075-ESD
1500 x 900	TT 1 5090-HPL	TT 1 5090-LPL	TT15090-ESD
1530 x 750	TT15375-HPL	TT15375-LPL	TT15375-ESD
1530 x 900	TT15390-HPL	TT15390-LPL	TT15390-ESD
1806 x 600	TT 1 8060-HPL	TT 1 8060-LPL	TT18060-ESD
1806 x 750	TT18075-HPL	TT18075-LPL	TT18075-ESD
1806 x 900	TT 1 8090-HPL	TT 1 8090-LPL	TT18090-ESD
1836 x 750	TT18375-HPL	TT18375-LPL	TT18375-ESD
1836 x 900	TT18390-HPL	TT18390-LPL	TT18390-ESD
2000 x 600	TT20060-HPL	TT20060-LPL	TT20060-ESD
2000 x 750	TT20075-HPL	TT20075-LPL	TT20075-ESD
2000 x 900	TT20090-HPL	TT20090-LPL	TT20090-ESD
2030 x 750	TT20375-HPL	TT20375-LPL	TT20375-ESD
2030 x 900	TT20375-HPL	TT20375-LPL	TT20390-ESD







Laminate bench top -HPL

- Light grey high pressure laminate
- Plastic edging
- Thickness 25 mm


Laminate bench top -LPL

- Light grey low presssure laminate
- Plastic edging
- Thickness 25 mm

ESD bench top

- Light grey laminate surface
- Grey edging
- Thickness 25 mm
- Semi-conductive (ESD)

Concept extension benches



Concept extension bench frame (right)

Name	Size W x D mm	Max load kg	Code
Extension bench frame	1500 x 600	250	112 49 001P
Extension bench frame	1500 x 750	250	112 49 002P
Extension bench frame	1800 x 750	250	112 49 003P
Extension bench frame	1500 x 900	250	112 49 007P
Extension bench frame	1800 x 900	250	112 49 008P

Concept extension bench frame (left)

concept extension be		•7	
Name	Size W x D mm	Max load kg	Code
Extension bench frame	1500 x 600	250	112 49 004P
Extension bench frame	1500 x 750	250	112 49 005P
Extension bench frame	1800 x 750	250	112 49 006P
Extension bench frame	1500 x 900	250	112 49 009P
Extension bench frame	1800 x 900	250	112 49 010P

Workbench frame, Extension bench frame

3. Corner bench frame

Concept corner bench frame (right)

	(
Name	Size W x D mm	Max load kg	Code
Corner bench frame for allen key adjustable bench 600 mm deep	1000 x 600	250	111 49 001P
Corner bench frame for allen key adjustable bench 750 mm deep	1200 x 600	250	111 49 002P

Concept corner bench frame (left)

concept corner bench traine			
Name	Size W x D mm	Max load kg	Code
Corner bench frame for allen key adjustable bench 600 mm deep	1000 x 600	250	111 49 003P
Corner bench frame for allen key adjustable bench 750 mm deep	1200 x 600	250	111 49 004P

Transport skate

With a transport skate, one person can easily move benches. For long-distance moving, you will need two transport skates.

Name	Max load kg	Code	Code ESD
Transport skate	180	854 061-41	854 061-49
Compatible with to	ables with a max dep	th of 750 mm.	



Battery set for Concept motor adjustable frames, Treston QuatreX and TED electric desks

The smaller sized Concept, Treston QuatreX and TED workbenches equipped with castors, electric height adjustment, and battery set are an excellent option for workspaces where you need a compact size, easily height adjustable, and mobile work surface. You get all the ergonomic benefits of easy, electric height adjustment, and freedom of mobility with the battery set – no need to worry if the power cables are long enough for moving the work surface around the workspace.

 Name
 Code

 Battery set
 BSC001

 Suitable for Concept motor adjustable frames, Treston QuatreX and TED electric desks. Battery set sold only to EU countries.





Concept upright tubes

Accessories are attached to the Concept bench with the aid of upright tubes or a complete, upright tube module. The module includes upright tubes, horizontal profile, and fixing plugs. The tubes or the module are attached to the rear case of the bench with the fixing plates that are delivered with the bench.


Upright tubes

Name	Size W x D mm	Length (I) mm	Code
Upright tube	30 x 60	500	860 991-49
Upright tube	30 x 60	800	860 142-49
Upright tube	30 x 60	996	860 367-49
Upright tube	30 x 60	1359	860 024-49
Upright tube	30 x 60	1582	860 025-49
Horizontal profile	M500		HPM500-49
Horizontal profile	M750		HPM750-49
Horizontal profile	M900		HPM900-49
Horizontal profile	M1000		HPM1000-49
Horizontal profile	M1200		HPM1200-49
Horizontal profile	M1350		HPM1350-49
Horizontal profile	M1500		HPM1500-49
Horizontal profile	M1800		HPM1800-49
Horizontal profile	M2000		HPM2000-49
Fixing plug set (2 pcs)			FPSET



Upright tube modules and compatibility

		ole for Conce 1200	ot ben		-	Code S =996 mm h =683 mm*	Code M =1359 mm h=1046 mm*	Code L =1582 mm h=1269 mm*
1 x M750	С	С	С	С	С	UTM1X750S-49	UTM1X750M-49	UTM1X750L-49
1 × M900	С	С	С	С	С	UTM1X900S-49	UTM1X900M-49	UTM1X900L-49
1 × M1200		С				-	UTM1X1200M-49	-
1 × M1500			С	С	С	-	UTM1X1500M-49	-
1 × M1800				С	С	-	UTM1X1800M-49	-
2 × M500	С	С				UTM2X500S-49	UTM2X500M-49	UTM2X500L-49
2 × M750			С	С	С	UTM2X750S-49	UTM2X750M-49	UTM2X750L-49
2 × M900				С	С	UTM2X900S-49	UTM2X900M-49	UTM2X900L-49
3 × M500			С	С		UTM3X500S-49	UTM3X500M-49	UTM3X500L-49
4 x M500					С	UTM4X500S-49	UTM4X500M-49	UTM4X500L-49
*h = module	's heig	ht mea	asured	from	Conce	pt bench's top surfa	ce.	



The modular (M) size refers to the distance between two upright tubes from the middle of the tube. The modular size is used to find the appropriate accessories.

The upright tubes can also be used separately without the horizontal profiles. In this case, please order the end cap 900370-00 for the upright tubes (1 pcs per upright tube).

Load capacity 100 kg / module spacing.

Upright tube modules include 5 pcs of cable clips for easy cable management.

Aluminium bracket

Name	Code
Aluminium bracket	846 554-00
A separate aluminium bracket (846 55 tube to any bench.	4-00) can be used to attach a single

CC cable clip set CC5

Name	Suitable for	Code	
Cable clip set (5 pcs)	Upright tubes	CC5	
For easy cable manage	ement, suitable for up	to five cables.	



Aluminium bracket



CC cable clip set

Concept also accommodates the most demanding packaging needs!

Whatever the packaging need, you can build it from Concept and its modular elements.

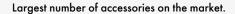
Modules fit together seamlessly, giving you an opportunity to create a complete packaging solution, perfectly matching your needs. Building packaging combinations from varying, yet standard modules makes it possible to create an ergonomicly well-functioning packaging solution which is also robust and economic. No need for costly extra modifications or compromises!



treston.com/catalogues-and-brochures

READ MORE ABOUT Treston packing benches from our separate brochure.







WB workbenches



The WB workbench has been designed for use in demanding assembly environments. Besides offering modularity and great ergonomics, the bench is aesthetically pleasing.

Electric motor, manual hand crank or allen key height adjustment cater for standing or seated users, while the generous worktop depth and broad accessory range ensure that everything is within easy reach. Another feature of this design is the flush bench footprint; benches can be placed side-by-side, back-to-back, or right up against walls with no unnecessary gaps. You can design your workstation to fit your needs perfectly.

Worktop height can be adjusted between 700-1100 mm. The adjustment system in both cases utilises interlocking aluminium profiles, providing a strong, rigid frame. Steel frame parts are epoxy powder coated light grey paint. Worktops are of 25 mm laminated particle board, adjustable feet are provided for fine levelling.



- Designed for the needs of R&D, electronics assembly and testing
- Ergonomic and easily adaptable to a large variety of tasks and environments
- Extensive range of accessories to meet any need
- Various layout possibilities from back-toback to corner solutions

ACCESSORIES ON PAGE 78

Extensive range of accessories available for ergonomic WB workstation.



WB workbench examples



1. WB mobile industrial office workstation

Qty	Name	Code
1	WB electric adjustable bench 1100	WB811 EL
1	Castor set	LCS100
1	Upright profile	AL2X110W
1	LCD bracket	MH
1	Bin profile	BP100
1	Auxiliary steel shelf A5	ASSA5
2	Treston NaturLite Led Wing 500	TNL500W
1	Light steel cabinet	LMC01
1	Cover	LMCK2
1	Bottle holder	СН

2. WB packing workstation

Qty	Name	Code
1	WB electric adjustable bench 1500	WB815 EL
1	WB side worktop	WB804ST
1	Upright profile	AL2X150W
1	Support bracket	HSB150
1	Treston NaturLite Led 1200	TNL1200
1	Shelf ALH	ALH150
1	Divider hoops	PDH
1	Recycling material bin	PRMB
1	Power rail 331, 3 sockets + 2 x USB	TPR3-OO1
1	Lower shelf AT	AT150 WB
1	Light steel cabinet	LMC01
1	Cover	LMCK2

3. WB assembly workstation

Qty	Name	Code
1	WB electric adjustable bench 1800	WB818 EL
1	WB side worktop	WB804 ST
1	Upright profile	AL2X180W
1	Accessory frame AKK	AKK180
1	Support bracket	HSB180
1	Treston NaturLite Led 1200	TNL1200
1	Shelf ALH	ALH180
1	Power rail 683, 5 sockets + switch + 2 x USB	TPR7-001
1	Adjustable shelf ASH	ASH70
1	Light steel cabinet	LMC02
1	Cover	LMCK2
1	LCD swivel arm	MA
1	Swivel arm with tray	AKV400
2	Bin profile	BP100
1	Auxiliary steel shelf A4	ASSA4

4. WB ESD workstation

Qty	Name	Code ESD
1	WB electric adjustable bench 1800	WB818 EL ESD
1	Earthing box ESD	J6603
1	Upright profile	AL2X180W
1	Support bracket	HSB180
1	Treston NaturLite Led 1200	TNL1200
1	Shelf ALH ESD	ALH180 ESD
1	Accessory frame AKK ESD	AKK180
1	Perforated panel ESD	ARL70
2	Bin profile ESD	BP100 ESD
2	Auxiliary steel shelf A5	ASSA5
1	Swivel arm with tray ESD	AKV400 ESD
1	LCD swivel arm	MA
1	Light steel cabinet ESD	LMC02 ESD
1	Cover	LMCK2
1	Magnifying lamp Wave LED ESD	TWL ESD

Designing WB workbench

- Select the height adjustment method: allen key, electric or crank.
- Select a bench top to suit the frame: laminate or ESD bench top.

WB allen key adjustable bench

Bench size $W \times D mm$	Max load kg	Code	Code ESD
1073 x 800	300	WB811	WB811 ESD
1500 x 800	300	WB815	WB815 ESD
1800 x 800	300	WB818	WB818 ESD

We recommend using cable tidy WBCT with WB allen key adjustable benches.

WB electric	adjustable	bench
-------------	------------	-------

Bench size $W \times D mm$	Max load kg	Code	Code ESD		
1073 x 800	300	WB811 EL	WB811 EL ESD		
1500 x 800	300	WB815 EL	WB 815 EL ESD		
1800 x 800	300	WB818 EL	WB818 EL ESD		
Height adjustment speed 20 mm/ second.					
Cable tidy as standard.					

WB crank adjustable bench						
	Bench size $W \times D mm$	Max load kg	Code	Code ESD		
	1073 x 800	200	WB811 C	WB811 C ESD		
	1500 x 800	200	WB815 C	WB815 C ESD		
	1800 x 800	200	WB818 C	WB818 C ESD		
	<u></u>					

Cable tidy as standard.



Laminate bench top

- Light grey low presssure laminate
- Plastic edging
- Thickness 25 mm



ESD bench top

- Light grey laminate surface
- Grey edging
- Thickness 25 mm
- Semi-conductive (ESD)



Load capacity with castors is the same as the bench loading capacity with adjustable screws. We recommend using the cable tidy WBCT with WB Allen-key adjustable benches. Always adjust the bench with castors to the lowest position when the bench is moved.

WB extension benches



1. WB side worktop

This side worktop can be installed on either the right or left hand side of a WB bench to increase the surface area. Installation can be either at the same height, or lower than the main worktop with the brackets provided. Load capacity is 40 kg, and it is suitable for all WB models in the range.

2. WB corner worktop

A corner worktop can be used with two WB benches to create a 90° angle setup. This unit consists of a worktop and all necessary components. It requires no additional leg frames, simply mounting to the standard benches with the brackets provided. Load capacity for this worktop is 80 kg. Doesn't suit crank adjustable bench. Suitable for WB EL to order.

Size W x D mm	Max load kg	Code	Code ESD	Size W x D mm	Ν	1ax load kg	Code	Code ESD)
400 x 800	40	WB804 ST	WB804 ST ESD	1154 x 1154	8	0	WB1212 CT	WB1212	CT ESD
						1073	11.	54	
					800	WB811	WB12	212 CT	1154
1	3	T	2	-	T	r		/B811	1073
				-				800	

Treston QuatreX workbenches



Treston QuatreX electrical workbench is specifically designed to offer supreme stability, flexibility, and precision. With modern and ergonomic design combined with the highspeed electrical height adjustment this workbench is the ultimate choice for professionals who demand excellence in their work environments.

Treston QuatreX introduces the capability to utilize both perforated and aluminium uprights, offering modular flexibility in workstation setup. Whether in luxury goods manufacturing, electronics, fine mechanics, logistics, maintenance, or R&D labs, Treston QuatreX adapts seamlessly to diverse industry needs.

Treston QuatreX seamlessly merges the stability of a traditional four-legged workbench with the added advantage of height adjustment, ensuring minimal vibration for tasks requiring precision. Equipped with four powerful motors, it boasts the fastest adjusting speed we've ever designed for electric workbenches, allowing users to transition from down to up in less than 14 seconds.



- Designed for professionals who demand excellence in their work environments.
- Extreme stability and less vibration.
- Flexibility and versatility choose perforated or aluminium uprights.
- Speed of adjustment from down to up in less than 14 seconds.

ACCESSORIES ON PAGE 61 AND 78

Superior range of accessories available for ergonomic Treston QuatreX workstation.



Treston QuatreX workbench examples



1. Treston QuatreX assembly workstation

Qty	Name	Size mm	Code
1	QuatreX electric bench frame	1525 x 750	QX15375-41
1	Laminate bench top	1530 x 750	TT15375-LPL
1	Upright profiles	1489 x 1200	AL2X150QX
1	Accessory frame		AKK150
1	Support bracket	1500	HSB150
1	Treston NaturLite Led Plus	1200	TLN 1 200P
1	Side plate	depth 750	SPQX750-49
1	Shelf	1500 x 310	ALH150
2	Bin profile	685	BP70
4	Stacking bin	149 x 192 x 105	1520-1
3	Stacking bin	186 x 300 x 156	1930-1
1	Adjustable shelf	660 x 400	ASH70
1	Auxiliary steel shelf	217 x 330	ASSA4
1	Auxiliary steel shelf	159 x 210	ASSA5
1	Rotating tool panel frame	513 × 320	880 865-49P
1	Perforated panel	470 × 300	860 951-49
1	Equipment tray	500 x 250 x 125	928 49 002P
2	Arm adapter		890 525-49

3. Treston QuatreX maintenance workstation

Qty	Name Size mm		Code
,			
1	QuatreX electric bench frame	1525 x 750	QX15375-41
1	Laminate bench top	1530 x 750	TT15375-HPL
1	Upright tube module, 1359 mm	2 × M750	UTM2X750M-49
1	Light and balancer rail	2 × M750	91849006P
1	Treston NaturLite LED	1200	TNL1200
1	Perforated tool cabinet	720 x 255 x 900	852 629-49
1	Perforated back panel	718 x 1003	861 514-49
1	Drawer unit 45	450 x 520 x 260	604 49 00 1
1	Fastening set for drawer unit 45		855 058-49
1	Shelf for packing material	1167 x 600 x 32	SPM1200-49
1	Adjustable fastening set under wo	rktop	SPMAF-49
1	Steel shelf	740 x 300	836 028-49
1	Recycling material bin		PRMBQX
1	Equipment tray	500 x 250 x 125	928 49 002P
5	Stacking bin	149 x 250 x130	1525-6
1	Castor set	Ø100mm	LCS100

2. Treston QuatreX packing workstation

Qty	Name	Size mm	Code
1	QuatreX electric bench frame	1525 x 750	QX15375-41
1	Laminate bench top	1530 x 750	TT15375-LPL
1	Upright tube module, 1359 mm	2 × M500	UTM2X500M-49
1	Recycling material bin		PRMBQX
1	Shelf for packing material	1167 x 600 x 32	SPM1200-49
1	Adjustable fastening set under wor	ktop	SPMAF-49
1	Divider hoops set	400 x 280	PDH600-49
1	Side plate	depth 750	SPQX750-49
1	Printer platform slideable	315 x 530	859 060-49
1	LCD swivel arm		MA
1	Tablet bracket		MY
1	Perforated back panel	968 x 389	861 532-49
1	Tape roll storage rack for perforated panel	122 x 110 x 254	TRRP-49
2	Treston NaturLite Led Wing	500	TNL500W
1	Tiltable top shelf	967 x 300	TTSM10003-49
1	Bottle holder	Ø 100	859 063-49
1	Tool tray	1000 x 60	PTH100

4. Treston QuatreX ESD workstation

Qty	Name	Size mm	Code ESD
1	QuatreX electric bench frame	1525 x 750	QX15375-41
1	ESD bench top	1530 x 750	TT15375-ESD
1	ESD grounding set		QX-ESD
1	Upright profiles	1489 x 1200	AL2X150QX
1	Accessory frame		AKK150
1	Support bracket	1500	HSB150
1	Shelf ESD	1500 x 310	ALH150 ESD
1	Treston NaturLite Led Plus	1200	TNL1200P
2	Perforated panel	668 x 500	ARL70
1	Small-parts storage cabinet	310 x 180 x 290	291-4ESD
1	Bracket for fixing small plastic storage cabinet to perforated panel		890 535-51
1	LCD swivel arm		MA
1	Power rail	683	TPR7-001
1	Swivel arm with tray	460 x 210	AKV400 ESD

Designing Treston QuatreX workstation

- Select the bench frame and add ESD grounding set, if ٠ needed.
- Select a bench top to suit the frame: HPL laminate, LPL laminate or ESD bench top.
- Choose either perforated or aluminium uprights and ٠ equip with accessories.

1025, 1225, 1525, 1825, 2025 mm >50, 900 mm 710 - 1210 mm

Code

TT10375-LPL

TT10390-LPL

TT12375-LPL

TT12390-LPL

TT15375-LPL

TT15390-LPL

TT18375-LPL

TT18390-LPL

TT20375-LPL

TT20390-LPL

Laminate bench top -HPL • Light grey high pressure laminate

Laminate bench top -LPL Light grey low presssure laminate

• Plastic edging Thickness 25 mm

• Plastic edging

Grey edging

• Thickness 25 mm

LPL

Code

TT10375-ESD

TT10390-ESD

TT12375-ESD

TT12390-ESD

TT15375-ESD

TT15390-ESD

TT18375-ESD

TT18390-ESD

TT20375-ESD

TT20390-ESD

ESD

Treston QuatreX bench frame

Name	Size W x D mm	Max load kg	Code
Four-leg electric bench frame	1025 x 750	300	QX10375-41
Four-leg electric bench frame	1225 x 750	300	QX12375-41
Four-leg electric bench frame	1525 x 750	300	QX15375-41
Four-leg electric bench frame	1825 x 750	300	QX18375-41
Four-leg electric bench frame	2025 x 750	300	QX20375-41
Four-leg electric bench frame	1025 x 900	300	QX10390-41
Four-leg electric bench frame	1225 x 900	300	QX12390-41
Four-leg electric bench frame	1525 x 900	300	QX15390-41
Four-leg electric bench frame	1825 x 900	300	QX18390-41
Four-leg electric bench frame	2025 x 900	300	QX20390-41
ESD Grounding set for Treston G	QX-ESD		



Castor set Ø100 ESD Code LCS100 Castor set Ø100 Code LCS100 ESD

Load capacity with castors 300 kg. Always adjust the bench with castors to the lowest position when the bench is moved.

Side plates

Name	Size mm	Code
Side plates for Treston QuatreX	depth 750	SPQX750-49
Side plates for Treston QuatreX	depth 900	SPQX900-49

The optional side plates, available as an accessory, ensure a safe environment when two tables are used side by side. Includes two plates, right hand and left hand versions.

Battery set

Name	Code
Battery set	BSC001
Suitable for Concept motor adjustable frames. Trestor	n QuatreX and TED

electric desks. Battery set sold only to EU countries.



Treston QuatreX bench tops

Code

TT10375-HPL

TT10390-HPL

TT12375-HPL

TT12390-HPL

TT15375-HPL

TT15390-HPL

TT18375-HPL

TT18390-HPL

TT20375-HPL

TT20390-HPL

HPL

Size

 $W \times D mm$

1030 x 750

1030 x 900

1230 x 750

1230 x 900

1530 x 750

1530 x 900

1836 x 750

1836 x 900

2030 x 750

2030 x 900





• Thickness 25 mm Semi-conductive (ESD)

• Light grey laminate surface





Treston QuatreX uprights

QuatreX is the first Treston workbench to utilize both upright tubes, or upright tube modules, and aluminium upright profiles, offering more flexibility in workstation setup. The tubes or the module, and aluminium upright profiles are attached to the rear case of the bench.

Aluminium upright profiles for Treston QuatreX

Suitable for bench widths	Size W x H mm	Code
1025*, 1225	1060 x 1200	AL2X110QX
1525	1489 x 1200	AL2X150QX
1825, 2025	1789 x 1200	AL2X180QX

Upright profiles are needed to attach aluminium accessories to the Treston QuatreX bench. Includes 2 vertical and 1 horizontal profile. With 3 cable clips (CC8). Load capacity 150 kg/AL2X.

*without horizontal profile

Upright tubes

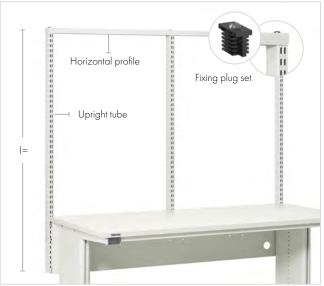
Name	Size W x D mm	Length (I) mm	Code
Upright tube	30 x 60	500	860 991-49
Upright tube	30 × 60	800	860 142-49
Upright tube	30 × 60	996	860 367-49
Upright tube	30 × 60	1359	860 024-49
Upright tube	30 x 60	1582	860 025-49
Horizontal profile	M500		HPM500-49
Horizontal profile	M750		HPM750-49
Horizontal profile	M900		HPM900-49
Horizontal profile	M1000		HPM1000-49
Horizontal profile	M1200		HPM1200-49
Horizontal profile	M1350		HPM1350-49
Horizontal profile	M1500		HPM1500-49
Horizontal profile	M1800		HPM1800-49
Horizontal profile	M2000		HPM2000-49
Fixing plug set (2 pcs)			FPSET

Upright tube modules and compatibility

			Code S =996 mm	Code M I =1359 mm	Code L I =1582 mm			
	1025	1225	1525	1825	2000			
1 × M1200		Q				-	UTM1X1200M-49	-
1 x M1500			Q			-	UTM1X1500M-49	-
1 × M1800				Q	Q	-	UTM1X1800M-49	-
2 × M500	Q					UTM2X500S-49	UTM2X500M-49	UTM2X500L-49
2 x M750			Q			UTM2X750S-49	UTM2X750M-49	UTM2X750L-49
2 × M900				Q	Q	UTM2X900S-49	UTM2X900M-49	UTM2X900L-49
3 × M500			Q			UTM3X500S-49	UTM3X500M-49	UTM3X500L-49
4 x M500					Q	UTM4X500S-49	UTM4X500M-49	UTM4X500L-49
Load capaci	ity 150	kg.						

The upright tube module includes upright tubes, horizontal profile, and fixing plugs. Includes 5 pcs of cable clips for easy cable management.







The modular (M) size refers to the distance between two upright tubes from the middle of the tube. The modular size is used to find the appropriate accessories.



Accessories from page 61 and 78

either steel or aluminum uprights.

Treston QuatreX workbench gives you the option to select

Electric Desk TED for industrial use



Treston Electric Desk TED adjusts to different heights quickly and silently, extending from as low as 630 mm all the way up to 1270 mm. Accommodating a wide range of heights serves especially well in light-duty assembly work and packing applications, where the handled items can vary from big to small. TED is also very well-suited for control rooms and control desk needs, accommodating multiple screens and providing good ergonomics for 24/7 operations. A desk with a quick and wide adjustment range helps keep employees working comfortably and ergonomically in all situations.

The desk serves also in R&D laboratories as well as industrial offices well, as it withstands loads of 200 kg, and the desk can be customized with a range of accessories. The aboveand below-desk accessories further enhance ergonomics, free desk space and provide order.



- Quick, silent and wide height adjustment 630-1270 mm (range 64 cm)
- This ergonomic sit-stand desk perfectly suits light-duty assembly work, packing applications, R&D and industrial offices.

ACCESSORIES ON PAGE 61

Comprehensive range of accessories available for ergonomic TED workstation



TED desk examples



1. TED industrial office desk

Qty	Name	Size mm	Code
1	Treston Electric Desk	1500 x 800	TED815-41
1	Upright Tube Pair with a flange	400	TTP400-49
2	Treston Display Bracket for light duty		TDB-49
1	Drawer unit ESD 30/22		859 340-49
1	Drawer unit 30 fastening set for TED		855 057-49
1	Bottle holder ESD for upright tube	Ø100	859 063-49

2. TED industrial office desk

Qty	Name	Size mm	Code
1	Treston Electric Desk	1100 x 800	TED811-41
1	Upright Tube Pair with a flange	790	TTP790-49
1	Perforated back panel	M900	861 516-49
1	LCD monitor holder for perforated pe	890715-49	
2	Treston NaturLite LED Wing 500		TNL500W
2	Auxiliary steel shelf for perforated panel	159 x 210	ASSA5PP
1	Bottle holder ESD for upright tube	Ø100	859 063-49
1	Laptop/printer shelf ESD	365 x 365	930 49 001P
1	Cable clip set for upright tubes		CC5
1	Power rail	836	TPR9-010

3. TED ESD workstation

Qty	Name	Size mm	Code ESD
1	Treston Electric Desk ESD	1500 x 800	TED815-49
1	Upright Tube Pair with a flange	790	TTP790-49
1	Light and balancer rail ESD		918 49 011P
1	Treston IntoLite LED	850	TIL850
1	Perforated back panel	M1350	861 521-49
1	Treston Display Bracket for light duty		TDB-49
1	Curved bin rail ESD with arm	770 x 54	929 49 002P
1	Steel shelf ESD M1350	1340 x 300	860 787-49
1	Aluminium bin rail M1350		BP1350C
2	Auxiliary steel shelf	159 x 210	ASSA5
1	Magnifying lamp Wave LED ESD		TWL ESD
1	Drawer unit ESD 30/15		859 330-49
1	Drawer unit 30 fastening set for TED		855 057-49
1	Power rail	836	TPR9-010

4. TED packing station

Qty	Name	Size mm	Code
1	Treston Electric Desk	1800 x 800	TED818-41
1	Upright Tube Pair with a flange	790	TTP790-49
1	Paper roll holder set for upright tube		859 041-49P
1	Pair of paper roll dividers		RD25
1	Cutter	1350	PPC135
1	Steel shelf ESD M1500	1490 x 300	890756-49
3	Divider pair	285 x 190	010 004-49
1	Light and balancer rail ESD		918 49 006P
1	Treston NaturLite LED	1180	TNL1200
1	Rotating tool frame ESD, double arm	513 x 320	880 865-49P
1	Perforated panel ESD	470 x 300	860 951-49
1	Recycling material bin		PRMB
1	Tool holder box		PPH TXL

TED Electric Desk Size W x D mm

900 x 800

1100 x 800

1500 x 800

1800 x 800

Designing TED desk

- TED desk consists of the frame and the bench top.
- Equip with accessories. To equip TED with above-desk accessories, select first the upright tube pair.

Max

200

200

200

200

load kg

Code

TED809-41

TED811-41

TED815-41

TED818-41

Code ESD

TED809-49

TED811-49

TED815-49

TED818-49

	T			T
ik		-		
	E			
	630 -1 270 mm	-		
	930			
	4			
			900/1100/1500/180)0 mm

800 mm

Height adjustment speed 22 mm / second

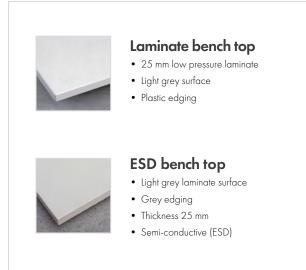
Module

M750

M900

M1350

M1500





Upright Tube Pair with a flange

Treston upright tubes enable TED electric desk to be accessorised in many ways. Fitted on worktop with screws.

Size W x D x H mm	Code ESD
70 × 100 × 418	TTP400-49
70 x 100 x 793	TTP790-49
70 x 100 x 997	TTP990-49

+

Accessories from page 61

Wide range of accessories available for Treston Electric Desk TED.



Upright Tube Pair with a flange

Lower shelf for TED desk


400 mm deep lower shelf for many purposes. Includes back lip. Fitted under worktop with screws. The lower shelf can also be equipped with divider hoops.

Size W x D mm	Suitable for	Max load kg	Code
465 x 400	All TED benches	60	LST500-49
715 x 400	TED811, TED,815, TED818	60	LST750-49
865 x 400	TED815, TED818	60	LST900-49
965 x 400	TED815, TED818	60	LST1000-49
1165 x 400	TED818	60	LST1200-49
1315 x 400	TED818	60	LST1350-49
Divider hoops set	(4 pcs) 400 × 400		PDH400-49



Battery set for Concept motor adjustable frames, Treston QuatreX and TED electric desks

The smaller sized Concept, Treston QuatreX and TED workbenches equipped with castors, electric height adjustment, and battery set are an excellent option for workspaces where you need a compact size, easily height adjustable, and mobile work surface. You get all the ergonomic benefits of easy, electric height adjustment, and freedom of mobility with the battery set – no need to worry if the power cables are long enough for moving the work surface around the workspace.



Treston Quick Edge workstation



The easier the workstation's height adjustment gets, the more likely you will adjust it. Meet the industrial workstation with the quickest height adjustment on the market. Workstation height is adjusted with a completely new, innovative, and user-friendly mechanism. The patent pending height adjustment solution minimises the height exchange time between handled items and makes daily work more fluent, efficient, and ergonomic.

This industrial workstation is designed, for example, for packing and logistic centres, where the desk height adjustment is done according to the differently sized cartons. The Treston Quick Edge Workstation adapts for operators of different standing heights and increases both performance and ergonomics.





- Extremely wide height adjustment range 570–1300 mm
- Patent pending solution: Adjust the optimal height effortlessly for every task / produced item

ACCESSORIES ON PAGE 61

Comprehensive range of accessories available for Treston Quick Edge workstation



Designing Quick Edge workstation

- Quick Edge workstation consists of the frame, the bench top and upright profiles.
- Equip with M1200 wide accessories, swivel arms or printer platforms.
- Quick Egde workstation can be used in EPAs with grounding set TQE-ESD.

Quick Edge workstation

Size W x D mm	Module	Max load kg	Code
1200 x 700	M1200	100*	TQEW712-41
Static load capacit 300 kg.	y for bench top	100 kg, total load	capacity for frame





The new, innovative, patent pending height adjustment solution minimises the height exchange time between handled items and makes daily work more fluent, efficient, and ergonomic. Bench top is adjusted without load due to the constant force springs as an adjustment mechanism.

Grounding set for Treston Quick Edge workstation

Name	Code
Grounding set for Treston Quick Edge workstation	TQE-ESD
With this grounding set you can use Treston Quick Edge	workstation in EPAs.

Spring set for Treston Quick Edge Workstation

Name	Code
Spring set for Treston Quick Edge Workstation	TQES
Replace the constant force spring set at least after every cycles.	10 000 operating



Grounding set for Treston Quick Edge workstation



Castor set Ø100 Code LCS100 Castor set ESD Ø 100 Code LCS100 ESD

TP workbenches



TP workbench is a solid, standard industrial workbench that is suitable for various industrial tasks and environments, such as testing, packing, repairing, inspecting. A cost-effective alternative that is also easy to customise using the wide range of accessories and add-ons.

This modular system enables high quality working environment. Customise your workstation to your own requirements.

Stepless height adjustment

The height of workbenches in our TP range can be steplessly adjusted from 650 to 900 mm, which makes these benches suitable for work while sitting or standing. Packing is a typical example of work where the workbench height must be set correctly for the height of the user.



- Standard and cost-effective workbench
- Suitable for a wide range of tasks and environments
- Superior range of accessories, easily reconfigured
- Steel frame with loading capacity up to 300 kg

ACCESSORIES ON PAGE 61

Superior range of accessories available for ergonomic TP workstation



Watch this **<u>unimation</u>** showcasing the versatile usage options

TP workbench examples



1. TP workstation

Qty	Name	Size mm	Code
1	TP workbench	1200 x 700	TP712
1	Accessory frame	1200	TPK12-49
1	Upright tube module	M1200/1359	UTM1X1200M
1	Tiltable top shelf	M1200 x 300	TTSM12003-49
1	Light and balancer rail	M1200	918 49 010P
1	Treston IntoLite LED	850	TIL850

3. TP packing workstation

Qty	Name	Size mm	Code
1	TP workbench	1800 x 700	TP718
1	Accessory frame	1800	TPK18-49
1	Upright tube module	2 × M900/1582	UTM2X900L-49
1	Light/balancer rail	2 × M900/1800	918 49 008P
1	Treston NaturLite	1200	TNL1200
1	LCD screen holder		930 49 002P
1	Equipment tray	500 x 250 x 125	928 49 002P
1	Perforated back panel	M900 x 389	861 516-49
1	Recycling material bin	530 x 280 x 585	PRMB
1	Roll holder set	M900	890 548-49P
1	Tiltable top shelf	M900 x 300	TTSM9003-49
1	Divider hoops set	300 × 400	PDH300-49
1	Aluminium bin rail	M900	BP900C
2	Auxiliary steel shelf	159 x 210	ASSA5
1	Auxiliary steel shelf	217 x 330	ASSA4
1	Pull-out steel shelf for printer	500 x 510 x 515	PSP50
1	Shelf for packing material	M900 x 600	SPM900-49
1	Adjustable fastening set unde	r worktop	SPMAF-49
1	Divider hoops set SPM-shelf	400 x 280	PDH600
1	Power rail		TPR9-001

See options for rotating tool panel with perforated panel and other accessories on page 68.

2. TP repair workstation

Qty	Name	Size mm	Code
1	TP workbench	1500 x 700	TP715
1	Accessory frame	1500	TPK15-49
1	Upright tube module	2 x M750/1582	UTM2X750L-49
1	Light/balancer rail	2 × M750/1500	918 49 006P
1	Treston NaturLite	1200	TNL1200
1	Tiltable top shelf	M750 x 300	TTSM7503-49
2	Accessory box	220 × 300	ABTTS3-41
1	Lower shelf	1380 × 500	AT 150TPH
1	Perforated back panel	M750 x 1003	861 514-07
2	Aluminium bin rail	M750	BP750C
8	Stacking bin	149 x 192 x 105	1520-5/6
1	Perforated tool cabinet	M750 x 255 x 900	852 629-07
1	Drawer unit 45/14-1	450 x 520 x 140	603 49 001
1	Power rail	468	TPR4-001



Castor set Ø100, code 834734-00 Castor set Ø100 ESD, code 860429-00 Insert set (required to fit castors), code 853289-00

Load capacity with castors 150 kg. We recommend using the accessory frame with the castors. Always adjust the bench with castors to the lowest position when the bench is moved.

Designing TP workstation

- Select laminate or ESD version of the bench
- Equip with accessories. To equip TP with above-desk accessories, select first the upright tubes.

TP workbench

Bench size W x D mm	Max load kg	Code	Code ESD
700 x 500	150	TP507	TP507 ESD
1000 × 500	150	TP510	TP510 ESD
1500 x 500	150	TP515	TP515 ESD
1000 x 700	300	TP710	TP710 ESD
1200 x 700	300	TP712	TP712 ESD
1500 x 700	300	TP715	TP715 ESD
1800 x 700	300	TP718	TP718 ESD
1500 x 900	300	TP915	TP915 ESD
1800 × 900	300	TP918	TP918 ESD





• 25 mm low pressure laminate

- Light grey surface
- Plastic edging

ESD bench top

- Light grey laminate surface
- Grey edging
- Thickness 25 mm
- Semi-conductive (ESD)

1. Lower shelf for TP

Name	Size W x D mm $$	Max load kg	Code	
Lower shelf	1080 x 500	50	AT 120TPH	
Lower shelf	1380 x 500	50	AT 150TPH	
Lower shelf	1680 x 500	50	AT 180TPH	
Not enough space above the workstation? Then utilise the space below. The				

Not enough space above the workstation? Then utilise the space below. The lower shelf for TP bench simply hangs on the horizontal bars.

2. Lower steel shelf LSS

Name	Size W x D mm	Max load kg	Code
Lower shelf	1418×460	30	LSS150
Lower shelf	1718 x 460	30	LSS180
Low M-divider hoops (4 pcs/set)	460 x 315		LDH

Hangs on the horizontal bars. Can be equipped with steplessly adjustable low M-divider hoops.

3. Side worktop

Name	Size $W \times D mm$	Max load kg	Code
Side worktop	400 x 700	35	TP704 ST
Side worktop	400 x 900	35	TP904 ST

Easy to fix to the legs of the bench. Can be fixed on the left or right side of the bench and brackets placed either above or underneath. Height adjustable 575-900 mm from the floor.







TP extension benches

Line extension TP-L

Each standard TP bench may also be supplied as a line extension. Fitted to the side of the main bench.

Bench size $W \times D$ mm	Max load kg	Code	Code ESD
1000 x 700	150	TP710 L	TP710LESD
1200 x 700	150	TP712L	TP712 L ESD
1500 x 700	150	TP715L	TP715LESD
1800 x 700	150	TP718 L	TP718LESD
1500 x 900	150	TP915 L	TP915 L ESD
1800 × 900	150	TP918 L	TP918 L ESD

Angle extension TP-K

Each standard TP bench may also be supplied as an angle extension. Fitted to front angle of main bench.

Bench size $W \times D mm$	Max load kg	Code	Code ESD
1000 x 500	150	TP510 K	TP510 K ESD
1200 x 700	150	TP712 K	TP712 K ESD

Corner workbench TP-KK

A corner workbench can be used with two TP benches (with one H-frame pair) to create a 90 ° angle setup. TP KK unit consists of a worktop, two H-frames and a leg in the middle. Front side 565 mm.

Bench size W x D mm	Max load kg	Code	Code ESD
1100 x 1100	150	TP707 KK	TP707 KK ESD
1300 x 1300	150	TP909 KK	TP909 KK ESD

SAP trolley

TP bench style construction. Height adjustment with allen key between 650-900 mm. Swivel castors (Ø 100 mm), two of which have brakes. Load capacity 150 kg. Lower shelf, extra shelf and push handle available separately.

Name	Size W x D mm	Max load kg	Code	Code ESD
Trolley	700 x 500	150	SAP507	SAP507 ESD
Trolley	1000 x 700	150	SAP710	SAP710 ESD
Lower shelf	700 x 500	40	AT507	AT507 ESD
Lower shelf	1000 x 700	40	AT710	AT710 ESD
Extra shelf	700 x 500	40	LT507	LT507 ESD
Extra shelf	1000 x 700	40	LT710	LT710 ESD
Handle	depth 500		PUSH50	PUSH50
Handle	depth 700		PUSH70	PUSH70



SAP trolley with AT lower shelf, LT extra shelf and PUSH handle







TP upright tubes

Accessories are attached to the TP bench with the aid of upright tubes or a complete, upright tube module.

The module includes upright tubes, horizontal profile, and fixing plugs. The upright tubes or the upright tube module are attached to the back of the TP bench with accessory frame (ordered separately), which also includes the fixing plates for the upright tubes. When using three upright tubes with the bench, we recommend using the complete upright tube modules.



Accessories from page 61

Superior range of accessories available for ergonomic TP workstation.

Accessory frame

Bench frame width mm	Fixing points for uprights	Code
1000	1 x M900, 1 x M1000	TPK10-49
1200	1 x M750, 1 x M900, 1 x M1200	TPK12-49
1500	1 × M1500, 2 × M750	TPK15-49
1800	1 × M1800, 2 × M900	TPK18-49

Upright tubes or the upright tube module are always attached to TP bench with accessory frame. The accessory frame cannot be used on line or corner extensions

Upright tubes

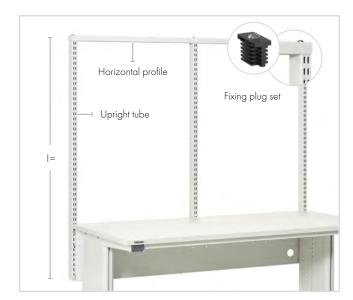
Aluminium bracket

Aluminium bracket

Bracket can be used to attached a single tube to the bench.

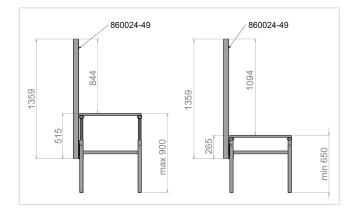
Name

Name	Size W x D mm	Length (I) mm	Code
Upright tube	30 x 60	500	860 991-49
Upright tube	30 × 60	800	860 142-49
Upright tube	30 × 60	996	860 367-49
Upright tube	30 × 60	1359	860 024-49
Upright tube	30 × 60	1582	860 025-49
Horizontal profile	M500		HPM500-49
Horizontal profile	M750		HPM750-49
Horizontal profile	M900		HPM900-49
Horizontal profile	M1000		HPM1000-49
Horizontal profile	M1200		HPM1200-49
Horizontal profile	M1350		HPM1350-49
Horizontal profile	M1500		HPM1500-49
Horizontal profile	M1800		HPM1800-49
Horizontal profile	M2000		HPM2000-49
Fixing plug set (2 pcs)		FPSET	





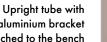
Accessory frame



Usable height of the upright tube



aluminium bracket attached to the bench



Code

846 554-00

Upright tube modules and compatibility

	Suitabl TP = TF	0.01.00	nch wic	lths	Code S	Code M	Code L
	1000	1200	1500	1800	=996 mm	l=1359 mm	l=1582 mm
1 x M750		TP			UTM1X750S-49	UTM1X750M-49	UTM1X750L-49
1 x M900	TP	TP			UTM1X900S-49	UTM1X900M-49	UTM1X900L-49
1 x M1200		TP			-	UTM1X1200M-49	-
1 x M1500			TP		-	UTM1X1500M-49	-
1 x M1800				TP	-	UTM1X1800M-49	-
2 x M500					UTM2X500S-49	UTM2X500M-49	UTM2X500L-49
2 x M750			TP		UTM2X750S-49	UTM2X750M-49	UTM2X750L-49
2 x M900				TP	UTM2X900S-49	UTM2X900M-49	UTM2X900L-49
3 x M500					UTM3X500S-49	UTM3X500M-49	UTM3X500L-49
4 x M500					UTM4X500S-49	UTM4X500M-49	UTM4X500L-49
Load capacit	v 100 k	a / mo	dule spa	acing.			

Upright tube modules include 5 pcs of cable clips for easy cable management.



The upright tubes or the upright tube module are attached to the back of the TP bench with accessory frame

TP upright frame with bench top

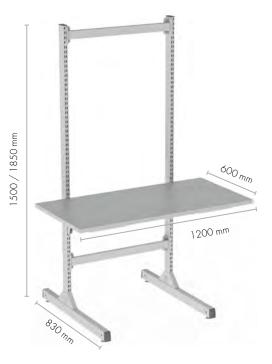
TP upright frame with bench top is a lighter version of the TP workbench. In addition to the bench top attached to the frame, it can be equipped with any of the Concept accessories. It is ideal for lighter use, when some additional workspace is needed.

TP upright frame

Size W x H mm	Max load kg	Code
M750 x 1500	300	123 49 005
M750 x 1850	300	123 49 006
M900 x 1500	300	123 49 007
M900 x 1850	300	123 49 008

Bench top & brackets for TP upright frame

Size W x D mm	Max load kg	Code HPL	Code LPL	Code ESD
1200 x 600	60	TT12060-HPL	TT 1 2060-LPL	TT12060-ESD
Corner bracket pair		860 139-49		





Laminate bench top -HPL


- Light grey high pressure laminate
- Plastic edging
- Thickness 25 mm

Laminate bench top -LPL

- Light grey low presssure laminate
- Plastic edging
- Thickness 25 mm



TPH workbenches



The TPH workbench includes a pair of uprights and one shelf; composing one of our best selling workstations. It has its own range of accessories, also in stock, and covering the essential, basic needs of any professional workstation.

Stepless height adjustment

The height of TPH workbenches can be steplessly adjusted with allen-key from 650 to 900 mm, which makes these benches suitable for work while sitting or standing. The height adjustment of the laminate shelf is between 1080-1550 mmm. Load capacity for the bench top is 300 kg and for the shelf 50 kg even load.



- Standard and cost-effective workbench with one shelf
- Suitable for a wide range of tasks and environments
- Essential range of accessories for basic needs
- Steel frame with loading capacity up to 300 kg

ACCESSORIES ON PAGE 83

Essential range of accessories available for ergonomic TPH workstation.

TPH workbench examples



1. TPH workbench

1 TPH workbench 1.500 x 700 TPH71	
	5
1 Lower steel shelf 1418 x 460 LSS15	0
1 Divider hoop set 460 x 315 LDH	

2. TPH workstation

Qty	Name	Size mm	Code
1	TPH workbench	1200 x 700	TPH712
1	Tool and lighting support	1200 x 600	KT120
1	Treston IntoLite LED	850	TIL850
1	Perforated panel	1115 x 750	RL120
1	Connector set		RK1

3. TPH ESD workstation

Qty	Name	Size mm	Code ESD
1	TPH workbench ESD	1800 x 700	TPH718 ESD
1	Tool and lighting support	1800 x 600	KT180
1	Treston NaturLite Led	1200	TNL1200
1	Perforated panel	1715 x 750	RL180
1	Connector set		RK 1
3	Auxiliary steel shelf for perforated panel	159 x 243 x 56	ASSA5PP
2	Hook R46		839 086-51
1	Hook R42		838357-51
3	Stacking bin		1525-4ESD
1	LCD monitor holder for perforated	890715-49	
2	Swivel arm with tray ESD	460 x 210	CKV400 ESD
1	Component rack ESD	455 x 200 x 290	EPL12 ESD
18	Stacking bin	105 x 165 x 75	1015-4ESD
1	CPU holder ESD	180-225 x 450x50	854 440-49
1	Magnifying lamp Wave LED ESD		TWL ESD
1	Drawer unit 45/26-1	450 x 520 x 260	604 49 001

4. TPH workstation


Qty	Name	Size mm	Code
1	TPH workbench	1800 x 700	TPH718
1	Tool and lighting support	1800 x 600	KT180
1	Treston IntoLite LED	850	TIL850
2	Aluminium bin profile	1705	BP180
1	Metal shelf	1719 x 145	TH180
1	Tool holder box	400 x 300 x 150	PPH TXL
3	Auxiliary steel shelf	217 x 330	ASSA4
6	Stacking bin	149 x 192 x 105	1520-5
6	Stacking bin	149 x 250 x 130	1525-5
8	Stacking bin	105 x 165 x 75	1015-5
1	Power rail	1700	TPR17-001
1	Side worktop	400 × 700	TP704ST

Designing TPH workstation

- TPH workbench comes with one shelf and a pair of uprights
- Select model either with ESD or laminate bench top
- Equip with accessories.

Workbench TPH

Bench size W x D mm	Shelf size W x D mm	Max load kg	Code	Code ESD
1200 x 700	1200 x 310	300	TPH712	TPH712 ESD
1500 x 700	1500 x 310	300	TPH715	TPH715 ESD
1800 x 700	1800 x 310	300	TPH718	TPH718 ESD
1500 x 900	1500 x 310	300	TPH915	TPH915 ESD
1800 x 900	1800 x 310	300	TPH918	TPH918 ESD



310 mm 700 / 900 mm 1200 / 1500 / 1800 mm



TPH uprights

1. Lower shelf AT

Name	Size W x D mm	Max load kg	Code	
Lower shelf	1080 x 500	50	AT 120TPH	
Lower shelf	1380 x 500	50	AT 150TPH	
Lower shelf	1680 x 500	50	AT 180TPH	
The lower shelf for TPH bench simply hangs on the horizontal bars.				

2. Lower steel shelf LSS

Name	Size $W \times D$ mm	Max load kg	Code
Lower shelf	1418 × 460	30	LSS150
Lower shelf	1718 x 460	30	LSS180
Low M-divider hoops (4 pcs/set)	460 x 315		LDH

Hangs on the horizontal bars. Can be equipped with steplessly adjustable low M-divider hoops.





3. Side worktop

Name	Size $W \times D$ mm	Max load kg	Code
Side worktop	400 x 700	35	TP704 ST
Side worktop	400 x 900	35	TP904 ST

Easy to fix to the legs of the bench. Can be fixed on the left or right side of the bench and brackets placed either above or underneath. Height adjustable 575-900 mm from the floor.



Corner workbench TPH KK

Bench size $W \times D mm$	Max load kg	Code	Code ESD
1100 x 1100	150	TPH707 KK	TPH707 KK ESD
1300 × 1300	150	TPH909 KK	TPH909 KK ESD
A corner workbanch or	n ha usad with tu	o TPH bonchos	lwith one H frame

A corner workbench can be used with two TPH benches (with one H-frame pair) to create a 90 ° angle setup. TPH KK unit consists of a worktop, two H-frames and a leg in the middle. Front side 565 mm.



+

Accessories from page 83

Superior range of accessories available for ergonomic TPH workstation.



TPB packing benches



This packing table adapts and grows according to your

needs. You don't need to know what your business will look like in two years' time, as you can add and remove accessories as you go. Start small and add from over 50 accessories based on your needs. TPB comes in one flat pack and is easy to assemble. Perfect packing table option for cost-conscious users.

Carefully selected materials, high-quality finishing, epoxy powdercoated steel parts. Laminate bench top, 25 mm low-pressure laminate. Stepless height adjustment with allen-key between 650-900 mm.



- Safe, economic and ergonomic all-in-one choice
- Adapts and grows according to needs
- 50+ accessories and add-on products available
- One flat pack contains all the basic equipment
- Easy to buy, transport and assemble



READ MORE ABOUT Treston packing benches from our separate brochure.



ACCESSORIES ON PAGE 83

Essential range of accessories available for ergonomic TPB packing bench

treston.com/catalogues-and-brochures

Designing TPB packing station

- The TPB packing bench comes with a full set of basic accessories. The package includes 2 roll holders, perforated panel, upper steel shelf, divider hoops and an auxiliary steel shelf.
- Further customize with additional accessories

Packing bench TPB

Size W x D mm	Max load kg	Code	
1500 x 900 x 650-900	300	TPB915	
1800 x 900 x 650-900	300	TPB918	



Accessories from page 83

Essential range of accessories available for ergonomic TPB packing bench

Packing bench TPB915/TPB918 includes:

Na	me	Description	Code TPB915	Code TPB918
1.	Height adjustable upper steel shelf	Size 310 x 1500/1800 mm. Max load 30 kg. Fixing positions for Treston lighting units under the shelf.	SS150	SS180
2.	Adjustable divider hoops	Five adjustable divider hoops (height 400 mm).	PDH	PDH
3.	Height adjustable steel perforated panel with bin rail	Size of the panel 1419/1719 x 255 mm. For auxiliary steel shelves and stacking bins. Max load 20 kg.	PP150	PP180
4.	Auxiliary steel shelf	Size 217 x 298 x 20 mm, for A4 paper and tape dispensers (max 2 pcs per shelf). Max load 3 kg.	ASSA4	ASSA4
5.	Upper paper roll holder	Height adjustable. Axle diameter 25 mm. Max roll width 1400/1700 mm. Max load 40 kg.	PRH ROLL150	PRH ROLL180
6.	Lower paper roll holder	Simply hangs on horizontal bars of legs. Depth adjustable. Axle diameter 25 mm. Max roll width 1350/1650 mm. Max load 40 kg.	PRHL ROLL150	PRHL ROLL180

Lower steel shelf LSS

Name	Size W x D mm	Max load kg	Code
Lower shelf	1418 × 460	30	LSS150
Lower shelf	1718 x 460	30	LSS180
Low M-divider hoops (4 pcs/set)	460 x 315		LDH
Hangs on the horizontal bars. Can be equipped with steplessly adjustable low M-divider hoops.			

Side worktop

Name	Size W x D mm	Max load kg	Code
Side worktop	400 x 900	35	TP904 ST
Easy to fix to the loas	of the banch Can	he fixed on the l	oft or right side of the

Easy to fix to the legs of the bench. Can be fixed on the left or right side of the bench and brackets placed either above or underneath. Height adjustable 575-900 mm from the floor.








5

Industrial workbenches



The industrial workbenches are sturdy models that can withstand the heavy wear and tear of heavy industry. They are a good choice for workshops, automotive and other repair shops, maintenance units, and challenging environments in which chemicals or heavy loads are handled on a daily basis.

Choose Heavy workbench or Heavy Duty workbench and build the combination that best meet your needs.



- Sturdy benches that can withstand the heavy wear and tear of heavy industry
- Loading capaity for the Heavy workbench up to 550 kg; for the Heavy Duty workbench up to 1000 kg; with castors: up to 550 kg
- You can build your personal workstation with our wide range of accessories.

ACCESSORIES ON PAGE 61

Superior range of accessories available for industrial workbenches



Heavy Duty workbench on the left and Heavy workbench on the right

Industrial workbench examples



1. Heavy workstation 1

Qty	Name	Size mm	Code
1	Heavy workbench, vinyl top	2000 x 630	HWB20063V
3	Upright tube	1359	860 024-49
2	Perforated panel M1000	968 x 1003	861 535-07
2	Drawer unit 45/26-1	450 x 520 x 260	604 49 00 1

2. Heavy workstation 2

Qty	Name	Size mm	Code
1	Heavy workbench, steel top	1500 x 630	HWB15063S
3	Upright tube	1359	860 024-49
1	Perforated panel M750	718 x 1003	861 514-49
3	Steel shelf M750	740 x 400	852 770-49

3. Heavy Duty repair workstation

Qty	Name	Size mm	Code
2	Adjustable leg		836 664-49
1	Steel bench top	1500 x 750	836721-74
3	Upright tube	30 x 60 x 996	860 367-49
2	Perforated panel	718×612	861 512-49
1	Drawer unit 53/36	530 x 640 x 360	5336 004-49
1	Fixing frame	1500	860 375-49

4. Heavy Duty workstation

Qty	Name	ame Size mm			
1	Steel bench top	1500 x 750	836721-74		
1	Adjustable leg		836 664-49		
1	Fixing frame	1500	860 375-49		
3	Upright tube	1359	860 024-49		
1	Light/balancer rail	2 x M750	918 49 006P		
1	Treston NaturLite LED 1200	1180	TNL1200		
2	Steel shelf	M750 x 300	836 028-49		
2	Suspension rail	M750	859 151-49		
5	Stacking bin	149 x 250 x 130	1525-5		
7	Stacking bin	105 x 165 x 75	1015-5		
1	Perforated tool cabinet	M750	852 629-07		
1	Drawer unit 53/66	530 x 640 x 800	5366 201-07		

Designing a Heavy duty workstation

- Select the appropriate bench top: steel, vinyl or wood.
- Select a support for both ends of the bench top: adjustable or fixed leg or a drawer unit. Legs with castors are also available
- Use a spacer bar to stabilise the bench.
- An accessory frame can be used instead of a spacer bar if upright tubes are specified.







- Epoxy powder coated dark-grey surface
- Grey plastic ends
- Plywood and chipboard core
- Pre-drilled holes for fixing legs and drawer units
- 3 mm steel top available on request
- Thickness 50 mm







- Beech multiplex, treated with linseed oil
- Pre-drilled holes for fixing legs and drawer units
- Thickness 40 mm



Vinyl top with steel edges

- Grey vinyl surface
- Galvanized steel front edge
- Plywood and chipboard core
- Pre-drilled holes for fixing legs and drawer units
- Thickness 50 mm



Vinyl top with plastic edges

- Grey vinyl surface
- Grey plastic edging
- Plywood and chipboard core
- Pre-drilled holes for fixing legs and drawer units
- Thickness 50 mm

Heavy duty bench tops

, ,										
Bench top Size W x D mm	Steel top 1,5 mm	Max load kg	Steel top 3 mm	Max load kg	Vinyl top with steel edges	Max load kg	Vinyl top with plastic edges	Max load kg	Wood top	Max load kg
1000 x 750	836 720-74	1000	852 652-74	1000	836723-79	750	836 729-79	750	836720-82	600
1500 x 750	836721-74	1000	852 653-74	1000	836724-79	750	836 726-79	750	836721-82	600
2000 x 750	836736-74	1000	852 654-74	1000	836 728-79	750	836730-79	500	836736-82	360
2250 x 750	836 722-74	750	852 649-74	750	836725-79	500	836727-79	500	836 722-82	360

Heavy duty bench legs

Name	Height mm*	Code		
Adjustable H-leg (1 pc)	700-950	836 664-49		
Fixed H-leg (1 pc)	800	836 303-49		
Adjustable H-leg for castors (1 pc)	730-950	836 029-49		
Swivel castor with brake** (1 pc)	Ø100	1987		
Fixed castor** (1pc) Ø100 1988				
* Height without bench top (including 100 mm castors).				
** Max load: 1000/1500 mm wide benches 550 kg, 2000/2250 mm wide benches 300 kg.				

Spacer bar for Heavy duty bench

Width mm	Code
1000-1500	852 694-49
1500-2250	836 451-49
Spacer bar is used to stabilise the ben	ch. It is necessary if the bench consists only of legs and

bench top.





Accessory frame for Heavy duty bench

Width mm	Code		
1000	852 693-49		
1500	860 375-49		
2000	860 725-49		
2250	860 376-49		
Accessory frame is needed if the bench is equipped with upright tubes. Replaces the spacer bar.			

Lower shelves for Heavy duty bench

Name	Size W x D mm	Max load kg	Code
Lower shelf for Heavy duty bench 1000	870 x 648	200	924 49 02 1
Lower shelf for Heavy duty bench 1500	1370 x 648	200	924 49 014
Lower shelf for Heavy duty bench 2000	1870 x 648	100	924 49 015
Lower shelf for Heavy duty bench 2250	2120 x 648	100	924 49 018
The lower shelves include a backstop.			
Suitable for fixed and adjustable legs.			





Designing a Heavy workstation

- Two worktop options for Heavy workbench: 1,5 mm steel top or vinyl top
- Basic frame includes adjustable legs. A castor mounting set and castors are available as accessories.
- Choose frame with one leg when drawer unit 45 with base (see page 137) is used as a another leg for the table.
- Bench height with drawer unit as a leg: 825 mm for vinyl top and 805 mm for steel top.

Heavy workbench

Name	Size $W \times D$ mm	Max load kg	Code		
Heavy workbench, steel top	1500 x 630	550	HWB15063S		
Heavy workbench, steel top	2000 x 630	550	HWB20063S		
Heavy workbench, vinyl top	1500 x 630	450	HWB15063V		
Heavy workbench, vinyl top	2000 x 630	450	HWB20063V		
Castor mounting set 890781-49					
Swivel castor with brake* (1 pc)	Ø100		1987		
Fixed castor* (1pc) Ø100 1988					
* Max load: 1500 mm wide benches 550 kg, 2000 mm wide benches 300 kg.					



Heavy workbench with one leg

Name	Size W x D mm	Max load kg	Code		
Heavy workbench, steel top, one leg	1500 x 630	550	HWB15063S-SL		
Heavy workbench, steel top, one leg	2000 x 630	550	HWB20063S-SL		
Heavy workbench, vinyl top, one leg	1500 x 630	450	HWB15063V-SL		
Heavy workbench, vinyl top, one leg	2000 x 630	450	HWB20063V-SL		
With these items, a 45/66 drawer unit with a base is required as the second lea of the table.					






Accessories for Concept, QuatreX, TED, Quick Edge, TP and Industrial workbenches

Our Concept, QuatreX, TED, Quick Edge, TP, and Industrial workbenches can be fitted with the same accessories and they are interchangeable. Many accessories are also compatible with our trolleys and cabinets. Upright tubes are the basic element for accessorising our industrial furnishings. Accessories are attached to Concept, QuatreX, TED, TP and Industrial workbenches with the aid of upright tubes or a complete, upright tube module.

For the Concept and QuatreX bench, the upright tubes are attached to the rear case of the bench with the fixing plates or screws that are delivered with the bench. With the TP bench, you also need an accessory frame TPK (page 48), which also includes the fixing plates for the upright tubes. For the TED bench, upright tube pair with a flange is fitted on worktop with screws.

1.0	• •		
Name	Size W x D mm $$	Length (I) mm	Code
Upright tube	30 × 60	500	860 991-49
Upright tube	30 x 60	800	860 142-49
Upright tube	30 x 60	996	860 367-49
Upright tube	30 x 60	1359	860 024-49
Upright tube	30 × 60	1582	860 025-49
Horizontal profile	M500		HPM500-49
Horizontal profile	M750		HPM750-49
Horizontal profile	M900		HPM900-49
Horizontal profile	M1000		HPM1000-49
Horizontal profile	M1200		HPM1200-49
Horizontal profile	M1350		HPM1350-49
Horizontal profile	M1500		HPM1500-49
Horizontal profile	M1800		HPM1800-49
Horizontal profile	M2000		HPM2000-49
Fixing plug set (2 pcs)			FPSET





Upright tube modules and compatibility

• •					•			
		e for ben ncept, TF		s = Quatre	эX	Code S = 996 mm	Code M =1359 mm	Code L =1582 mm
	1000	1200	1500	1800	2000	h = 683 mm*	h=1046 mm*	h=1269 mm*
1 x M750	С	C/TP	С	С	С	UTM1X750S-49	UTM1X750M-49	UTM1X750L-49
1 × M900	C/TP	C/TP	С	С	С	UTM1X900S-49	UTM1X900M-49	UTM1X900L-49
1 x M1200		C/TP/Q				-	UTM1X1200M-49	-
1 × M1500			C/TP/Q	С	С	-	UTM1X1500M-49	-
1 × M1800				C/TP/Q	C/Q	-	UTM1X1800M-49	-
2 × M500	C/Q	С				UTM2X500S-49	UTM2X500M-49	UTM2X500L-49
2 × M750			C/TP/Q	С	С	UTM2X750S-49	UTM2X750M-49	UTM2X750L-49
2 × M900				C/TP/Q	C/Q	UTM2X900S-49	UTM2X900M-49	UTM2X900L-49
3 × M500			C/TP/Q	С		UTM3X500S-49	UTM3X500M-49	UTM3X500L-49
4 × M500					C/Q	UTM4X500S-49	UTM4X500M-49	UTM4X500L-49

*h = module's height measured from bench's top surface.

Load capacity 100 kg / module spacing. With QuatreX the total load capacity of the upright structure is 150 kg. Upright tube module includes upright tubes, horizontal profile, fixing plugs, and 5 pcs of cable clips for easy cable management.

Upright tube pair with a flange for TED

-
Code
TTP400-49
TTP790-49
TTP990-49

Aluminium bracket

Name	Code
Aluminium bracket	846 554-00
A separate aluminium bracke single tube to any bench.	t can be used to attach a

The modular (M) size refers to the distance between two upright tubes from the middle of the tube. The modular size is used to find the appropriate accessories.



Upright tube pair with a flange for TED




Aluminium bracket

Light and balancer rail

Apart from the Treston Wave LED ESD and Naturlite LED Wing 500 all luminaires are fitted to light/balancer rails which are height and depth adjustable. Tool balancer rails and sliding pieces faciliate the use of heavy equipment. A tool balancer is fixed to the light/balancer rail.

Light and balancer rail (includes one sliding piece)

Modular size	Width of the front profile mm	Max load kg	Code	
2 × M500	1000	15	918 49 001P	
2 × M500/1500	1500	15	918 49 002P	
4 × M500	2000	15	918 49 003P	
M750	750	15	918 49 004P	
M750/900	900	15	918 49 013P	
M750/1500	1500	15	918 49 005P	
2 × M750	1500	15	918 49 006P	
3 × M750	2250	15	918 49 012P	
M900	900	15	918 49 007P	
2 × M900	1800	15	918 49 008P	
M900/1500	1500	15	918 49 009P	
M1200	1200	15	918 49 010P	
M1350	1350	15	918 49 011P	
With extension benches you also need a center bracket, code 860 074-49				

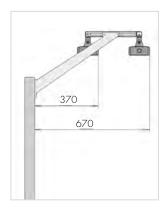


+

Lighting solutions from page 94.







Tool balancers and other supplies

Name	Tool weight kg	Code
Tool balancer 2DU	0,5 - 1	939 502-00
Tool balancer 4DU	1 - 2	939 503-00
Sliding piece with a snap hook		890 557-51



Tool balancer



Sliding piece with a snap hook

Power rails

Power rails come with brackets for fixing to Treston workstations. Rails can be fixed vertically on upright or aluminum profile, horizontally on aluminum profile or on M750 and M900 modules between uprights. With a new bracket set rails can also be fixed straight to table top or perforated panel. Power rail can be mounted on four different angles on brackets. Length of the rail can limit the mounting possibilities.



TPR3-001

Power rails

Description	Length	Code
3 sockets + 2 x USB	331	TPR3-OO1
6 sockets + switch + 2 x USB	468	TPR4-001
6 sockets + switch + 2 x USB + 2 x CAT6A	468	TPR4-003
4 sockets + switch + fault current protection	468	TPR4-004
6 sockets + switch	468	TPR4-005
5 sockets + switch + 2 x USB	683	TPR7-001
5 sockets + switch + 2 x USB + 2 x CAT6A	683	TPR7-003
4 sockets + switch + fault current protection + 2 x USB	683	TPR7-008
10 sockets + switch	683	TPR7-038
6 sockets + switch + 2 x USB	836	TPR9-001
6 sockets + switch + 2 x USB + 2 x CAT6A	836	TPR9-003
6 sockets + switch + fault current protection + 2 x USB	836	TPR9-010
6 sockets + switch + 2 x USB	1400	TPR14-001
6 sockets + switch + fault current protection + 2 x USB	1400	TPR14-010
6 sockets + switch + 2 x USB	1700	TPR17-001
6 sockets + switch + fault current protection + 2 x USB	1700	TPR17-010



TPR4-001



TPR7-001



TPR9-001



Further info and images on power rails on page 90.

Distributor for compressed air

Name	In	Out	Fixing	Code	
Distributor for compressed air	1	2	vert.	859 861-00	
All connections are 3/8"					
Can be fitted to all Treston benches.					



TPR14-001



Distributor for compressed air

Shelves

Tiltable top shelf TTS

Module	Size W x D mm	Max load kg	Code
M500	467 x 300	80	TTSM 5003-49
M500	467 x 400	80	TTSM5004-49
M750	717 x 300	80	TTSM7503-49
M750	717 x 400	80	TTSM7504-49
M900	870 x 300	80	TTSM9003-49
M900	870 x 400	80	TTSM9004-49
M1000	967 x 300	80	TTSM10003-49
M1000	967 x 400	80	TTSM10004-49
M1200	1167 x 300	80	TTSM12003-49
M1200	1167 x 400	80	TTSM12004-49
M1350	1320 x 300	80	TTSM13503-49
M1350	1320 × 400	80	TTSM13504-49
M1500	1467 x 300	80	TTSM15003-49
M1500	1467 x 400	80	TTSM15004-49
M1800	1 <i>77</i> 3 x 300	80	TTSM18003-49
M1800	1773 x 400	80	TTSM18004-49
M2000	1973 x 300	80	TTSM20003-49
M2000	1973 x 400	80	TTSM20004-49
Max tilt 20 dea	rees (depth 300 mm) or 1'	2.5 degrees (depth	400 mm) Front lip



Tiltable top shelf M500, M750, M900, M1000, M1200, M1350, M1500, M1800, M2000

Max. tilt 20 degrees (depth 300 mm) or 12,5 degrees (depth 400 mm). Front lip height 30 mm. Can also be installed at the back of the shelf.

Accessory box for under TTS-shelf

Suitable for	Size D x H mm	Code	
Tiltable top shelf TTS depth 300 mm	220 × 300	ABTTS3-41	
Tiltable top shelf TTS depth 300 mm	220 × 300	ABTTS3-49	
Tiltable top shelf TTS depth 400 mm	220 x 370	ABTTS4-41	
Tiltable top shelf TTS depth 400 mm 220 x 370 ABTTS4-49			
Includes a blue (-41) or a black ESD (-49) 3020 or 4020 bin.			

Steel shelf

Module	Size W x D mm	Max load kg	Code
M500	490 x 300	50	860 804-49
M500	490 × 400	50	860 805-49
M750	740 x 300	50	836 028-49
M750	740 × 400	50	852 770-49
M900	890 x 300	50	852 283-49
M900	890 × 400	50	852 769-49
M1000	990 x 300	50	890 631-49
M1000	990 × 400	50	890 632-49
M1350	1340 x 300	50	860 787-49
M1350	1340 × 400	50	860 788-49
M1500	1490 x 300	50	890756-49
M1500	1490 x 400	50	890757-49



Accessory box for under TTS-shelf



Steel shelf M500, M750, M900, M1000, M1350, M1500



Due to the dual-purpose shelf brackets, the steel shelf can be used either as tilted

20° or in a horizontal position. The shelf has an integrated edge, which can used either in the front or back of the shelf, depending of the use of the shelf.

Divider hoops set (4 pcs)

Suitable for	Size D x H mm	Code
Tiltable top shelf TTS depth 300 mm	300 x 400	PDH300-49
Tiltable top shelf TTS depth 400 mm	400 x 400	PDH400-49

Divider pair

Suitable for	Size D x H mm	Code
Steel shelf depth 300 mm	285 x 190	010 004-49
Steel shelf depth 400 mm	385 x 190	010 005-49
Tiltable top shelf TTS depth 300 mm	285 x 190	861 116-49
Tiltable top shelf TTS depth 400 mm	385 x 190	861 118-49

Adjustable shelf

Module	Size W x D mm	Max load kg	Code
M500	470 x 505	100	920 49 001P
M500	470 x 650	100	920 49 002P
M750	720 x 505	100	920 49 005P
M750	720 x 650	100	920 49 006P
M900	870 x 505	100	920 49 009P
M900	870 x 650	100	920 49 010P
M1350	1320 x 505	100	920 49 01 3P
M1350	1320 x 650	100	920 49 01 4P
Also available as non ESD-versions (code 41 instead of 49).			

Adjustable shelf, stepless depth adjustment

Module	Size $W \times D$ mm	Max load kg	Code
M500	470 x 505	50	920 49 003P
M500	470 x 650	50	920 49 004P
M750	720 x 505	50	920 49 007P
M750	720 x 650	50	920 49 008P
M900	870 x 505	50	920 49 01 1 P
M900	870 x 650	50	920 49 01 2P
Also available as non ESD-versions (code 11 instead of 10)			

Also available ESD-versions (code 41 instead of 49

Additional adjustable shelves on page 119.

Pull-out steel shelf


Module	Size W x D mm	Max load kg	Code
M750	720 x 390	30	925 49 002
M900	870 x 390	30	925 49 003
Shelf can be slided out 100%			

Document shelf

Module	Size W x D mm	Max load kg	Code
M500	470 x 265	5	860 806-49
M750	720 x 265	5	860 115-49
M900	870 x 265	5	860 399-49

Flow-through shelf

Module	Size W x D mm	Max load kg	Code	
M750	718 x 830	150	890710-49	
A flow-throu	A flow-through shelf can fit two 400 mm deep bins in depth direction.			



Divider hoops set



Divider pair



Adjustable shelf, tilting 0-25°




Steplessly adjustable shelf, tilting 0-25°



Pull-out steel shelf



Document shelf, tilting 10 - 75°



Flow-through shelf

Upright accessories

Adjustable auxiliary shelf

Name	Size W x D mm	Tilting	Max load kg	Code	Code ESD
Adjustable auxiliary shelf	560 x 340	0-25°	15	927 41 001P	927 49 001P
Adjustable auxiliary shelf	605 x 405	0-25°	15	927 41 002P	927 49 002P

IT shelves and trays

Name	Size W x D x H mm	Max load kg	Code
Laptop / printer shelf	365 x 365	25	930 49 001P
Keyboard tray for laptop shelf	480 × 270	5	860 904-49
Keyboard and mouse tray for laptop shelf	620 x 270	5	860 903-49
Keyboard tray (attached to the bench top)*	680 x 375 x 106 (outer) 620 x 305 x 90 (inner)	10	925 49 001P
*Suitable also for M/P. TP. TPH and TPP benches			

*Suitable also for WB, TP, TPH and TPB benches.

Holder for Thin Client PC

Name	Size $W \times D \times H$ mm	Max load kg	Code	
Holder for Thin Client PC	250 x 45-65 x 145	5	TCH	
Fixed to keyboard tray 860941-49 or 860942-49.				

LCD monitor holder for perforated panel

Name	Max load kg	Code
LCD monitor holder for perforated panel	10	890715-49
Suitable for VESA 75/100		

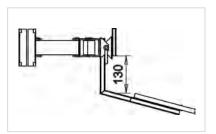
Display bracket for light duty for TED desk

Name	Suitable for	Max load kg	Code
Display bracket for light duty for TED desk	TED	7	TDB-49
Suitable for VESA 75/100			

LCD holder with double arm

Name	Size $W \times D \times H$ mm	Max load kg	Code				
LCD holder with double arm*		15	930 49 002P				
Keyboard tray for LCD holder	480 x 260	5	860 941-49				
Keyboard and mouse tray for LCD holder	620 x 260	5	860 942-49				
Fixed to keyboard tray 860941-49 or 860942-49.							

* Suitable for VESA 75/100



Maximum distance between the LCD holder and keyboard tray



LCD-holder & keyboard tray



Adjustable auxiliary shelf



Laptop/printer shelf with arm



Keyboard tray (attached to the bench top)



Holder for Thin Client PC



LCD monitor holder for perforated panel



Display bracket for light duty



LCD holder with double arm

Equipment tray

Bin shelf

Name

Bin shelf

Bin shelf

Stand for picking bins**

*Space for 15 picking bins 30-1L-4ESD

Name	Size W x D mm	Max load kg	Code
Equipment tray	250 x 250 x 90	10	928 49 001P
Equipment tray	500 x 250 x 125	15	928 49 002P
Equipment tray *	500 x 250 x 125	30	928 49 003P

Size $W \times D mm$

560 x 175 x 125

600 x 220 x 125

560 x 165 x 355

Max load kg

Max load kg

5

Code

928 49 010P

15

15

Code

928 49 005P

928 49 006P

860 113-49



Equipment tray



Bin shelf



Stand for stacking bins

Document holders

Name	Size W x D mm	Max load kg	Code
Document holder A4	290 x 330	5	928 49 008P
Document holder A3	418 x 330	5	928 49 009P

Size W ${\rm x}$ D mm

267 x 305



Document holder

Tool panel



Curved bin rail with arm



Extension for curved bin rail with arm

Bin rails with arms

Tool panel

Tool panel

Name

Name	Size W x D mm	Max load kg	Code
Curved bin rail with arm	770 x 54	15	929 49 002P
Extension for curved bin rail with arm	770 × 54		860 911-49

Rotating tool frame

Name	Size W x D mm $$	Max load kg	Code	
Rotating tool panel frame, height-adjustable arm	513 x 320	15	860 864-49P	
Rotating tool panel frame, double arm	513 x 320	15	880 865-49P	
The rotating tool panel frame can be equipped with perforated panels and tool troughs. The rotating tool				

frame is compatible with all M500 accessories, such as the tool trough and the bin rails.



Rotating tool panel frame with double arm

Rotating tool panel frame with M500 perforated panel, aluminium bin rail M500 and auxiliary steel shelf

Accessories for rotating tool frame

Name	Size W x D mm $$	Max load kg	Code
Perforated panel	470 x 300		860 951-49
Tool trough M500	470 x 150		860 952-49
Bin rail M500	492 x 90	15*	859 150-49
Light bin rail M500	492 x 54	10	860 953-49
Aluminium bin rail M500 for rotating tool panel	486 x 55 x 75	15	BP500C
Auxiliary steel shelf	217 x 330 x 50	3	ASSA4
Auxiliary steel shelf	159 x 254 x 50	2	ASSA5
*Actual bin rail max load 40 kg but with arm 15 kg.			

Replacement arms (spare parts)

Name	Length mm	Max load kg	Code	
Double arm, 40 mm	200+200	10	880 020-49	
Double arm, 60 mm	200+200	15	880 010-49	
Heavy arm, 60 mm	287+221	30	860 993-49	
Height-adjustable arm with gas spring, 60 mm (height adjustment range 165 mm)	375	15	860 985-49	
Height-adjustable profile	55 x 80 x 590	15	860 997-49P	
LCD screen holder for 60 mm double, heavy or height adjustable arms: 860940-49.				

Height-adjustable profile



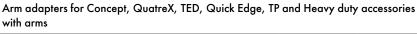
Double arm



Heavy arm



Height-adjustable arm



When a position changes, the height must be adjusted Frequent changes in the working position, such as changing from a sitting position to a standing position, require height-adjustable arm (860 985-49). The height-adjustable profile (860 997-49) can be attached to any rack with arm (such as the PC rack) that is pulled down and lifted back up according to

the working position. The adjustment range is 450 mm.

Profile type	Workbench / trolley model	40 mm arm	60 mm arm	
C-profiles	TPH, TPB	-	E824 081-49	
AL2X aluminium profiles	WB, QuatreX	890 524-49	890 525-49	
Aluminium profiles	WTR	E821 573-49	E821 572-49	
Arm accessories for upright tubes can be used in other profile types with adapters.				



Auxiliary top, fixed brackets

Name	Size W x D mm	Max load kg	Code	Code ESD
Auxiliary top left	400 x 500	40	926 41 001P	926 49 001P
Auxiliary top right	400 x 500	40	926 41 002P	926 49 002P

Bottle holder

Name	Code
Bottle holder (Ø 100) for upright tube	859 063-49

Roll holder for upright tube

Name	Code
Roll holder for upright tube (roll ø height 150 mm, width 320 mm)	860 841-49



Auxiliary top



Bottle holder



Roll holder

Adapter set AS

Name	Suitable for	Code	
Adapter set for perforated upright tubes*	MH / MA / MA2	AS2	
Adapter for perforated upright tubes	MA4	AS4	
The above adapter set/adapters are needed for fixing MH/MA/MA2/MA4 to upright tubes.			

* AS2 is also suitable for TPH/TPB C-profiles.

LCD bracket MH

Name	Max load kg	Suitable for	Code	
LCD bracket MH	15	Upright tubes + AS2	МН	
The quick-release mechanism is equipped with the standard used flat-screen mount 75 x 75 and 100 x 100 for the mounting of all normal flat-screens.				

LCD swivel arm MA

Name	Max load kg	Suitable for	Code	
LCD swivel arm MA	10	Upright tubes + AS2	MA	
T ()			. 75 75 110	. 100

The quick-release mechanism is equipped with the standard flat-screen mount 75 x 75 and 100 x 100 for the mounting of all normal flat-screens. The arm is double articulated, turns through a radius of 180° and will extend between 95-425 mm from the upright.

LCD swivel arm MA2

Name	Max load kg	Suitable for	Code
LCD swivel arm MA2	15	Upright profiles + AS2	MA2

The quick-release mechanism is equipped with the standard, widely used flat-screen mount 75 x 75 and 100×100 for the mounting of all normal flat-screens. The arm is double articulated, turns through a radius of 180° and will extend between 95-425 mm from the upright.

LCD screen holder with height adjustable arm MA4

Name	Max load kg	Suitable for	Code
LCD screen holder MA4	2-7	Upright tubes + AS4	MA4

Highly ergonomic and easily height adjustable monitor arm with a gas spring. Easy mounting of the monitor with a quick-release mechanism, standard flat screen mount 75×75 mm and 100×100 mm for LCD screens. Cable management by cable clips. The double arm turns through a radius of 180 and will extend between 80–500 mm from the upright.





Adapter set AS2

Adapter AS4



LCD bracket MH



LCD swivel arm MA



LCD swivel arm MA2



LCD screen holder MA4

Packing accessories

Shelf for packing material SPM

Size W x D x H mm	Max load kg	Suitable for	Code		
467 x 600 x 32	60	M500	SPM500-49		
717 x 600 x 32	60	M750	SPM750-49		
870 x 600 x 32	60	M900	SPM900-49		
1167 x 600 x 32	60	M1200	SPM1200-49		
1317 x 600 x 32	60	M1350	SPM1350-49		
1467 x 600 x 32	60	M1500	SPM1500-49		
1773 x 600 x 32	60	M1800	SPM1800-49		
		SPM-shelves	SPMH-49		
		SPM-shelves	SPMAF-49		
		SPM-shelves	SPMBS-49		
		SPM-shelves	SPMTQE-49		
8 × 400 × 280		SPM-shelves	PDH600-49		
The shelf does not include fastening parts.					
	W x D x H mm 467 x 600 x 32 717 x 600 x 32 870 x 600 x 32 1167 x 600 x 32 1317 x 600 x 32 1467 x 600 x 32 1467 x 600 x 32 1773 x 600 x 32 90 x 350 x 355 [free 285-465 on lower 8 x 400 x 280	WxDxHmm load kg 467x600x32 60 717x600x32 60 870x600x32 60 1167x600x32 60 1317x600x32 60 1467x600x32 60 90x350x355 (free space 285-465 on lower shelf) 8x400x280	W x D x H mm load kg for 467 x 600 x 32 60 M500 717 x 600 x 32 60 M750 870 x 600 x 32 60 M900 1167 x 600 x 32 60 M1200 1317 x 600 x 32 60 M1500 1467 x 600 x 32 60 M1500 1773 x 600 x 32 60 M1800 90 x 350 x 355 (free space 285-465 on lower shelf) SPM-shelves SPM-shelves SPM-shelves 8 x 400 x 280 SPM-shelves SPM-shelves		

SPM shelves aren't suitable for TED electric desk. Lower shelves for TED on page 41.

Suitability of lower shelves to 750 and 900 mm deep benches

Concept 2000/1800: SPM1500 or smaller Concept 1500: SPM1200 or smaller Concept 1200: SPM900 or smaller Concept 1000: SPM500 QuatreX 2025: SPM1800 or smaller QuatreX 1825: SPM1500 or smaller QuatreX 1525: SPM1200 or smaller QuatreX 1225: SPM900 or smaller QuatreX 1025: SPM750 or smaller

SPM-shelves are fixed to Treston QuatreX with SPMAF-49 brackets.

Roll holders

Name	Max roll length mm	Max load kg	Suitable for	Code
Roll holder set	635	40	M750	890 547-49P
Roll holder set	785	40	M900	890 548-49P
Roll holder set	1080	40	M1200	890 598-49P
Roll holder set	1400	40	M1500	859 041-49P
Roll holder set	1700	40	M1800	859 042-49P
Roll holder set under worktop 1500	1200	40	M1500	859 044-49P
Roll holder set under worktop 1800	1500	40	M1800	859 045-49P
Paper roll dividers (2 pcs) Ø 170 mm				RD25

Packing material holders

Max width of material mm	Suitable for	Code
635	M750	PMH750-49
785	M900	PMH900-49
1080	M1200	PMH1200-49
1200	M1350	PMH1350-49
1400	M1500	PMH1500-49
1700	M1800	PMH1800-49
	material mm 635 785 1080 1200 1400	material mm for 635 M750 785 M900 1080 M1200 1200 M1350 1400 M1500

Handy holder for packing material that can be taken from a roll. Holds material in place during and after cutting. Can hold two different materials at the same time.



Shelf for packing material and brackets for Concept accessory bar



Shelf for packing material, adjustable fastening set under worktop and divider hoops



Shelf for packing material and brackets for upright tube



Shelf for packing material and brackets for Treston Quick Edge



Roll holder set and paper roll divider



Roll holder set under worktop



Packing material holder for upright tubes

Cutting support for packing material holder

Name	Suitable for	Code
Cutting support for packing material holder	PMH750-49	CSM750-49
Cutting support for packing material holder	PMH900-49	CSM900-49
Cutting support for packing material holder	PMH1200-49	CSM1200-49
Cutting support for packing material holder	PMH1350-49	CSM1350-49
Cutting support for packing material holder	PMH1500-49	CSM1500-49
Cutting support for packing material holder	PMH1800-49	CSM1800-49

Pull-out, ergonomic cutting support for packing material. The support helps to cut packing material more easily e.g. with a carpet knife. Attached to the PMH packing material holder. Distance from the upright tube 250-400 mm. Pull-out distance 150 mm.

Pull-out steel shelf for printer

Name	Size W x D x H mm	Max load kg	Suitable for	Code
Pull-out steel shelf for printer	500 x 510 x 515	35	Concept, QuatreX, TP, TPB	PSP50

Suitable for 750 and 900 deep Concept benches.

Printer platform slideable

Name	Size W x D x H mm	Max load kg	Suitable for	Code
Printer platform slideable	315 x 530	30	Concept, QuatreX, TED, TP	859 060-49

Fixed tape dispenser

Name	Suitable for	Code
Fixed tape dispenser	All benches	FTD50
Includes screws to fix the dispenser to ASSA4 (see p	page 72). Max roll Ø 120 m	m and width

Includes screws to fix the dispenser to ASSA4 (see page 72). Max roll @ 120 mm and width 50 mm.

Basic label dispenser

Name	Size $W \times D \times H$ mm	Suitable for	Code			
Basic label dispenser	214 × 128 × 120	All benches	BLD20			
Can be fixed with screws. Max roll Ø 220 mm and width 210 mm.						

Recycling material bin

Name	Size W x D x H mm	Max load kg	Suitable for	Code
Pull-out recycling material bin	286 x 570 x 650	15	Concept, TPB	PRMB3
Recycling material bin	280 x 530 x 585	15	TED	PRMB
Recycling material bin	286 x 570 x 650	15	QuatreX	PRMBQX

Tool tray PTH

Name	Size $W \times D$ mm	Suitable for	Code
Tool tray PTH	1000 x 60	Concept motor benches, QuatreX, TED	PTH100



Cutting support for packing material holder



Pull-out steel shelf for printer



Printer platform slideable



Fixed tape dispenser



Basic label dispenser





PRMB3 PRMB Recycling material bins



TREETOV A

Tool tray PTH

Stacking bins and shelf bins

Another way of ensuring an ergonomic working position and saving space is to use bin rails. The higher the rails are, the further they are from the workstation. To ensure an ergonomic working position, use the extension bracket pair on the higher rails. The bin rails are available in six standard module sizes.

Name	Name Suitable for module		Max load kg	Code
Bin rail M500		492 x 100	50	859 150-49
Light bin rail	M500	492 × 54	10	860 953-49
Bin rail	M750	742 x 100	50	859 151-49
Light bin rail	M750	742 × 54	10	860 955-49
Bin rail	M900	895 x 100	50	859 152-49
Light bin rail	M900	895 x 54	10	860 956-49
Bin rail	M1000	967 x 100	50	859 156-49
Bin rail	M1200	1167 x 100	50	859 157-49
Bin rail	M1350	1343 x 100	50	859 153-49
Bin rail	M1500	1493 x 100	50	859 154-49
Bin rail	M1800	1799 x 100	50	859 155-49
Extension bracket	pair	60	50	860 919-49
Aluminium bin rail	M500	486 x 55 x 75	40	BP500C
Aluminium bin rail	M750	736 x 55 x 75	40	BP750C
Aluminium bin rail	M900	889 x 55 x 75	40	BP900C
Aluminium bin rail	M1350	1320 x 55 x 75	40	BP1350C
Aluminium bin rail M1500		1486 x 55 x 75	40	BP1500C
Aluminium bin rail M1800		1792 x 55 x 75	40	BP1800C
Auxiliary steel shelf		217 x 330 x 50	3	ASSA4
Auxiliary steel shel	f	159 x 254 x 50	2	ASSA5
Light bin rail is reco	ommended or	nly for the small stad	cking bins.	





Bin rail with stacking bins.



Light bin rail with stacking bins.



Aluminium bin rail BP and ASSA4



Stacking bins						Labels a	nd cross div	iders			
No.	Capacity I	Outer dims W x D x H mm	Inner dims W x D x H mm	Pack pcs	Code.* blue	Code.* red	Code.* ESD black	Labels + shields	Pack min. order	Cross divider	Pack pcs
1.	0,6	105 x 165 x 75	90 x 105 x 65	60	1015-6	1015-5	1015-4 ESD	E-10	60		
2.	2,7	149 x 250 x 130	125 x 185 x 115	30	1525-6	1525-5	1525-4 ESD	E-15	30	V-14	30
3.	5,0	186 x 300 x 156	155 x 230 x 140	24	1930-6	1930-5	1930-4 ESD	E-20	24	V-19	24
4.	7,2	186 x 400 x 156	155 x 330 x 140	24	1940-6	1940-5	1940-4 ESD	E-20	24	V-19	24
5.	1,1	99 x 160 x 70	85 x 100 x 62	60	30-1L-6		30-1L-4 ESD				
6.	2,2	198 x 160 x 70	175 x 100 x 62	30	30-2L-6		30-2L-4 ESD				
7.	2,2	198 x 160 x 70	175 x 100 x 62 (2 fixed length dividers)	30	30-23L-6		30-23L-4 ESD				

Fixing stacking bins on the bin rail

Bin rail	M500	M750	M900	M1350	M1500	M1800	Curved bin rail
1015	4	7	8	12	14	17	
1525	3	5	6	9	10	12	
1930 & 1940	2	4	4	7	8	9	
30-1L	5	7	9	13	15	17	5
30-2L & 30-23L	2	3	4	7	7	9	



No. Capacity I	Outer dims W x D x H mm	Inner dims W x D x H mm	Pack pcs	Code* blue	Code.* red	Code.* ESD black	Code*	Number/bin
1. 1,9	92 × 400 × 82	75 x 357 x 70	30	4010-6	4010-5	4010-4 ESD	D-10	6
2. 2,4	92 × 500 × 82	75 x 457 x 70	30	5010-6	5010-5	5010-4 ESD	D-10	8
3. 4,2	186 x 400 x 82	167 x 357 x 70	15	4020-6	4020-5	4020-4 ESD	D-20	6
4. 5,3	186 x 500 x 82	167 x 457 x 70	15	5020-6	5020-5	5020-4 ESD	D-20	8
5. 6,5	186 x 600 x 82	167 x 557 x 70	15	6020-6	6020-5	6020-4 ESD	D-20	10

Sustainable wood-based bioplastic shelf bins on page 199.

Other supplies

Name	Description	Size W x D x Hmm	Code
Stacking bin set	Four bins made of blue polypropylene (PP).	2 pcs 230 x 155 x 140	SBS4
		2 pcs 185 x 125 x 115	
Tool holder box	With two blue plastic bins type 3020.	400 x 300 x 150	PPH TXL



Stacking bin set



Tool holder box

Entire bin selection on page 197.


Perforated panels

Name	Module	Size W x H mm	Code
Perforated back panel	M500	468 x 389	861 501-49
Perforated back panel	M750	718 x 194	861 510-07
Perforated back panel	M750	718 x 389	861 511-49
Perforated back panel	M750	718×612	861 512-07/-49
Perforated back panel, insulated	M750	718×612	861 701-07/-49
Perforated back panel	M750	718 x 1003	861 514-07/-49
Perforated back panel	M900	871 x 389	861 516-49
Perforated back panel	M900	871×612	861 517-07/49
Perforated back panel	M900	871 x 1003	861 519-07/49
Perforated back panel	M1000	968 x 389	861 532-49
Perforated back panel	M1000	968 x 612	861 538-07/49
Perforated back panel	M1000	968 x 1003	861 535-07
Perforated back panel	M1200	1168 x 389	861 533-49
Perforated back panel	M1350	1318 x 389	861 521-49
Perforated back panel	M1500	1474 x 389	861 526-49
Perforated back panel	M1800	1774 x 389	861 531-49
Fastened to the upright tubes (see p	oage 61).		

Auxiliary steel shelf for perforated panel

Size W x D x H	mm Suitable for	Code
159 x 243 x 56	b Perforated panel	ASSA5PP
Auxiliary steel sł	nelf for A5 documents, tape dispenser o	or handheld scanner. Attached to

Auxiliary steel shelt for AD documents, tape dispenser or handheld scanner. Attached to the perforated panel.



Panel hooks from page 184.



Auxiliary steel shelf for perforated panel

Small storage solutions

Perforated tool cabinet

Name	Module size	Size W x D x H mm	Max load kg	Code
Perforated tool cabinet, blue	M500	470 x 250 x 600	20	854 039-07
Perforated tool cabinet, blue	M750	720 x 255 x 900	60	852 629-07
Shelf for M750 perforated tool cabinet		715 x 175 x 15	10	836 273-49





Perforated tool cabinet M500

Perforated tool cabinet M750



Sliding door cabinet







Personal safety equipment cabinet



Sliding door cabinet

File cabinet

Shelf + brackets

File cabinet with two shelves

Name	Module size	Size W x D x H mm	Max load kg	Code
Sliding door cabinet	M750	720 x 370 x 400	40	860 970-49

Size

 $\mathsf{W} \times \mathsf{D} \times \mathsf{H} \mathsf{\,mm}$

712 x 296 x 26

720 x 330 x 900 60

Max

load kg

Code

860 980-49

860 929-49

Module

M750

size

Personal safety equipment cabinet					
Name	Module size	Size W x D x H mm	Max load kg	Code	
Personal safety equipment cabinet	M750	720 x 330 x 900	60	860 987-07	

PC/folder box

Name	Size $W \times D \times H$ mm	Max load kg	Code
PC/folder box, fitted to the upright tubes	130 x 290 x 330	5	860 983-49

PC/folder box

CPU cabinets and holders

1. CPU/printer holder, bar clamp

Size W x D x H mm	Max load kg	Suitable for	Code
>150 x 500 x 85	20	Concept with accessory bar	860 551-49



3

4

2

2. CPU holder

Size W x D x H mm	Max load kg	Suitable for	Code
180-225 x 450 x 50	20	Concept (allen key and hand crank)	860 552-49

3. CPU holder

Size W x D x H mm	Max load kg	Suitable for	Code
180-225 x 450 x 50	20	Concept motor	860 740-49

4. CPU holder

5. CPU holder

 $W \times D \times H mm$

180-225 x 450 x 50

Size

Size W x D x H mm	Max load kg	Suitable for	Code
180-225 x 450 x 50	20	TP upright frame	860 553-49

Suitable for

TP, TPH

Max

20

load kg



6. PC stand CPU

Width	Height	Suitable for	Code
130-240 mm	39-500 mm	Concept (depth 750/900 mm),	CPU
340-460 mm	180-285 mm	QuatreX, TED, TP, TPH	
	al e l l		





Code

854 440-49

Cable management

Cable ducts

Name	Size W ${\rm x}{\rm H}{\rm mm}$	Suitable for module	Code
Cable duct	467 x 360	M500	860 808-49
Cable duct	717 x 360	M750	860 044-49
Cable duct	870 x 360	M900	860 045-49
Suitable only for Concept bench. Fitted to upright tube.			

Cable ducts hide the untidy cables from other equipment. This makes it easy to keep the back of the workstation and its surroundings tidy.



Hide wires and cables with a cable duct.

Horizontal cable troughs

Name	Size W x D x H mm	Suitable for module	Code
Horizontal cable trough	737 x 97 x 45	M750	854 553-49
Horizontal cable trough	890 x 97 x 45	M900	854 554-49
Horizontal cable trough	1187 x 97 x 45	M1200	854 555-49
Horizontal cable trough	1337 x 97 x 45	M1350	890 551-49
Horizontal cable trough	1487 x 97 x 45	M1500	854 556-49
Horizontal cable trough	1793 x 97 x 45	M1800	854 557-49
Horizontal troughs offective	v concoal the cable	s without prov	onting

Horizontal troughs effectively conceal the cables, without preventing maintenance access.



Fitted to upright tubes, the horizontal cable trough enables cables to be hidden at the top of the workstation.



Name	Size W x D x H mm	Code		
Vertical cable trough	52 x 62 x 1360	861 130-49		
The vertical cable trough is fitted on the side of the upright tube.				

Treston Cable Tidy

CC cable clip set CC5

Cable clip set (incl. 5 pcs)

Name

Name	Size W x D x H mm	Suitability	Code	
Treston Cable Tidy	800 x 62 x 100	TED	TCT-49	
Treston cable tidy hides the cables below the worktop.				

Suitable for

Upright tubes

For easy cable management, suitable for up to five cables.



Vertical cable trough

Treston Cable Tidy for TED



CC cable clip set CC5

Code

CC5

Footrests

Footrest, floor, height adjustable

Footrest, floor, with gas action

Height

90-280

Height

90-260

Footrest, floor

Size $W \times D$ mm

550 x 350

Size W x D mm	Height	Tilting	Suitable for	Code ESD
550 × 350	100	5-30°	All benches	860 947-49

Tilting

5-30°

Tilting

5-30°

Suitable for

All benches

Suitable for

All benches

Code ESD

Code ESD

860 224-49

860 137-49







Footrest, floor, height adjustable

Footrest, bar

Size $W \times D \ mm$

550 x 350

Size W x D mm	Height	Tilting	Suitable for	Code ESD
550 x 350	90-280	5-30°	Concept	860 136-49



Footrest, floor, with gas action



Footrest, bar



Footrest, bar, with gas action

Footrest, bar, with gas action

Size W x D mm	Height	Tilting	Suitable for	Code ESD
550 x 350	90-260	5-30°	Concept	860 196-49

Accessory bars

Name	Bench frame width mm	Depth adjustment mm	Code
Accessory bar Concept	1000	-	860 084-49
Accessory bar Concept	1200	-	860 085-49
Accessory bar Concept	1500	150	860 088-49
Accessory bar Concept	1500	-	860 086-49
Accessory bar Concept	1800	150	860 089-49
Accessory bar Concept	1800	-	860 083-49
Accessory bar Concept	2000	150	860 090-49
The measure is a set by the set of the set o	· · · · · ·	≏DUI/ ·	т

The accessory bar can be used to fix a footrest or a CPU/printer holder. The accessory bar is included with the hand crank and motor adjustable Concept benches.

Accessories for WB and Treston QuatreX

Upright profiles for WB

Size W x H mm	Suitable for	Code	Code ESD
1063 x 900	WB811	AL2X110 W	AL2X110 W
1489 x 900	WB815	AL2X150 W	AL2X150 W
1789 x 900	WB818	AL2X180 W	AL2X180 W
	g accessories to WB b 'ith 3 cable clips (CC8		

Upright profiles for Treston QuatreX

Size W x H mm	Suitable for bench widths	Code	Code ESD
1060 x 1200	1025*, 1225	AL2X110QX	AL2X110QX
1489 x 1200	1525	AL2X150QX	AL2X150QX
1789 x 1200	1825, 2025	AL2X180QX	AL2X180QX

Needed for mounting aluminium accessories to the Treston QuatreX bench. Includes 2 vertical and 1 horizontal profile. With 3 cable clips (CC8). Load capacity 150 kg/AL2X.

*without horizontal profile

Accessory frame AKK

Size W x D mm	Suitable for	Code	Code ESD	
730 × 540	AL2X110 W/QX	AKK70	AKK70	
	AL2X150 W/QX			
	AL2X180 W/QX			
690 x 500 + 690 x 500	AL2X150 W/QX	AKK150	AKK150	
690 x 500 + 990 x 500	AL2X180 W/QX	AKK180	AKK180	
Divides the space between the upright profiles into 2 modules. AKK frame				

includes 1 vertical and 1 horizontal profile. Useable height 500 mm.

Support bracket HSB

Length mm	Suitable for	Code	Code ESD	
1073	AL2X110 W/QX	HSB110	HSB110	
1500	AL2X150 W/QX	HSB150	HSB150	
1800	AL2X180 W/QX	HSB180	HSB180	
Support bracket of steel for suspending power tools and lighting units. Mount on upright profiles.				


Cable tidy WBCT

Size $W \times D \times H$ mm	Suitable for	Code	Code ESD
948 x 64 x 204	WB811	WBCT110	WBCT110
1375 x 64 x 204	WB815	WBCT150	WBCT150
1675 x 64 x 204	WB818	WBCT180	WBCT180
	14/		VALDOT VILVALD


Mount on leg frame. We recommend using the cable tidy WBCT with WB Allen-key adjustable benches. The cable tidy is standard equipment on WB C and WB EL models.

Shelf ALH

Size W x D mm	Suitable for	Code	Code ESD	
1073 x 310	AL2X110 W/QX , combination AL2X180 W/QX + AKK180	ALH110	ALH110 ESD	
1500 x 310	AL2X150 W/QX	ALH150	ALH150 ESD	
1800 x 310	AL2X180 W/QX	ALH180	ALH180 ESD	
Height adjustable shelf. 25 mm laminated particle board. Load capacity 50 kg. Mount on upright profiles.				



Upright profiles AL2X / AL2XQX



Accessory frame AKK



Support bracket HSB



Cable tidy WBCT





Lower shelf AT

Size W x D mm	Max load kg	Suitable for	Code	Code ESD
828 x 400	50	WB811	AT110 WB	AT110 WB ESD
1255 x 400	50	WB815	AT150 WB	AT150 WB ESD
1555 x 400	50	WB818	AT180 WB	AT180 WB ESD
Height adjustable lower shelf, 25 mm laminated particle board. Mount				

between the legs.

Divider hoops PDH

Height mm	Suitable for	Code	Code ESD		
400	ALH	PDH	PDH		
Used in combination with shelf ALH. Comes in sets of 5.					

Backstop LIST

Size W x D x H mm	Suitable for	Code ESD
1400 x 52 x 27	ALH150, ALH 150 ESD, AT150 WB, AT150 WB ESD	LIST150
1700 x 52 x 27	ALH180, ALH180 ESD, AT180 WB, AT180 WB ESD	LIST180

Prevents items from falling off the shelf. Can be fixed on the lower shelf AT or on the shelf ALH.



Lower shelf AT



Divider hoops PDH



Backstop LIST

Adjustable shelf ASH

Size $W \times D$ mm	Suitable for	Code	Code ESD
660 x 400	AKK70, AKK150, AKK180	ASH70	ASH70 ESD
960 x 400	AKK180, AL2X110 W/QX	ASH100	ASH100 ESD

Continuous adjustment for depth, height and angle. Shelf of 25 mm laminated particle board. Lipped front edge. Load capacity 35 kg static load. Mount on accessory frame AKK.

Swivel arm with tray AKV				
Size W x D mm	Suitable for	Code	Code ESD	
460 x 210 (tray)	AL2X upright profiles	AKV400	AKV400 ESD	
Angle adjustable steel tray with swivel radius of 360°. Length of swivel arm 590 mm. Max. load 15 kg.				

Keyboard shelf WKA

Size W x D mm	Suitable for	Code	Code ESD	
500 x 220 (shelf)	AL2X upright profiles	WKA	WKA ESD	
Keyboard shelf with swivel arm. Epoxy powder coated steel. Load capacity 15 kg. Arm length 220 mm.				



Adjustable shelf ASH



Swivel arm with tray AKV



Keyboard shelf WKA

Component rack EPL

Size W x D x H mm	Suitable for	Shelves number	Code ESD
455 x 200 x 290	AKV	3	EPL12 ESD

Rack with three fixed shelves. Semiconductive epoxy powder coated steel in light grey (RAL 7035). Bins ordered separately, page 50. Component rack holds: 12 stacking bins 1015-4ESD **or** 12 picking bins 30-1L-4ESD **or** 6 picking bins 30-2L-4ESD **or** 6 picking bins 30-23L-4ESD.



Component rack EPL

Document stand WDA

Size W x H mm	Suitable for	Code	Code ESD		
440 × 300	AL2X upright profiles	WDA	WDA ESD		
Document stand A3 with swivel arm. Epoxy powder coated steel: light arev.					

Arm length 220 mm. Tilt 75°.



Document stand WDA

Perforated panel ARL

Size W x H mm	Suitable for	Code	Code ESD	
668 x 500	AKK70, AKK150	ARL70	ARL70	
968 x 500	AKK180, AL2X110 W/QX	ARL100	ARL100	
Mount on accessory frame AKK. The size of the perforation is 9 x 9 mm, center to center 38 mm.				

Perforated panel ARL

Auxiliary steel shelf for perforated panel

Size $W \times D \times H$ mm	Suitable for	Code	
159 x 243 x 56	Perforated panel ARL	ASSA5PP	
Auxiliary steel shelf for A5 documents, tape dispenser or handheld scanner. Attached to the perforated panel.			



Auxiliary steel shelf for perforated panel



Bin profile BP



Auxiliary steel shelf ASSA4

Bin profile BP

Length mm	Suitable for	Code	Code ESD
685	AKK 70, AKK150, AKK180	BP70	BP70 ESD
985	AKK180, AL2X110 W/QX	BP100	BP100 ESD
Aluminium profile for stacking and picking bins. Mount on accessory frame AKK.			

Auxiliary steel shelf ASSA

Size $W \times D \times H$ mm	Suitable for	Code	
217 x 330 x 50	BP	ASSA4	
159 x 254 x 50	BP	ASSA5	
Shelf for A4/A5 paper and tape dispensers (max 2 pcs per shelf). Mounted			

on bin profile. Max load 3 kg.

Recycling material bin PRMB

Size W x D x H mm	Suitable for	Code
282 x 590 x 600	WB, TP, TPH, TPB, TED	PRMB
The 60 ltr bin with steel brac positioned on either side of	kets has a maximum load of 15 kg c he bench.	and can be
282 x 590 x 650	WB, Concept, TP, TPH, TPB	PRMB3
This pull-out model with stee load 15 kg.	l rails is fixed under the worktop. Bin	60 ltr. Max
286 x 570 x 650	QuatreX	PRMBQX

The 60 ltr bin with steel brackets has a maximum load of 15 kg and can be positioned on either side of the bench.

Tool tray PTH

Size W x D mm	Suitable for	Code
1000 x 60	WB, QuatreX, TED, Concept motor benches	PTH100
The teal terms and a set of a set		

The tool tray guarantees a clean working space, while tools are close to hand.

Tool holder box PPH

Size $W \times D \times H$ mm	Suitable for	Code
400 x 300 x 140	WB, TP, TPH, Concept, TPB, TED	PPH TXL
PPH TXL with two blue plastic	: bins type 3020.	

Bottle holder CH

Size $W \times D \times H$ mm	Ømm	Suitable for	Code
110 x 105 x 120	80	AL2X upright profiles	СН
Practical holder for bottle or cup. Made of black polypropylene.			

Cable clip set CC

Set	Suitable for	Code	Code ESD
5 pieces	AL2X upright profiles	CC8	CC8
The cable clip set will hold cables etc. securely and neatly in place along the bench frame. The clips locate in the 8 mm profile slot.			

Power rails

Description	Length	Code		
3 sockets + 2 x USB	331	TPR3-001		
6 sockets + switch + 2 x USB	468	TPR4-001		
6 sockets + switch + 2 x USB + 2 x CAT6A	468	TPR4-003		
4 sockets + switch + fault current protection	468	TPR4-004		
6 sockets + switch	468	TPR4-005		
5 sockets + switch + 2 x USB	683	TPR7-001		
5 sockets + switch + 2 x USB + 2 x CAT6A	683	TPR7-003		
4 sockets + switch + fault current protection + $2 \times USB$	683	TPR7-008		
10 sockets + switch	683	TPR7-038		
6 sockets + switch + 2 x USB	836	TPR9-001		
6 sockets + switch + 2 x USB + 2 x CAT6A	836	TPR9-003		
6 sockets + switch + fault current protection + 2 x USB	836	TPR9-010		
6 sockets + switch + 2 x USB	1400	TPR14-001		
6 sockets + switch + fault current protection + 2 x USB	1400	TPR14-010		
6 sockets + switch + 2 x USB	1700	TPR17-001		
6 sockets + switch + fault current protection + 2 x USB	1700	TPR17-010		
More information and images on power rails on page 90.				





PRMB

Recycling material bins



Tool tray PTH





Tool holder box PPH

Bottle holder CH



Cable clip set CC



Power rails

PC stand CPU

Width mm	Height mm	Suitable for	Code
130-240	395-500	WB, QuatreX, TED, TP, TPH, Concept (depth 750/900 mm),	CPU
340-460	180-285	SAP, WTR and Concept trolleys	
A 1			. I

An adjustable holder for either vertical or horizontal CPU, to mount underneath the table worktop.

LCD bracket MH

Max load kg	Suitable for	Code	
15	AL2X upright profiles	MH	
The quick-release mechanism is equipped with the standard used flat-screen mount 75×75 and 100×100 for the mounting of all normal flat-screens.			

LCD swivel arm MA

Max load kg	Suitable for	Code
10	AL2X upright profiles	MA

The quick-release mechanism is equipped with the standard flat-screen mount 75 x 75 and 100 x 100 for the mounting of all normal flat-screens. The arm is double articulated, turns through a radius of 180° and will extend between 95-425 mm from the upright.

LCD swivel arm MA2

Max load kg	Suitable for	Code
15	AL2X upright profiles	MA2

The quick-release mechanism is equipped with the standard, widely used flatscreen mount 75×75 and 100×100 for the mounting of all normal flat-screens. The arm is double articulated, turns through a radius of 180° and will extend between 95-425 mm from the upright.

LCD screen holder with height adjustable arm MA4

Max load kg	Suitable for	Code
2-7 kg	AL2X upright profiles	MA4
1. I.I	· · · · · · · · · · · · · · · · · · ·	

Highly ergonomic and easily height adjustable monitor arm with a gas spring. Easy mounting of the monitor with a quick-release mechanism, standard flat screen mount 75×75 mm and 100 x100 mm for LCD screens. Cable management by cable clips. The double arm turns through a radius of 180 and will extend between 80–500 mm from the upright.

Tablet bracket MY	
Suitable for	

Suitable for	Code
MH, MA or MA2	MY
For 7-10" tablets. Requires either an MH, MA or MA2 swivel arm.	



PC stand CPU





LCD bracket MH

LCD swivel arm MA



LCD swivel arm MA2



LCD screen holder MA4



Tablet bracket MY

Arm adapters for Concept, QuatreX, TED, Quick Edge, TP and Heavy duty accessories with arms

Profile type	Workbench / trolley model	40 mm arm	60 mm arm
C-profiles	ТРН, ТРВ	-	E824 081-49
AL2X aluminium profiles	WB, QuatreX	890 524-49	890 525-49
Aluminium profiles	WTR	E821 573-49	E821 572-49



Accessories for TPH and TPB

Tool and lighting support KT

	Size W x D mm	Suitable for	Code	Code ESD
	1200 x 600	TPH712	KT120	KT120
	1500 x 600	TPH715/915 and TPB915	KT150	KT150
	1800 x 600	TPH718/918 and TPB918	KT180	KT180
Extra C-profile	1500	KT150	SPR150	SPR150
Extra C-profile	1800	KT180	SPR180	SPR180
For suspending power tools and lighting units. Includes one C-profile bar with				

sliding hook.

High upright profile pair HKCP

Height mm	Suitable for	Code	Code ESD
1470	TPH/TPB	HKCP147	HKCP147
High upright pro	ofile pair provides more s	pace for TPH acces	sories

Cable tidy TPHCT

-			
Size $W \times D \times H$ mm	Suitable for	Code	Code ESD
1115 x 45 x 205	TPH712	TPHCT120	TPHCT120
1415 x 45 x 205	TPH715/915	TPHCT150	TPHCT150
1715 x 45 x 205	TPH718/918	TPHCT180	TPHCT180
Mounted between C-profiles below worktop. Of perforated epoxy powder coated steel.			

Metal shelf TH

Size W x D mm	Max load kg	Suitable for	Code	Code ESD
1119 x 145	30	TPH712	TH120	TH120 ESD
1419 x 145	30	TPH715/915, TPB915	TH150	TH150 ESD
1719 x 145	30	TPH718/918, TPB918	TH180	TH180 ESD
Adjustment for a	denth heigh	it and anale. For sta	cking and pi	cking bins Logd

Adjustment for depth, height and angle. For stacking and picking bins. Load capacity 30 kg.

Auxiliary shelf SH

Size W x D mm	Max load kg	Suitable for	Code	Code ESD
1200 x 310	50	TPH712	SH120	SH120 ESD
1500 x 310	50	TPH715/915	SH150	SH150 ESD
1800 x 310	50	TPH718/918	SH180	SH180 ESD
Height adjustable shelf. 25 mm laminated chipboard.				

Heighi dajusidble sheli. 25 mm idminaled chipbod

Divider hoops PDH

Height mm	Suitable for	Code	Code ESD	
400	SH shelf	PDH	PDH	
Used in combination with shelf SH. Comes in sets of 5.				



Tool and lighting support KT



High upright profile pair HKCP



Cable tidy TPHCT



Metal shelf TH



Auxiliary shelf SH



Divider hoops PDH

Backstop LIST

Size W x D x H mm	Suitable for	Code ESD
1400 x 52 x 27	AT 150TPH, SH150	LIST150
1700 x 52 x 27	AT 180TPH, SH180	LIST180
Prevents items from falling	ng off the shelf.	

Bin profile BP

Width mm	Max load kg	Suitable for	Code	Code ESD
profile 1115	15	TPH712	BP120	BP120 ESD
profile 1415	15	TPH715/915, TPB915	BP150	BP150 ESD
profile 1715	15	TPH718/918, TPB918	BP180	BP180 ESD
Aluminium profile for stacking and picking bins.				

Backstop LIST



Bin profile BP



Auxiliary steel shelf ASSA



Stacking bin set SBS4



Swivel arm with tray CKV



Component rack EPL, swivel arm with tray CKV and bins

Auxiliary steel shelf ASSA

Size $W \times D \times H$ mm	Suitable for	Code		
217 x 330 x 50	BP	ASSA4		
159 x 254 x 50	BP	ASSA5		
Shelf for A4/A5 paper and tape dispensers (max 2 pcs per shelf). Mounted on bin profile. Max load 3 kg.				

Stacking bin set SBS4

0		
Size W x D x Hmm	Suitable for	Code
2 pcs 230 x 155 x 140 2 pcs 185 x 125 x 115	BP	SBS4
Four bins made of blue poly	ypropylene (PP).	

Swivel arm with tray CKV

Size W x D mm	Max load kg	Suitable for	Code	Code ESD
Tray 460 x 210	15	TPH/TPB	CKV400	CKV400 ESD
Angle adjustable steel tray with swivel radius of 360°. Max. load 15 kg.				

Component rack EPL

Size W x D x H mm	Suitable for	Shelves number	Code ESD	
455 x 200 x 290	CKV	3	EPL12 ESD	
Pack with three fixed shelves. Of semiconductive aperation powder control steel				

Rack with three fixed shelves. Of semiconductive epoxy powder coated steel in light grey (RAL 7035).

Perforated panel RL

Size W x H mm	Suitable for	Code	Code ESD
1115 x 750	TPH712	RL120	RL120
1415×750	TPH715/915	RL150	RL150
1715 x 750	TPH718/918	RL180	RL180
Connector set for RL perforated panels	TPH	RK 1	RK1

Robust, perforated steel panel. 9 mm perforations at 38 mm centres. Mount on TPH-benches with connectors RK 1. Can also be attached to a wall with screws (included).

Auxiliary steel shelf for	r perforated panel
---------------------------	--------------------

Size $W \times D \times H$ mm	Suitable for	Code		
159 x 243 x 56	Perforated panel RL	ASSA5PP		
Auxiliary steel shelf for A5 documents, tape dispenser or handheld scanner. Attached to the perforated panel.				

Tool holder box PPH

Size W x D x H mm	Suitable for	Code	
400 x 300 x 140	All benches	PPH TXL	
PPH TXL with two blue plastic bins type 3020.			

Recycling material bin PRMB

Size $W \times D \times H$ mm	Suitable for	Code		
530 x 280 x 585	WB, TP, TPH, TPB, TED benches	PRMB		
The 60 ltr bin with steel brackets has a maximum load of 15 kg and can be				

positioned on either side or rear of the bench.

Recycling material bin PRMB3

Size $W \times D \times H$ mm	Suitable for	Code		
286 x 570 x 650	WB, Concept, TP, TPH and TPB	PRMB3		
This pull-out model with steel rails is fixed under the worktop. Bin 60 ltr. Max load 15 kg.				

Pull-out steel shelf for printer

Size W x D x H mm	Max load kg	Suitable for	Code		
500 x 510 x 515	35	Concept ,TPB	PSP50		
Suitable for 750 and 900 deep Concept benches.					

CPU holder

Size $W \times D \times H$ mm	Max load kg	Suitable for	Code
180-225 x 450 x 50	20	TP/TPH	854 440-49

Cable clip set CC

Set	Max load kg	Suitable for	Code	Code ESD	
5 pcs/set 15 TPH/TPB CC12 CC 12					
The cable clip set will hold cables etc. securely and neatly in place along the bench frame. The clips locate in the 12 mm profile slot.					



Perforated panel RL



Auxiliary steel shelf for perforated panel



Tool holder box PPH





Recycling material bin PRMB

Recycling material bin PRMB3



Pull-out steel shelf for printer



CPU holder



LCD bracket MH

15 TPH /TPR+ AS2 MAH	Max load kg	Suitable for	Code
15 IIII/IID+A32 IVII	15	TPH/TPB+ AS2	MH

The quick-release mechanism is equipped with the standard used flat-screen mount 75×75 and 100×100 for the mounting of all normal flat-screens. Adapter set AS2 is needed for mounting LCD bracket MH to TPH benches, ordered separately.

LCD swivel arm MA

Max load kg	Suitable for	Code
10	TPH/TPB+ AS2	MA

The quick-release mechanism is equipped with the standard flat-screen mount 75×75 and 100×100 for the mounting of all normal flat-screens. The arm is double articulated, turns through a radius of 180° and will extend between 95-425 mm from the upright. Adapter set AS2 is needed for mounting LCD swivel arm MA to TPH benches, ordered separately.

LCD swivel arm MA2

Max load kg	Suitable for	Code
15	TPH/TPB+ AS2	MA2

The quick-release mechanism is equipped with the standard, widely used flat-screen mount 75 x 75 and 100 x 100 for the mounting of all normal flatscreens. The arm is double articulated, turns through a radius of 180° and will extend between 95-425 mm from the upright. Adapter set AS2 is needed for mounting LCD swivel arm MA2 to TPH benches, ordered separately.

LCD screen holder with height adjustable arm MA4

Max load kg	Suitable for	Code
2-7	TPH/TPB + AS4C	MA4
1.6.11		

Highly ergonomic and easily height adjustable monitor arm with a gas spring. Easy mounting of the monitor with a quick-release mechanism, standard flat screen mount 75×75 and 100×100 for LCD screens. Cable management by cable clips. The double arm turns through a radius of 180 and will extend between 80-500 mm from the upright. Adapter AS4C is needed for mounting LCD swivel arm MA4 to TPH/TPB benches, ordered separately.

Adapter set AS

Suitable for	Code
MH / MA / MA2	AS2
MA4	AS4C

The above adapter sets / adapters are needed for fixing MH/MA/MA2/ MA4 arms to the TPH/TPB C-profiles

Tablet bracket MY

Suitable for	Code
MH, MA or MA2	MY
For 7-10" tablets. Requires either an MH, MA or MA2 swivel arm.	



LCD bracket MH



LCD swivel arm MA



LCD swivel arm MA2



LCD screen holder MA4





Adapter set AS2

Adapter AS4C



Tablet bracket MY

Power rails

Description	Length	Code
3 sockets + 2 x USB	331	TPR3-001
6 sockets + switch + 2 x USB	468	TPR4-001
6 sockets + switch + 2 x USB + 2 x CAT6A	468	TPR4-003
4 sockets + switch + fault current protection	468	TPR4-004
6 sockets + switch	468	TPR4-005
5 sockets + switch + 2 x USB	683	TPR7-001
5 sockets + switch + 2 x USB + 2 x CAT6A	683	TPR7-003
4 sockets + switch + fault current protection + 2 x USB	683	TPR7-008
10 sockets + switch	683	TPR7-038
6 sockets + switch + 2 x USB	836	TPR9-001
6 sockets + switch + 2 x USB + 2 x CAT6A	836	TPR9-003
6 sockets + switch + fault current protection + 2 x USB	836	TPR9-010
6 sockets + switch + 2 x USB	1400	TPR14-001
6 sockets + switch + fault current protection + 2 x USB	1400	TPR14-010
6 sockets + switch + 2 x USB	1700	TPR17-001
6 sockets + switch + fault current protection + 2 x USB	1700	TPR17-010
	~ ~	

More information and images on power rails on page 90.

Shelf for packing material SPM

Size W x D x H mm	Max load kg	Code
467 x 600 x 32	60	SPM 500-49
717 x 600 x 32	60	SPM750-49
870 x 600 x 32	60	SPM900-49
1167 x 600 x 32	60	SPM1200-49
1317 x 600 x 32	60	SPM1350-49
1467 x 600 x 32	60	SPM 1500-49
1773 x 600 x 32	60	SPM1800-49
The shalf dees not inclus	la fastanina parts	

The shelf does not include fastening parts.

Adjustable fastening set under worktop

Size W x D x H mm	Suitable for	Code
90 x 350 x 355	SPM-shelves	SPMAF-49
Free space 285-465 mm on lowe	er shelf.	

Divider hoops set (4 pcs)

Size W x D x H mm	Suitable for	Code
8 × 400 × 280	SPM-shelves	PDH600-49

Fixed tape dispenser

Suitable for	Code
Concept, TPB, TED	FTD50
Includes screws to fix the dispenser to ASSA4 (see mm and width 50 mm.	e page 58). Max roll Ø 120

Basic label dispenser

Size W x D x H mm	Suitable for	Code
214 × 128 × 120	Concept, TPB, TED	BLD20
Can be fixed with screws. Max roll Ø 220 mm and width 210 mm.		



Power rails



Shelf for packing material, adjustable fastening set under worktop and divider hoops



Adjustable fastening set under worktop





Fixed tape dispenser

Basic label dispenser

+

Additional packing accessories on page 70.

Accessories that suit all benches

Note! Not suitable for Quick Edge

Equipment tray with bench top fixing

Size W x D x H mm	Max load kg	Suitable for	Code
250 x 250 x 90	5	all benches	860 885-49

Document holder A4 with bench top fixing	

Size W x D x H mm	Max load kg	Suitable for	Code
290 x 330	5	all benches	860 882-49

Tool panel with bench top fixing

Size W x D x H mm	Max load kg	Suitable for	Code
267 x 305	5	all benches	860 883-49

Bin rail with bench top fixing

Size $W \times D \times H$ mm	Max load kg	Suitable for	Code
315 × 72	5	all benches	860 884-49

Light arm, bench top fixing

Size $W \times D \times H$ mm	Max load kg	Suitable for	Code
200	5	all benches	860 990-49

Bag holder for bench top lower edge		
	Suitable for	Code
	all benches	860 840-49

Keyboard tray NT

Size W x D x H mm	Suitable for	Code
525 x 399 x 133 (outer)	WB and TP/TPH benches,	NT 500 ESD
500 x 250 x 110 (inner)	SAP/WTR trolleys	

Recycling material bin PRMB3 with steel rails

Size $W \times D \times H$ mm	Suitable for	Code
282 x 590 x 650	WB, Concept, TP, TPH and TPB	PRMB3

Tool holder box PPH

Size W x D x H mm	Suitable for	Code
400 x 300 x 140	all benches	PPH TXL

Keyboard tray (attached to the bench top)

Size $W \times D \times H$ mm	Max load kg	Suitable for	Code
680 x 375 x 106 (outer)	10	all benches	925 49 001 P
620 x 305 x 90 (inner)			



Equipment tray



Document holder



Tool panel



Bin rail



Light arm



Bag holder



Keyboard tray NT



Tool holder box PPH



Recycling material bin PRMB3



Keyboard tray (attached to the bench top)

ESD accessories



Earthing box



Earthing cable



Earth junction box, yellow



Press stud



Earthing cable, black



Common point ground rail

Earthing supplies

Name	Press button	Resistance	Code ESD
Earthing box	3 x 10 mm	1 Mohm	J6603
Earth junction box, yellow. Cable 2 m			860 522-00
Earthing cable, black, 1,5 m	10 mm /M5 terminal	1 Mohm	860 520-00
Earthing cable 5 m	10 mm		MK3040
Press stud	10 mm / female		PN3034
Common point ground rail			860 530-00

Wrist straps

Name Press	button Resistance	Code ESD
Adjustable wrist strap 7 mm	ı 1 Mohm	R2216
Metal wrist strap 7 mm	1 Mohm	R2206

Wrist strap set includes wrist band and coiled cord. Earth lead with 1 megaohm resistor, length 3,6 m. Includes 7 mm press stud for connection to wrist strap and 10 mm press stud for connection to earthing point.



Adjustable wrist strap



ESD Ergo floor mat



Metal wrist strap



ESD bench top mat

Name	Size W x D mm	Code ESD
ESD Ergo floor mat	950 x 650	852 880-00
ESD bench top mat*	1,22 x 10,00 m (12,20 m²)	PM157

*Resistant to heat, solder flux, most chemicals and solvents. The ESD mats are to EN 61340-5-1 standards. Abraded non slip underside. Does not contain PVC. Supplied by the metre or in rolls. Colour: platinum grey. Resistance surface to ground: $7.5 \times 10^5 - 10^7$ ohm.

Treston power rails

New Treston power rails include USB-charging and also fault current protection is available in most of the standard rail lengths available from stock. Stock selection also includes three lengths with 2 x CAT6A data connectors. Also versions with other data and audio connectors and customised combinations of these are available on request.

Power rails come with brackets for fixing to Treston workstations. Rails can be fixed vertically on upright or aluminum profile, horizontally on aluminum profile or on M750 and M900 modules between uprights. With the new bracket set rails can also be fixed straight to the table top or perforated panel. A power rail can be mounted to four different angle on brackets. Length of rail can limit the mounting possibilities.











Ideal mounting for different lengths

	0	0				
Code	Length	Concept, QuatreX, TP and industrial workbenches uprights	WB and QuatreX aluminium profile	TPH	TED	
TPR3-	331	Vertical	Hor/Ver	On table top	Upright vertical	
TPR4-	468	Vertical	Hor/Ver	On table top	On table top	
TPR7-	683	M750 horizontal	Hor/Ver	On table top	M750	
TPR9-	836	M900 horizontal	Hor/Ver	On table top	M900	
TPR14-	1400	On table top	On table top	On table top	On table top	
TPR17-	1700	On table top	On table top	On table top		

Power rails

Descri	ption	Length	Code
1	3 sockets + 2 x USB	331	TPR3-OO1
2	6 sockets + switch + 2 x USB	468	TPR4-001
3	6 sockets + switch + 2 x USB + 2 x CAT6A	468	TPR4-003
4	4 sockets + switch + fault current protection	468	TPR4-004
5	6 sockets + switch	468	TPR4-005
6	5 sockets + switch + 2 x USB	683	TPR7-001
7	5 sockets + switch + 2 x USB + 2 x CAT6A	683	TPR7-003
8	4 sockets + switch + fault current protection + 2 x USB	683	TPR7-008
9	10 sockets + switch	683	TPR7-038
10	6 sockets + switch + 2 x USB	836	TPR9-001
11	6 sockets + switch + 2 x USB + 2 x CAT6A	836	TPR9-003
12	6 sockets + switch + fault current protection + 2 x USB	836	TPR9-010
13	6 sockets + switch + 2 x USB	1400	TPR14-001
14	6 sockets + switch + fault current protection + 2 x USB	1400	TPR14-010
13	6 sockets + switch + 2 × USB	1700	TPR17-001
14	6 sockets + switch + fault current protection + 2 x USB	1700	TPR17-010













Packing material roll stands and cutters

High packing material roll stand

Size W x D x H mm	Module	Max roll width mm	Code
1380 x 764 x 1640	M1350	1200	890 520-49P
1530 x 764 x 1640	M1500	1400	890 521-49P
1830 x 764 x 1640	M1800	1700	890 522-49P

High stand for two rolls. The rolls are adjustable in height. Axle diameter 25 mm. Max roll Ø 800 mm. Can be equipped with extra roll holder set, castor set and cutter PPC. Max load 40 kg per roll.

Low packing material roll stand

Size W x D x H mm	Module	Max roll width mm	Code
1380 x 764 x 1000	M1350	1200	859 103-49P
1530 x 764 x 1000	M1500	1400	859 105-49P
1830 x 764 x 1000	M1800	1700	859 108-49P

Low stand for one roll. The roll is adjustable in height. Axle diameter 25 mm. Max roll \varnothing 800 mm. Can be equipped with extra roll holder set, castor set and cutter PPC. Max load 40 kg per roll.

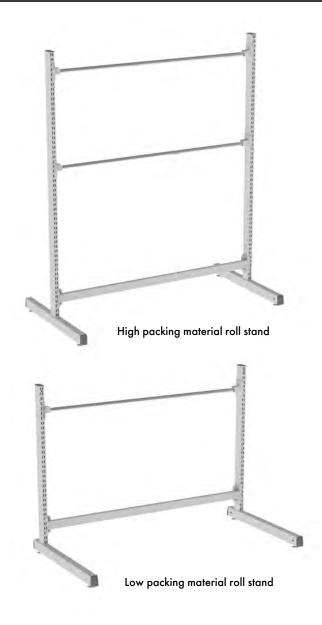
Castor set for packing material roll stands

Size mm	Code
Ø 100	LCS100
4 swivel castors Ø 100 mm, 2 with brakes. Attached directly to the stands.	

Extra roll holder set

Module	Max roll width mm	Code
M1350	1200	859 040-49P
M1500	1400	859 041-49P
M1800	1700	859 042-49P
Extra roll holder set for packing material roll stands Including brackets. Axle		

diameter 25 mm, zinc electroplated. Max load 40 kg.





Castor set for packing material roll stands



Extra roll holder set

Cutter PPC

Size W x D x H mm	Module	Cutting width mm	Code
1200 x 130 x 200	M1200	950	PPC120
1350 x 130 x 200	M1350	1110	PPC135
1485 x 130 x 200	M1500	1250	PPC150
1785 x 130 x 200	M1800	1550	PPC180

The round cutting knife will slice through paper and cardboard with ease. Can be affixed to the bench top or alternatively to the upright profiles with fixing brackets PPC FB.

Fixing brackets for cutter

Suitability	Code
All benches	PPC FB

In order to obtain an ergonomic position, the cutters can also be affixed to the upright profiles of all the workbenches using these fixing brackets. The fixing brackets make the cutter both height and tilt adjustable, tilt 30 degrees. Cutter is ordered separately.



Cutter PPC



Fixing brackets for cutter

Bracket pair for cutter

Suitability	Code
Packing material roll stands	890 511-49P
Cutter PPC can be to fitted to the packing	ng material roll stand with the bracket

pair. Height adjustable. Cutter is ordered separately.



Bracket pair for cutter





Workplaces for happier workfaces

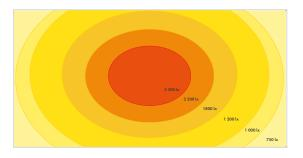
Lighting ergonomics



Lighting is a vital part of ergonomic workspaces in industrial environments. Light allows people to see and perform tasks better and it affects their personal wellbeing and health.

Individually adjustable, natural workstation lighting means more productivity

Investing in individually controllable task lighting on workstations benefits both the employees and the employer. Employees feel more motivated as they can adjust brightness and preferably also colour tone to best suit themselves and the task at hand. This can lead to increased productivity, reduced errors and less absence, which normally affect the company's profitability.



Graph of light Illuminance Treston NaturLite LED 1200 Illuminance ±10% (@1 meter)

Lighting standard sets the expectations

When designing workstations and their lighting, we observe the recommendations of the EN 124641 standard on indoor workplace lighting. The illuminance levels set by standards are average values, but going beyond those is often reasonable. It is especially beneficial to increase the high-quality lighting for employees over 45 years old.

Optical ergonomics need attention

Optical ergonomics require the viewed object to be at a suitable distance and location, in order to maintain an acceptable amount of eye movement and ensure that the details can be seen without problems. Also, adequate and glare-free lighting is important. When these conditions apply and the working position is well adjusted, saving time and money due to fewer absences and decreased stress can be expected.

Benefits of proper adjustable lighting in industrial environments include

- Reduced number of errors
- Decreased absenteeism
- Increased well-being of the employees
- Increased productivity

Treston NaturLite LED: Natural workstation lighting for industrial environments



Good, adjustable workstation lighting is essential for work quality and the well-being of employees. The right amount of light at the right time also enhances productivity and reduces errors in industrial environments.

Achieve your full potential with:

- Tunable colour tone
- Dimmable brightness
- Effective performance

Get all the specifications and download the brochure



treston.com/catalogues-and-brochures

Treston NaturLite LED Plus1200



is important to see objects in different light ranges.

Convenient to use with a mobile app or a remote control.



Treston NaturLite LED Plus 1200 Light with tunable colour tone



Treston NaturLite LED 1200 Dimmable light for wider tables



Treston NaturLite LED 900 Dimmable light for smaller tables



Treston NaturLite LED Wing 500 Versatile task light with dimming

Name	Control	Colour temperature	llluminance ±10% (@1 meter)	Luminous flux	Power	Size W x D x H mm	Suitability	Code
1. Treston NaturLite LED Plus 1200	Controlled via mobile app or separate remote control + ON/OFF button in the luminaire body		@4000 K: 2800 lx (1000 - 2800 lx depending on the colour temperature)	3200-6300 lm (depending on the selected colour temper- ature)	60 W	1180 x 120 x 50	All Treston and various other industrial workbenches	TNL1200P
Remote contro for Treston NaturLite LED Plus 1200	 Easy to use and save presets via mobile app. White. 					90 x 90 x 12	Treston NaturLite LED Plus 1200	TNLPR
2. Treston NaturLite LED 1200	Touch dim button switch for ON/OFF and dimming in the luminaire body	4000 K	3100 lx	7100 lm	56 W	1180 x 120 x 50	All Treston and various other industrial workbenches	TNL1200
3. Treston NaturLite LED 900	Touch dim button switch for ON/OFF and dimming in the luminaire body	4000 K	2300 lx	5200 lm	42 W	900 x 120 x 50	All Treston and various other industrial workbenches	TNL900
4. Treston NaturLite LED Wing 500	Touch dim button switch for ON/OFF and dimming in the luminaire body	4000 K	800 lx	1750 lm	14 W	430 x 120 x 50 mm (+ bracket 95/120 mm)	Concept, WB, QuatreX, TED, TP, TPH and TPB benches* Treston Tower	TNL500W

Aluminium body, 2 years guarantee, Enclosure protection IP20

* TPH and TPB benches require bracket 890 683-49



Watch this <u>enimation</u> and get the main facts of <u>the Treston NaturLite LED lights in</u> less than 2 minutes.

Cutting edge technology

- Tunable colour tone (2700-6500 K)
- Power 14-60 W (max)
- Illuminance 800-3100 lx ±10 % (1 meter)
- Lifetime > 50 000 hours (L90B10)
- Color Rendering Index CRI > 80
- High quality LED (MacAdams < 3)

- Dimmable 1/10-100%
- Lean design
- 2 years guarantee
- Suitable for all Treston and various other industrial workbenches
- Enclosure protection IP20



- Adjustability helps to find optimal lighting conditions.
- Timeless design brings functional beauty to industrial environments and it is never out of style.
- Easy and fast to install just click, slide and screw.
- ✓ High-quality LED lights with high-quality drivers are care-free for years to come. Low maintenance, just keep them clean!
- Designed and manufactured in Finland.



Treston NaturLite LED Wing 500

- Versatile task light
- Working area with or without shadows
- Also suitable in the middle of the table

Optimal light for industrial environments: Treston IntoLite LED



- ✓ Good quality, bright and long lasting light.
- Light with basic features and capability to give optimal light to workstation.

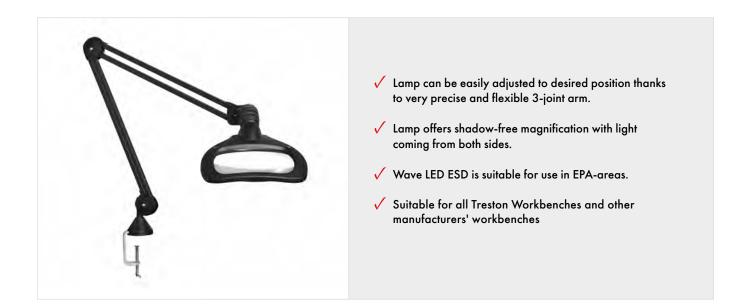
Name	Control	Colour temperature	Illuminance ±10% (@1 meter)	Luminous flux	Power	Size W x D x H mm	Suitability	Code
Treston IntoLite LED	Touch button switch for ON/OFF	4000K	1800 lux ±10%	3800 lm	36W	850 x 67 x 80	All Treston and various other industrial workbenches	TIL850

Common features: Lifetime > 50 000 hours (L70B10), 2 years guarantee, Enclosure protection IP20

Compatibility with light and balancer rails

	Module / suitable for	Front profile width mm	Code	Compatible lighting units
Light and balancer rail	2 x M500	1000	91849001P	TNL900, TIL850
(Concept, QuatreX, TED, Quick Edge, TP and industrial workbenches)	2 x M500/1500	1500	91849002P	TNL900, TNL1200, TNL1200P, TIL850
	4 × M500	2000	91849003P	TNL900, TNL1200, TNL1200P, TIL850
	M750	750	91849004P	-
	M750/900	900	91849013P	TNL900, TIL850
	M750/1500	1500	91849005P	TNL900, TNL1200, TNL1200P, TIL850
	2 x M750	1500	91849006P	TNL900, TNL1200, TNL1200P, TIL850
	3 x M750	2250	91849012P	TNL900, TNL1200, TNL1200P, TIL850
	M900	900	91849007P	TNL900, TIL850
	2 × M900	1800	91849008P	TNL900, TNL1200, TNL1200P, TIL850
	M900/1500	1500	91849009P	TNL900, TNL1200, TNL1200P, TIL850
	M1200	1200	91849010P	TNL900, TNL1200, TNL1200P, TIL850
	M1350	1350	91849011P	TNL900, TNL1200, TNL1200P, TIL850
Support bracket HSB	AL2X110 W/QX	1073	HSB110	TNL900, TIL850
(WB and QuatreX benches)	AL2X150 W/QX	1500	HSB150	TNL900, TNL1200, TNL1200P, TIL850
	AL2X180 W/QX	1800	HSB180	TNL900, TNL1200, TNL1200P, TIL850
Tool and lighting support KT	TPH712	1200	KT120	TNL900, TNL1200, TNL1200P, TIL850
(TPH and TPB benches)	TPH715/915, TPB915	1500	KT150	TNL900, TNL1200, TNL1200P, TIL850
	TPH718/918, TPB918	1800	KT180	TNL900, TNL1200, TNL1200P, TIL850

Magnifying lamp Treston Wave LED ESD



Name	Control	Colour temperature	Illuminance ±10% (@1 meter)	Luminous flux	Power	Size W x D x H mm	Fixing	Code
Treston Wave LED ESD	2-sided touch button with 4 level dimming	4000K	1500 lx	764 lm	13W	Lamp 227 x 225 x 40 mm, 3-joint arm length 500 + 550 mm	Table clamp (max thickness 72 mm)	TWL ESD

Common features: Lifetime > 50 000 hours, 5 years guarantee, Enclosure protection IP20. Power cord 1,7m with Schuko-plug CEE7/7.

4. Chairs

·H

0

1000000

High-performance industrial chairs



Treston chair range offers high-performance seating solutions with maximum customer benefit for any industrial and technical working environment. Our high-quality technical products fulfill the highest requirements, offer outstanding value for money and meet the requirements of various workplaces – from production and packaging to standing work, ESD areas and R&D environments.

Industrial workplaces require industrial chairs

An ergonomically sound chair is a vital part of the wellfunctioning, ergonomic and user-friendly workstation. Good sitting enables effective and appropriate movements, reduces postural fixity and enables good and relaxed working postures. The ergonomic requirements of workplace chairs in industrial and technical environments are inherently different to those of other areas, such as office. The jobs carried out at manufacturing workstations may involve force, precision skills and repetitive movements, and thus the workplace chair must adapt perfectly to these tasks and working environments in order to support the workers – and their well-being- in the best possible way.

Six models with 24 variations

The chair range consists of six different models: Multipurpose Treston Ergo, Treston Plus with an all-inclusive ergonomic package, new generation workplace chair Neon with changeable upholsteries, Flex for standing work, Stool for assistance in workshops and Saddle chair for alternative way of sitting. In addition, there are three surfaces/upholsteries to choose from: a highly resistant polyurethane, comfortable fabric and easy-to-care artificial leather, making it is easy to find the most suitable chair for the working environment from our 24 chair variations.

Safe, sound and economic solution

Treston chairs ensure safety in the workplace by fulfilling the requirements of DIN 68877 and by carrying the GS safety mark, and in addition, our ESD chairs are in compliance with EN 61340-5-1. Besides being safe and ergonomic, our chair selection has a full 10 year warranty*. The Treston chair range is a safe, sustainable and economic solution for industrial seating.

* Saddle chairs 2 years

READ MORE ABOUT ergonomic sitting from our separate brochure!



Treston Ergo

Multipurpose chair for almost any application in the industry

- User-friendly and quick adjustability
- Excellent price-performance ratio
- Large, ergonomically designed seat and backrest and lumbar support

Treston Plus

The all-inclusive ergonomic package

- Best possible adjustment to body size
- Supports the body in every position
- For any work situation

Neon

New generation workplace chair

- All the same adjustments and features as in Treston Plus
- In addition changeable upholstery and flex strip for protection of the chair and its environment

Flex standing rest

For best support in standing work and combined workplaces

- 360° rotation of the seat, easy height adjustment of foot ring
- Space saving
- Slip resistant seat

Stools

- Optimal assistance in workshop and heavy duty applications
- Adjustment for seat height

Saddle chairs

- Freedom of movement with ergonomic sitting position
- Adjustment for seat height and seat tilt













Treston Ergo chair with fabric upholstery

	Treston Ergo 30	Treston Ergo 30 ESD	Treston Ergo 35	Treston Ergo 35 ESD	
Description	With soft dual-wheel safety castors load-sensit	(conductive with ESD versions) with ive brakes.	High version with foot ring and glides (conductive with ESD versions).		
Upholstery	The hig	h-quality fabric upholstery is breathab	ble and can both absorb and expel m	oisture.	
Code	C30BL	C30BL-ESD	C35BL	C35BL-ESD	







Treston Ergo chair with artificial leather upholstery

	Treston Ergo 30 AL	Treston Ergo 30 AL ESD		
Description	With soft dual-wheel safety castors (conductive with ESD versions) with load-sensitive brakes.			
Upholstery	Artificial leather upholstery is washable, r	Artificial leather upholstery is washable, resistant to disinfectants and easy to care.		
Code	C30AL	C30AL-ESD		



Treston Ergo chair with polyurethane foam (PU)

	Treston Ergo 20 PU	Treston Ergo 20 PU ESD	Treston Ergo 25 PU	Treston Ergo 25 PU ESD	
Description	With soft dual-wheel safety castors load-sensit	(conductive with ESD versions) with ive brakes.	High version with foot ring and glides (conductive with ESD versions).		
Upholstery	The F	PU surface is highly resistant, extremely	y robust, washable and very easy to c	lean.	
Code	C20PU	C20PU-ESD	C25PU	C25PU-ESD	



Treston Plus chair with fabric or artificial leather upholstery

	Treston Plus 40 BL	Treston Plus 40 BL ESD	Treston Plus 40 AL	Treston Plus 40 AL ESD		
Description	With soft dual-wheel safety castors (conductive with ESD versions) with load-sensitive brakes					
Upholstery	Black fabric	Black fabric ESD	Artificial leather	Artificial leather ESD		
Code	C40BL	C40BL-ESD	C40AL	C40AL-ESD		





Neon chair with fabric upholstery

	Neon 50 ESD	
Description	With conductive soft dual-wheel safety castors with load-sensitive brakes.	
Upholstery	Black fabric ESD, grey flex strip	
Code	C50BL-G-ESD	





Flex standing rest with polyurethane foam (PU)

	Flex 19	Flex 19 ESD		
Description	High version with foot ring and glides (conductive with ESD versions).			
Upholstery	The PU surface is highly resistant, extrem	The PU surface is highly resistant, extremely robust, washable and very easy to clean.		
Code	C19PU	C19PU-ESD		

CHAIRS





Stool with polyurethane foam (PU) or artificial leather

	Stool PU	Stool AL-ESD		
Description	With soft dual-wheel safety castors (conductive with ESD versions) with load-sensitive brakes			
Upholstery	Polyurethane PU	Artificial leather ESD		
Code	C15PU	C15AL-ESD		



Saddle chair with fabric or (artificial) leather upholstery

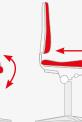
	Saddle B	Saddle G ESD	Saddle AL ESD	Saddle L		
Description	With soft dual-wheel safety castors (conductive with ESD versions) with load-sensitive brakes					
Upholstery	Blue fabric	Grey fabric ESD	Grey fabric ESD Artificial leather ESD Leather			
Code	SADDLE B	SADDLE G ESD	SADDLE AL ESD SADDLE L			







Seat tilt



Seat depth



Backrest height



Weight regulation



Permanent

contact

backrest

Synchronous mechanism

Adjustments and features	Treston Ergo	Treston Plus	Neon	Stool	Saddle chair	Flex – standing rest
Seat height	\checkmark	\checkmark	\checkmark	\checkmark	\checkmark	\checkmark
Seat tilt	\checkmark	\checkmark	\checkmark		\checkmark	
Seat depth		\checkmark	\checkmark			
Backrest height	\checkmark	\checkmark	\checkmark			
Contact backrest	\checkmark					
Synchro mechanism		\checkmark	\checkmark			
Arm rests as an option	\checkmark	\checkmark	\checkmark			
Changeable upholstery			1			

Code	Description / Upholstery / Colour	Martindale	Seat height, mm*	Seat width, mm	Seat depth, mm	Backrest height, mm	Weight, kg
Stools							
C15PU	Stool 15 polyurethane black		460-630	350	350		7,0
C15AL-ESD	Stool 15 artificial leather black ESD	50.000	460-630	400	400		8,0
Flex standing rest	s						
C19PU	Flex 19 polyurethane black		510-780	360	380	200	13,0
C19PU-ESD	Flex 19 polyurethane black ESD		510-780	360	380	200	13,0
Treston Ergo chai	rs						
C20PU	Treston Ergo 20 polyurethane black		440-620	440	410	380	11,5
C20PU-ESD	Treston Ergo 20 polyurethane black ESD		440-620	440	410	380	13,0
C25PU	Treston Ergo 25 polyurethane black		580-850	440	410	380	13,5
C25PU-ESD	Treston Ergo 25 polyurethane black ESD		580-850	440	410	380	15,0
C30AL	Treston Ergo 30 articial leather black	50.000	440-620	460	470	460	12,0
C30AL-ESD	Treston Ergo 30 articial leather black ESD	50.000	440-620	460	470	460	13,0
C30BL	Treston Ergo 30 fabric black	50.000	440-620	460	470	460	12,0
C30BL-ESD	Treston Ergo 30 fabric black ESD	40.000	440-620	460	470	460	13,0
C35BL	Treston Ergo 35 fabric black	50 000	580-850	460	470	460	14,0
C35BL-ESD	Treston Ergo 35 fabric black ESD	40.000	530-800	460	470	460	15,0
Treston Plus chairs	s						
C40AL	Treston Plus 40 artificial leather black	50.000	450-600	460	410-470	600	18,5
C40AL-ESD	Treston Plus 40 artificial leather black ESD	50.000	450-600	460	410-470	600	19,5
C40BL	Treston Plus 40 fabric black	50.000	450-600	460	410-470	600	18,5
C40BL-ESD	Treston Plus 40 fabric black ESD	40.000	450-600	460	410-470	600	19,5
Neon chairs							
C50BL-G-ESD	Neon 50 fabric black ESD grey strips	40.000	450-620	470	420-480	570	18,0
Saddle chairs							
SADDLE B	Saddle chair fabric blue	> 50.000	575-820	420	350		7,0
SADDLE G ESD	Saddle chair fabric grey ESD	> 50.000	575-820	420	350		7,0
SADDLE AL ESD	Saddle chair articial leather ESD black		575-820	420	350		7,0
SADDLE L	Saddle chair leather black		575-820	420	350		7,0

Accessories for chairs

Product	Description	Code	Code ESD
High glide set	Abrasion-resistant plastic glides have a large surface area and offer superb level of stability. The glides can be retrofitted to of all our chairs.	CGLIH	CGLIH-ESD
Soft castor set for hard floor	castors will brake when unloaded. As a standard, we supply soft castors for hard floors, but		CSCAS-ESD
Hard castor set for soft floor			CHCAS-ESE
Soft Stop&Go castor set for hard floors	In case the high chair needs to be moved around the workplace, Stop&Go castors will provide a safe solution. These castors will brake as soon as they are loaded, but when not loaded, the chair is easy to move around.	CSTOP	CSTOP-ESD
4D armrests for Treston Ergo and Treston Plus	Adjustment of height, width and depth with the possibility to swivel.	ARE	
4D ESD armrests for Treston Ergo ESD and Treston Plus ESD	Adjustment of height, width and depth with the possibility to swivel.		ARE-ESD
4D armrests for Neon	Adjustment of height, width and depth with the possibility to swivel.		ARN-ESD
Chrome-plated foot ring	Foot ring can also be retrofitted to our lower chair models by attaching it to the chair column. Can be used on both ESD and non-ESD models. The height can be easily adjusted without any tools.	CRING	CRING



Work smarter, not harder

Freedom of mobility with trolleys



Work is not always confined to a single workstation and tools must be moved around accordingly. Lightweight trolleys are ideal for this situation, significantly increasing productivity up to 30%.

The trolleys provide extra work or storage space and can be used, for example, to transport various items, to store measuring units and keep a buffer stock on a production line.

Each task is different and requires dedicated tools. Due to their modularity and versatile accessory components, trolleys are easy to design and adapt to suit a multitude of users and applications.





Ergonomics for manual handling of loads

Manual handling of loads (also known as MMH – manual materials handling) means moving or handling things by lifting, lowering, pushing, pulling, carrying, holding, or restraining. Manual handling of loads is generally considered to be an occupational risk factor for low back and shoulder complaints and it is in fact the most common cause of occupational fatigue, low back pain and lower back injuries. Therefore, it should not come as a surprise that paying attention to ergonomics for manual handling of loads is extremely important for the safety and health of the workers as well as for the efficiency and productivity of the processes.

Pushing and pulling from an ergonomics viewpoint

Pushing and pulling are the two physical tasks most commonly related to working on and operating trolleys. The most common risk factors, related to pushing and pulling tasks, which could hinder the ergonomics, are forceful pushing/pulling, trolley design that does not promote neutral body postures, wrong direction of exerted forces (e.g. pulling when you should be pushing), one handed pushing or pulling, too heavy loads and wrong handle height.

A task suitable trolley that adapts to the size of the user is the answer to reducing the risk of work related musculoskeletal disorders (WMSD), especially for lower back, knee and shoulder injuries. When selecting a trolley for the task, you should always consider the human body power zones, where people have the greatest strength and most comfort working. See the image on the right as a reference. Trolley design should ensure that pushing and pulling can be done from the optimal height, between the knuckle and shoulder height of the worker, with the arms as close to the body as possible. Working in your power zone reduces the start force needed for pushing and pulling, reduces the effort and force needed to perform work tasks, and reduces the stress on your back and shoulders.

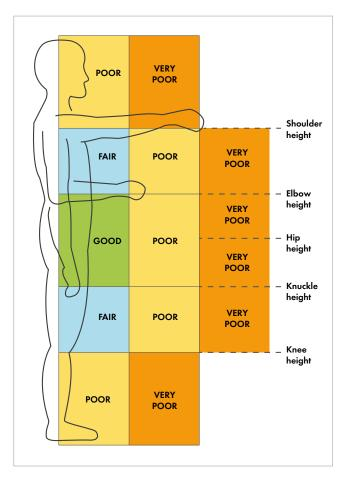
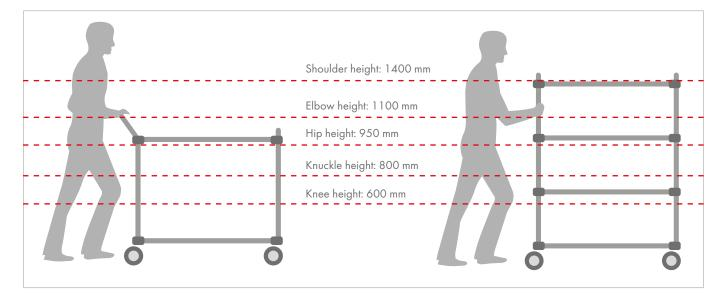


Illustration on the power zones where people have the greatest strength and most comfort, in regards of lifting and placing loads, pushing and pulling (i.e. above the knees, below the shoulders, and close to the body).

Consider the handle position and design

Vertical handles are considered the most optimal, as every sized worker is able to grasp the handles in their unique power zone. Handles can be horizontal as well, as long as they are the correct height for the user. Preferred handle height is between the shoulder and knuckle height of the worker, optimising the force applied for pushing and pulling.

The optimal shape for handles is cylindrical and smooth, which allows the best power grip with straight wrists. The handle diameter should be big enough to enable power grip instead of pinch grip. Power grip provides up to 75% more strength compared to pinch grip. Power grip involves grasping the handle by wrapping all the fingers around it, instead of grasping with thumb and tips of the other fingers.



Elbow height is the optimal position in regard to push forces. Displayed heights are indicative for average sized male.

CHANGE IN THE NATURE OF MANUAL LOAD HANDLING TASKS

In the past decades, industrial workspaces have been mostly redesigned so that carrying objects has been replaced by transporting objects by pushing or pulling them in trolleys, carts, hand pallet trucks and such. For example, in the automotive supply sector about 10% of all working processes involve pushing and pulling on a regular and repetitive basis.

In addition, the rapid growth of the e-commerce sector has increased the number of distribution centres worldwide. The primary job at these distribution centres is order picking and delivery, where manual handling aids such as carts, trolleys, hand pallet trucks and such are used to perform the tasks. The use of these aids has again eliminated carrying objects, changing the nature of manual load handling tasks predominantly to pushing and pulling.

In general, it has been estimated that nearly half of common manual load handling tasks in workplaces consist of pushing and pulling exertions performed on level surfaces and variable inclined ramps.

Castors play an important role

A quality castor is of the appropriate size in relation to the working environment and purpose of the trolley. The bigger the castor, the easier it is to move the trolley. For example, big castors make it easier to push the trolley over thresholds and other similar obstacles. The tread in quality castors withstands wear and tear. The wheel/tread material is not the only factor influencing the usability and easy movability of the trolley, as the flooring material also affects how well the castor rolls and moves.

Swivel castors are also handy on a trolley, making it easy to manoeuvre even in small spaces. We recommend using



Task experience is the key to reducing strain

Task experience and correct working technique in pushing and pulling play an important role in reducing some measures of biomechanical strain and therefore yield potential for reducing the risk of injury. For example, pulling a lighter weight trolley at hip height, with arms outstretched, would result in very high compressive force at the lower back, as opposed to pushing a much heavier trolley between shoulder and elbow height, arms closer to body, which results in much less of a compressive force at the lower back. As a reference, see the illustration on the power zones where people have the greatest strength and most comfort.


If your goal is to ensure efficient processes and ergonomic working conditions, start by selecting the correct type of trolley for the task and then orientating all workers with the physical aspects and best working techniques for the specific task at hand. No matter how fancy the features of your trolley, if your workers use bad techniques while performing their tasks with the trolley, you are sure to increase the risk of injuries and create inefficiency in processes. If necessary, modify work practices so that workers can perform their tasks and work within their power zone.

> Although there is no exact weight limit that is safe, a weight of 20–25 kg is heavy to lift for most people and it thus increases the risk of back injury.

four swivel castors in tight spaces, making it easier to turn and control loads. Strong castor brakes lock the trolley in position, making sure that it stays where it is supposed to be.

Castors have a big effect in minimizing the start forces needed to get the trolley moving as well as in reducing the rolling resistance and therefore play an important role in ensuring proper ergonomics. The amount of force required to move loads with trolleys depends on a number of factors:

- weight and shape of the load
- type and condition of floor surface (e.g. smoothness and density)
- route taken (e.g. slopes and obstacles)
- type of castor, especially the materials used
- size of castor
- maintenance of castors cleaning, lubricating and/or replacing castors on a regular basis has a vital effect in maintaining the ride comfort and minimizing the push effort.



What to consider when selecting a trolley?

Selecting the right trolley is not complicated, but there are certain considerations to take into account to ensure you get the best possible trolley for your needs.

- 1. Why do you need the trolley? What is its purpose? Are flexibility and easy reconfiguration important features of the trolley? If you have a fixed task and fixed need for the trolley, a specific trolley for that need will most likely be the best solution for you. But if you need a trolley that can be easily adapted to changing needs and production processes, choose a trolley that has a modular structure, a wide range of accessories, and good ergonomics, which will help you flexibly adapt the trolley to a multitude of tasks.
- 2. What are the objects being handled on the trolley? Are you moving lightweight boxes of the same size and weight or bulky equipment that can differ in size and weight? The weight and shape of the objects handled determine the load capacity and shelf and work surface size of your trolley. If the size of handled objects varies, select a height adjustable work surface and/or shelves to ensure proper ergonomics no matter what size of objects you handle. Tilted shelves improve access and handling of objects, as it enables you to work from your power zone.
- 3. How are the objects handled? Are they sorted or unsorted? Can you stack them or are they loose? Especially for unsorted and loose objects, it is better to equip the trolley shelves with edges and/or rubber mats, to ensure the goods do not fall over when moving. Remember though that shelves with edges make it more difficult to handle, lift and lay down heavy objects. Another possibility is to use a caged trolley, where the side walls of the trolley are at least partially closed in order to help keep objects in place. Mesh panels are a good option for this: they allow visual inspection and keep the construction light.
- 4. What kind of working environment is it? Do you have to enter doors with the trolley? How wide are the walkway spaces? If you have to move through doors in different workspaces and/or long distances within the space, checks the walkway and door widths to ensure sufficient space.
- 5. What type of castors should I have? A quality castor is of the appropriate size in relation to the working environment and purpose of the trolley. Castors have a big effect in minimizing the start forces needed to get the trolley moving as well as in reducing the rolling resistance and therefore play an important role in ensuring proper ergonomics.
- 6. How about handles? Trolleys that are moved around a lot and transported for longer distances should be equipped with at least one handle, to make handling, pushing and pulling easy, effortless and ergonomic. Vertical handles are considered the most optimal, as every sized worker is able to grasp the handles in their unique power zone. Preferred handle height is between the shoulder and knuckle height of the worker, optimizing the force applied for pushing and pulling. The optimal shape for handles is cylindrical and smooth, which allows the best power grip with straight wrists.
- 7. How often is the trolley used? If you have a trolley in active everyday use, invest in a high quality, reliable and durable trolley with high quality castors. This might be a more expensive initial investment, but in the long run a high quality trolley will pay for itself with its long lifetime and flexibility in use.
- 8. Consult the people using the trolley in their work. They have the best hands-on experience and can give valuable input on the required features, such as size and load capacity, as well as on the accessories needed to perform the work ergonomically and efficiently. Knowing your loads helps you to buy equipment of appropriate capacity.
- 9. How ergonomic is the trolley? As a quick ergonomics check, make sure the handles, work surfaces, and accessories are easily height adjustable to adjust to the worker and task at hand to ensure proper ergonomics. If your goal is to ensure efficient processes and ergonomic working conditions, start by selecting the correct type of trolley for the task and then orientating all workers with the physical aspects and best working techniques for the specific task at hand. No matter how fancy the features of your trolley, if your workers use bad techniques while performing their tasks with the trolley, you are sure to increase the risk of injuries and create inefficiency in processes.



Universal trolley WTR, page 116

Most often combined with WB workstations to provide extra storage space. A good adjustable PC station, measuring station or mobile storage, best suitable for moving equipment around the workstation.

Industrial Multi trolley, page 117

This trolley can be equipped with shelves, tops and other module-sized accessories to fit any application, such as transportation or tool storage. The trolleys support heavy loads, but they are easy to move as well.

Adjustable trolley TRTA, page 120

For general use wherever a good transportation and storage solution is needed. Two or four shelves available; height of the shelves can be adjusted. Mesh panels can be installed at the ends or on the sides. Also a SMD reel holder version available.





Mobile workstations, page 122

A light, ergonomic and easy-to-move workstation. The mobile workstation moves and turns effortlessly even in tight spaces. Used wherever a laptop is needed on the go.

Trolleys for additional workspace, page 123

Additional worktop space is often needed in workspaces. Equipped with castors, they can be moved around easily and can also be used to transport supplies. The product family includes many models for different purposes.







Packing trolleys, page 124

Handy trolleys designed with packing in mind provide space to keep boxes and other materials within arm's reach, but they also can be moved aside as needed.

Heavy-duty trolley, page 126

Heavy-duty trolleys, as their name indicates, are ideal for moving heavy loads. Their special castors support extremely heavy weights.

Fitter's trolley, page 127

A fitter's trolley lets you take your supplies and tools wherever you go, while keeping them organised. Rubber mats and ESD-mats for shelves available separately.





Tool trolley, page 128

Sturdy tool trolley for workshop and garage environment. Tool trolley is very practical working surface with drawers and cabinets to store tools and components. Several combinations available.

Bin and cabinet trolleys, page 130

The bin and cabinet trolleys can be equipped with Treston stacking bins and bin cabinets based on own needs. Trolleys enable supplies and parts to be moved smoothly to wherever they are needed.

Universal trolley WTR

A high quality, versatile trolley, PC-station, measuring station or mobile storage trolley. Modern industrial design.

The standard trolley has 3 shelves (TS 605), size 650 x 530 mm. Height adjustment of shelves is by allen-key. The vertical profiles are of aluminium. Frames are of epoxy powder coated steel: light grey RAL 7035. The worktops are of 25 mm laminated particle board. Four swivel castors (Ø 125 mm) two of which have brakes, overall height of castor 141 mm.

Universal trolley WTR

Name	Size W x D x H mm	Max load kg	Code	Code ESD
1. Universal trolley	660 x 650 x 1415	150	WTR140	WTR140 ESD
2. Extra shelf	530 x 650	50	TS605	TS605 ESD
3. Adjustable shelf*	530 x 650	50	TAS605	TAS605 ESD
4. Bin profile	Length 525		BP50	BP50 ESD
5. Power rail	Length 468 mm		TPR4-001	
6. Keyboard tray NT	525 x 399 x 133 (outer) 500 x 250 x 110 (inner)		-	NT 500 ESD
*				

*Continuous adjustment for depth, height and angle.





Treston Industrial Multi trolley

Treston Industrial Multi Trolley is suitable for various industrial tasks and environments and can easily be customised with a wide range of accessories. Multi trolleys are available in three different widths: M500, M750 and M900. This means that all our module-sized accessories can be used with the trolleys.

Multi trolleys support heavy loads, but they are easy to move as well, making it simple to transport heavy equipment, such as measuring units. They are equipped with four swivel castors (\emptyset 125 mm), two of which have brakes. The sturdy shelves can be height-adjusted and tilted. Shelves come with raised edges which keep the load in place.

Treston Industrial Multi trolley with adjustable shelves

Description	Module	Size Max W x D x H mm load		Code	Code ESD			
1. 4 adjustable shelves	M500	540 x 760 x 1790	300	TMTH5-002-41	TMTH5-002-49			
	M750	790 x 760 x 1790	300	TMTH7-002-41	TMTH7-002-49			
	M900	943 x 760 x 1790	300	TMTH9-002-41	TMTH9-002-49			
2. 2 adjustable shelves	M500	540 x 760 x 1150	300	TMTL5-002-41	TMTL5-002-49			
	M750	790 x 760 x 1150	300	TMTL7-002-41	TMTL7-002-49			
	M900	943 x 760 x 1150	300	TMTL9-002-41	TMTL9-002-49			
Bottom shelf and mats for shelves, see page 119.								



Treston Industrial Multi trolley with shelves

Description	Module	Size W x D x H mm	Max load kg	Code	Code ESD			
3. 4 shelves	M500	540 x 760 x 1790	300	TMTH5-001-41	TMTH5-001-49			
	M750	790 x 760 x 1790	300	TMTH7-001-41	TMTH7-001-49			
	M900	943 x 760 x 1790	300	TMTH9-001-41	TMTH9-001-49			
4. 2 shelves	M500	540 x 760 x 1150	300	TMTL5-001-41	TMTL5-001-49			
	M750	790 x 760 x 1150	300	TMTL7-001-41	TMTL7-001-49			
	M900	943 x 760 x 1150	300	TMTL9-001-41	TMTL9-001-49			
Bottom shelf and mats fo	r shelves, s	ee page 119.						







1. Treston Industrial Multi trolley with perforated panels

Module	Size W x D x H mm	Max load kg	Code	Code ESD
M750	790 x 760 x1790	300	TMTH7-005-07	TMTH7-005-49
M900	943 x 760 x1790	300	TMTH9-005-07	TMTH9-005-49

2. Treston Industrial Multi trolley with tilted perforated panels

	,			
Module	Size W x D x H mm	Max load kg	Code	Code ESD
-	820 x 760 x 1860	300	TMTA-41	TMTA-49

3. Treston Industrial Multi trolley with perforated tool cabine	et
---	----

Module	Size W x D x H mm	Max load kg	Code
M750	790 x 760 x 1790	300	TMTH7-104-07



Industrial Multi trolley frame and accessories

- Equip your trolleys with shelves, tops and other accessories to fit any application, such as transportation or tool storage.
- All trolleys are equipped with four swivel castors (Ø 125 mm), two of which have brakes.
- Can easily be customised with a wide range of accessories, to meet individual needs.

Treston Industrial Multi trolley frame

Name	Module	Size W x D x H mm	Max load kg	Code	Code ESD
Frame High	M500	540 x 760 x 1790	300	TMTFH5-41	TMTFH5-49
Frame High	M750	790 x 760 x 1790	300	TMTFH7-41	TMTFH7-49
Frame High	M900	943 x 760 x 1790	300	TMTFH9-41	TMTFH9-49
Frame Low	M500	540 x 760 x 1150	300	TMTFL5-41	TMTFL5-49
Frame Low	M750	790 x 760 x 1150	300	TMTFL7-41	TMTFL7-49
Frame Low	M900	943 x 760 x 1150	300	TMTFL9-41	TMTFL9-49



Bottom shelf

Name	Module	Size $W \times D \times H$ mm	Max load kg	Code ESD
Bottom shelf M500 x 728	M500	460 x 728 x 33	100	TMTLS5-49
Bottom shelf M750 x 728	M750	710 x 728 x 33	100	TMTLS7-49
Bottom shelf M900 x 728	M900	863 x 728 x 33	100	TMTLS9-49

Steel shelf

Name	Module	Size $W \times D \times H$ mm	Max load kg	Code ESD
Steel shelf M500 x 650 + brackets	M500	468 x 650 x 33	100	TMTS5-49
Steel shelf M750 x 650 + brackets	M750	718 x 650 x 33	100	TMTS7-49
Steel shelf M900 x 650 + brackets	M900	871 x 650 x 33	100	TMTS9-49

Adjustable shelf, stepless tilt

Name	Module	Size $W \times D \times H$ mm	Max load kg	Code ESD
Adjustable shelf M500 x 650	M500	468 x 650 x 37	100	TMTAS5-49
Adjustable shelf M750 x 650	M750	718 x 650 x 37	100	TMTAS7-49
Adjustable shelf M900 x 650	M900	871 x 650 x 37	100	TMTAS9-49

Adjustable shelf, stepless depth and tilt

Name	Module	Size $W \times D \times H$ mm	Max load kg	Code ESD
Adjustable shelf M500 x 650	M500	468 x 650 x 37	50	TMTSAS5-49
Adjustable shelf M750 x 650	M750	718 x 650 x 37	50	TMTSAS7-49
Adjustable shelf M900 x 650	M900	871 x 650 x 37	50	TMTSAS9-49

Mats for shelves

Suitability	Module	Size W x D mm	Code	Code ESD
Lower shelf TMTLS5-49	M500	455 x 723	725742-00	725750-49
Lower shelf TMTLS7-49	M750	705 x 723	725739-00	725747-49
Lower shelf TMTLS9-49	M900	858 x 723	725740-00	725748-49
Steel shelf TMTS5-49	M500	463 x 645	725738-00	725746-49
Steel shelf TMTS7-49	M750	713 x 645	725735-00	725743-49
Steel shelf TMTS9-49	M900	866 x 645	725736-00	725744-49
Adjustable shelf TMTAS5-49 and TMTSAS5-49	M500	428 x 600	860823-00	860821-00
Adjustable shelf TMTAS7-49 and TMTSAS7-49	M750	678 x 600	860548-00	860318-00
Adjustable shelf TMTAS9-49 and TMTSAS9-49	M900	831 x 600	860550-00	860320-00

Industrial Multi trolley accessories

Name	Size $W \times D \times H$ mm	Max load kg	Code	Code ESD
Wash basket	380 x 302 x 110	20	839 116-51	-
Waste basket 9 L	320 x 220 x 270		839 159-ECO	-
Waste basket holder*			-	835 773-49
Paper roll holder*	Roll dimensions max: width 24	40 mm, Ø 23	30 mm)	860 310-49
Flow-through shelf* *	718×835×61	150	-	890710-49
For perforated panels, see pag	je 178, for R-hooks, see page	185.		
* fixing to upright				
**including brackets				



Bottom shelf



Steel shelf



Adjustable shelf, stepless tilt



Adjustable shelf, stepless depth and tilt



Mats for shelves



Wash basket, waste basket, paper roll holder



Flow-through shelf

Adjustable trolley TRTA

For general use in workshops, offices, production areas and hospitals. Shelves are powder coated steel, RAL 7035 ESD, height 28 mm. All shelves are individually adjustable. The structure is light but sturdy. The end-frames of the trolley are made of round, powder coated steel tube (25 mm). Four swivel castors (Ø 125 mm), two of which have brakes.

Adjustable trolley TRTA

Name	Size W x D x H mm	Shelf size W x D mm	Max load kg	Code	Code ESD		
2-shelf trolley*	890×530×1020	800 x 430	150	TRTA4082	TRTA4082 ESD		
2-shelf trolley*	1090 x 530 x 1020	1000 x 430	150	TRTA4102	TRTA4102 ESD		
2-shelf trolley*	890 x 630 x 1020	800 × 530	150	TRTA5082	TRTA5082 ESD		
2-shelf trolley*	1090 x 630 x 1020	1000 x 530	150	TRTA5102	TRTA5102 ESD		
4-shelf trolley* *	1090 x 530 x 1515	1000 x 430	300	TRTA4104	TRTA4104 ESD		
4-shelf trolley* *	1090 x 630 x 1515	1000 x 530	300	TRTA5104	TRTA5104 ESD		
Max load 50 kg / shelf.							
* Shelf adjustments between 200-770 mm							
** Shelf adjustme	** Shelf adjustments between 200-1340 mm						

Extra shelves TRHA

Name	Shelf size W x D mm	Max load kg	Code	Code ESD
Extra shelf	800 × 430	50	TRHA408	TRHA408 ESD
Extra shelf	1000 x 430	50	TRHA410	TRHA410 ESD
Extra shelf	800 x 530	50	TRHA508	TRHA508 ESD
Extra shelf	1000 x 530	50	TRHA510	TRHA510 ESD

End mesh panels NET2

Name	Size $W \times D$ mm	Set	Code ESD
End mesh panel	604 × 364	Incl. 2 panels	NET2
			r on the sides. An angle bracket is s screwed into place. The 4-shelf

trolley can hold 2 mesh panels on top of each other.

Document holder DSA4					
Name	Size	Code ESD			
Document holder	A4	DSA4 ESD			
Semiconductive epoxy powder coated steel. Includes two blue magnets.					

Low M-divider hoops LDH

Name	Size	Code
Divider hoops	460 x 315	LDH

Steplessly adjustable. 4 pcs per set. M-shape (the lowest point 105 mm from shelf). Suitable only 430 mm deep shelves.



Low M-divider hoops LDH







Document holder

Reel holder trolley RRT

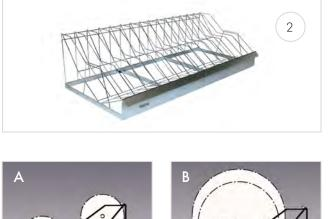
The adjustable reel holder trolley is compatible with SMD reels, and suitable for transport and stocking of them. All parts are powder coated steel, RAL 7035 ESD. The trolley has four perforated steel shelves, 1090 x 460 x 28 mm. All shelves are individually adjustable between 200-1605 mm.

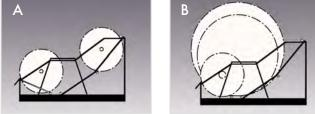
The zinc plated reel racks that fit into the shelves are to be ordered separately. The structure is light but sturdy. The endframes of the trolley are made of round, powder coated steel tube (25 mm). Four turning castors with brakes (Ø 125 mm). The load capacity of one shelf is 50 kg, and the load capacity of the trolley is 200 kg.

Reel holder trolley RRT

Name	Size W x D x H mm	Max load kg	Code ESD
1. Reel holder trolley	1100 x 530 x 1780	200	RRT ESD
2. Reel rack	960 x 426 x 254	50	RR ESD-Z
3. Document holder	A4		DSA4 ESD







In picture A: Side view of spools and reel racks. The capacity of one rack is 30 fixed compartments for 7" spools of 60 mm width.

In picture B: Side view of spools and reel racks. The capacity of one rack is 15 fixed compartments for 13" and 15" spools of 60 mm width.



Mobile workstations

MLC mobile workstation is a light, ergonomic and easy-to-move workstation. The mobile workstation moves and turns effortlessly even in tight spaces. A laptop computer can be placed on the worktop or underneath it, in which case only the screen is visible. A wide range of accessories is available, with all the necessary supplies included.

- An ergonomic workstation that is light to move around aluminium frame, steel legs
- Standard features include a laminated worktop and a lockable computer compartment with holes for wires
- Four swivel castors (Ø125 mm), two with brakes

MLCT mobile height adjustable work surface is a compact sized additional work surface with easy gas spring height adjustment. It is ideal for tight spaces and tasks where easy manoeuvrability is a must. Optimal for handling light loads and small sized objects. Ideal also for laptop use. Suitable for technical and EPA environments where easy ergonomics and mobility are required.

- Easy to move around due to the light construction aluminium frame, symmetric steel legs
- Accessories available: Accessory box underneath the table top, accessories basket to the frame and a folder holder
- Four swivel castors (Ø100 mm), two with brakes



Mobile workstations

Size W x D mm	Height mm*	Top size mm	Max load kg	Code	Code ESD
590 x 540	800-1200	520 x 370 x 25	12	MLC 405PG	MLC 405PG ESD
600 × 500	760-1185	580 x 490 x 25	25**	MLCT 605PG	MLCT 605PG ESD
	590 x 540	590 x 540 800-1200	590 x 540 800-1200 520 x 370 x 25	590 x 540 800-1200 520 x 370 x 25 12	590 x 540 800-1200 520 x 370 x 25 12 MLC 405PG

*Height is adjusted by gas spring.

** 150 N gas spring lightens the load with app. 10 kg upon lifting.

Mobile workstation accessories

Name	Description	Suitability	Code
1. Keyboard and mouse tray	210 x 620 mm. Equipped with a wrist support.	MLC	KH620N
2. Binder mount	Fits a single 75 mm wide binder.	MLC, MLCT	FH 1
3. Accessories basket	Blue bin, int. dim. 230 x 155 x 140 mm	MLC, MLCT	AB1930
4. LCD bracket	Load capacity 15 kg, mounting holes 75 x 75 / 100 x 100 apart	MLC	MH
5. LCD support arm	For the attachment of MH and MY supports. Max 22" screen.	MLC	MS
6. Tablet bracket	For 7-10" tablets. Requires either an MH, MA or MA2 swivel arm.	MLC	MY
7. Accessory box	With grey shelf bin 4020-3.	MLCT	AB4020-3
7. Accessory box ESD	With ESD shelf bin 4020-4ESD.	MLCT	AB4020-4ESD















Trolleys for additional workspace

Storage trolley is an easy solution for mobile storage, the storage trolley has an adjustable middle shelf, and the shelves are fitted with ESD or standard rubber mats.

SAP trolley is an easily movable additional work surface with height adjustment. Lower self, extra shelf and handle are available separately. Height adjustment with allen key between 650-900 mm.

Concept trolley is an additional work surface with height adjustment and an integrated bottom shelf. Can be equipped with an additional shelf or drawer unit 30 series. Height adjustment with allen key between 650-900 mm.



Storage trolley



2		1
T	K	Î
3	K	5

SAP trolley with AT lower shelf, LT extra shelf and PUSH handle



Concept trolley, extra shelf and drawer unit 30/15

Trolleys for additional workspace

Name	Size W x D x H mm	Max load kg	Code	Code ESD
Storage trolley	650 x 450 x 775	3 x 30	852773-41	852773-49
SAP trolley	700 x 500	150	SAP507	SAP507 ESD
SAP trolley	1000 x 700	150	SAP710	SAP710 ESD
Lower shelf for SAP trolley	700 x 500	40	AT507	AT507 ESD
Lower shelf for SAP trolley	1000 x 700	40	AT710	AT710 ESD
Extra shelf for SAP trolley	700 x 500	40	LT507	LT507 ESD
Extra shelf for SAP trolley	1000 x 700	40	LT710	LT710ESD
Handle for SAP trolley	depth 500		PUSH50	PUSH50
Handle for SAP trolley	depth 700		PUSH70	PUSH70
Concept trolley	500 x 700 x 650-900	150	CONT705-41	CONT705-49
Extra shelf for Concept trolley	400 x 500	25	CONTS504-49	CONTS504-49
Drawer unit 30/15	300 x 454 x 150	10	859 330-49	859 330-49
Drawer unit 30/22	300 x 454 x 220	10 / drawer	859 340-49	859 340-49
Drawer unit fastening set			890 653-49	890 653-49
All the light-duty trolleys a have brakes.	re equipped with fo	ur swivel a	castors (ø 100 mr	n), two of which

Packing trolleys

Low carton trolley LCT610

Trolley for large cartons. Three dividers can be assembled crosswise or lengthwise. The fourth divider is a push handle.

Frame and shelf are of epoxy powder-coated steel in grey RAL 7035. Four swivel castors (Ø 100 mm), two of which have brakes. Shelf height above the ground 160 mm.

Size $W \times D \times H$ mm	Shelf size W x D mm	Max load kg	Code
1080 x 630 x 1020	1000 × 630	150	LCT610

High carton trolley HCT410

Trolley for packing cartons. Shelves are equipped with steplessly adjustable steel M-divider hoops. Larger hoop height 540 mm, lowest point 330 mm above the shelf, smaller hoop height 315 mm, lowest point 105 mm above the shelf.

Frame and individually height adjustable shelves are of epoxy powder-coated steel in grey RAL 7035. Four swivel castors (\emptyset 100 mm), two of which have brakes.

		W x D mm	load kg		
1090 x 530 x 1515 1000 x 430 150 HCT410	1090 x 530 x 1515	1000 x 430	150	HCT410	

Carton trolley

Name	Description	Size W x D x H mm	Code
1. Castor Set	Castor set for carton trolley. The castor set gives you a trolley from the SPM-shelf.	600 x 125	SPMCS-41
2. Shelf for packing material	600 mm deep shelf for many purposes. The shelf can also be equipped with	467 x 600 x 32	SPM500-49
	PDH600 divider hoops. Max load 60 kg.	717 x 600 x 32	SPM750-49
		870 x 600 x 32	SPM900-49
		1167 x 600 x 32	SPM1200-49
		1317 x 600 x 32	SPM1350-49
		1467 x 600 x 32	SPM1500-49
		1773 x 600 x 32	SPM1800-49
 Divider hoops set (4 pcs), SPM-shelf 	Divider hoop set for the SPM-shelves. Height 280 mm. The fixed divider is tightened with the screw at the front edge of the shelf.	8 × 400 × 280	PDH600-49







Industrial multi trolley frame with accessories

No	ime	Description	Module	Size $W \times D \times H$ mm	Code
1.	Industrial multi trolley	Max load 300 kg.	M750	790 x 760 x 1790	TMTFH7-41
	frame		M900	943 x 760 x 1790	TMTFH9-41
2.	Shelf for packing material	600 mm deep shelf for many purposes. The shelf can also be equipped with		717 x 600 x 32	SPM750-49
		PDH600 divider hoops. Max load 60 kg.		870 x 600 x 32	SPM900-49
3.	Brackets for upright tube SPM	Mounting parts for top shelf to the upright tube. With the mounting kit, you attach the SPM shelf to the upright tube.			SPMBS-49
4.	Divider hoops set SPM-shelf	Divider hoop set (4 pcs) for the SPM-shelves. Height 280 mm. The fixed divider is tightened with the screw at the front edge of the shelf.		8 × 400 × 280	PDH600-49
5.	Aluminium bin rail	For auxiliary steel shelf, stacking and picking bins. Very sturdy. Max load 15 kg.	M750	736 x 55 x 75	BP750C
		, , , , , ,	M900	889 x 55 x 75	BP900C
6.	Tablet bracket MY	Tablet bracket for 7-10" tablets.			MY
	LCD bracket MH	The quick-release mechanism is equipped with the standard used flat-screen mount 75×75 and 100×100 for the mounting of all normal flat screens.			МН
	Adapter set	Adapter set for fixing LCD bracket MH to the upright tubes.		200 x 110 x 60	AS2
7.	Auxiliary steel shelf	Shelf for A4 paper and tape dispensers (max 2 pcs per shelf). Mounted on bin profile. Max load 3 kg.		217 x 298 x 20	ASSA4
8.	Roll holder set	Roll holder set for packing material rolls. Max load 40 kg.	M750		890 547-49P
			M900		890 548-49P
9.	Fixed tape dispenser	Feeds tape from a roll; for a tape roll with a 76-mm socket. Includes screws to fix the dispenser to ASSA4. Max roll Ø 120 mm and width 50 mm.			FTD50
10.	Basic label dispenser	Feeds labels from a roll, space for several rolls. Fits on ASSA4 or can be placed in tray. Can be fixed with screws. Max roll Ø 220 mm and width 210 mm.	n a shelf or		BLD20
11.	Document holder A4	Steel document holder fixed on upright tube. Easily adjustable with the double arm	n. Max load	l 5 kg.	928 49 008P
12.	Equipment tray	With double arm and handle. For small tools and packing accessories such as BLD20. Max load 15 kg.		500 x 250 x 125	928 49 002P

Recycling material trolley PRMT

The recycling trolleys are ideal for placing underneath or beside the packing bench. The bins are adjustable in angle for ease of use! The trolley comes with four swivel castors, two with brakes. Available in single and double version.

Size $W \times D \times H$ mm	Code
350 x 625 x 765	PRMT 1
680 x 625 x 765	PRMT 2





Heavy-duty trolley

Heavy-duty trolleys, as their name indicates, are ideal for moving heavy loads. Their special castors support extremely heavy weights. The total capacity of the basic model is up to 600 kg!

The heavy-duty trolleys are equipped with two fixed castors (Ø 100 mm) and two swivel castors with brakes.



Heavy-duty trolley 1, code C 750 41 001



Heavy-duty trolley 2, code C 750 41 002

Heavy-duty trolleys

Name	Size W x D x H mm	Max load kg	Code
Heavy-duty trolley 1	935 x 785 x 830	600	C75041001
Heavy-duty trolley 2	935 x 785 x 830	600	C 750 41 002

Heavy-duty trolley accessories

Name	Size W x D x H mm	Max load kg	Code
Shelf	812 × 770 × 30	400	852 671-49

Heavy-duty trolley 3, code C 750 07 103

Qty	Name	Size mm	Code
1	Bottom shelf	933 x 780	852 666-49
1	Perforated uprights, pair	661	852 668-49
1	Perforated uprights, pair	1359	852 667-49
1	Cross support, pair		852 669-49
1	Handle		852 670-49
1	Pvc-top, steel edges	1000 x 750	836 723-79
1	Corner hooks		848 336-49
1	Horizontal tube M900	873	840 104-49
2	Fixed castors	Ø100	1988
2	Swivel castors	Ø100	1987
1	Perforated panel	870 x 389	861 516-49
1	Suspension rail M900	895	859 152-49
6	Plastic box 1525-5		1525-5
1	Fixing set		870 811-00
1	Drawer unit 53/36	530 × 640 × 360	5336 004-07



Heavy-duty trolley 3, code C 750 07 103 Size 1000 x 810 x 1590 mm Top 1000 x 750 mm Worktop height 850 mm

Fitter's trolley

A fitter's trolley lets you take your supplies and tools wherever you go, while keeping them organised. Rubber mats and ESD-mats for shelves available separately.

The fitter's trolleys are equipped with four swivel castors (Ø 125 mm), two of which have brakes. Fitter's trolley can be combined with all M750 accessories.

Fitter's trolleys

Name	Module	Size W x D x H mm	Max load kg	Code	Code ESD
Fitter's trolley 1	M750	790 x 760 x 875	300	C730 41 001	C730 49 001
Fitter's trolley 2	M750	790 x 760 x 875	300	C730 41 002	C730 49 002
Fitter's trolley 3	M750	790 x 760 x 875	300	C730 41 003	-
Fitter's trolley, frame	M750	790 x 760 x 875	300	C730 41 000	C730 49 000

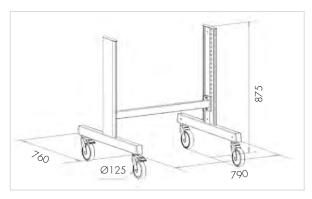
Fitter's trolley accessories

Name	Module	Size W x D x H mm	Max load kg	Code ESD
Lower shelf M750 x 728	M750	710 x 728 x 33	100	TMTLS7-49
Steel shelf M750 x 650 + brackets	M750	718 x 650 x 33	100	TMTS7-49
Adjustable shelf M750 x 650	M750	718 x 650 x 37	100	TMTAS7-49
Adjustable shelf M750 x 650, stepless depth adjustment	M750	718 x 650 x 37	50	TMTSAS7-49

Fitter's trolleys can be combined with M750 accessories.

Mats for shelves

Suitability	Module	Size WxDmm	Code	Code ESD
Lower shelf TMTLS7-49	M750	705 x 723	725739-00	725747-00
Steel shelf TMTS7-49	M750	713 x 645	725735-00	725743-00
Adjustable shelf TMTAS7-49 and TMTSAS7-49	M750	678 x 600	860548-00	860318-00









Fitter's trolley 2



Fitter's trolley 3 Fitter's trolley 3 includes 6 cone racks. Tool holders, page 176, ordered separately.

Fitter's trolley frame

Cone rack M750 for tool holders HSK, Capto, ISO

Name	Size $W \times D \times H$ mm	Max load kg	Code
Cone rack M750	742 x 206 x 95	50	890729-49
See tool holders on page 176.			



Cone rack M750

Tool trolley

Sturdy tool trolley for workshop and garage environment. Tool trolley is very practical working surface with drawers and cabinets to store tools and components. Push handle and lightly rolling castors makes moving the trolley easy where ever needed. Several combinations available.

The tool trolleys have drawers with actual full opening telescopic ball-race rails. Maximum load 60 kg per drawer and 50 kg per shelf. Two fixed castors and two swivel castors with brakes (\emptyset 100). Steel or vinyl top 910 x 525 x 30 mm.

Tool Trolley 1

Size W x D x H mm	Max load kg	Code steel top	Code vinyl top
910 x 525 x 880	300	Twin45-001-41	Twin45-101-41
5 fully opening drawers and 1	cabinet. All lock	able. Cabinet has 1 heig	ht adjustable shelf.

Tool Trolley 2

Size	Max	Code	Code
W x D x H mm	load kg	steel top	vinyl top
910 x 525 x 880	300	Twin45-002-41	Twin45-102-41

2 fully opening drawers and 2 cabinets. All lockable. Both cabinets have 1 height adjustable shelf.

Tool Trolley 3			
Size W x D x H mm	Max load kg	Code steel top	Code vinyl top
910 x 525 x 880	300	Twin45-003-41	Twin45-103-41

8 lockable fully opening drawers.

Tool Trolley 4

Size W x D x H mm	Max load kg	Code steel top	Code vinyl top
910 x 525 x 880	300	Twin45-004-41	Twin45-104-41
9 lockable fully opening drawers.			

Tool trolley 1







Tool Trolley 5

Size W x D x H mm	Max load kg	Code steel top	Code vinyl top
910 x 525 x 880	300	Twin45-005-41	Twin45-105-41
4 lockable fully opening drawe	ers and 2 open h	neight adjustable shelves.	Shelves with raised

edges.



Perforated panel kit

Size W x D x H mm	Code
780 x 30 x 685	890 768-49
Practical perforated panel kit for tool hooks can be mounted on tool trolley.	



Perforated panel kit

Drawer interiors for tool trolley

Divider set 1

Model	Code
Drawer 45/100	872 991-49
Drawer 45/ 150 and 45/200	872996-49
4 x horizontal dividers 375	

Divider set 2

Model	Code
Drawer 45/100	872 992-49
Drawer 45/ 150 and 45/200	872 997-49
1 x vertical divider, 8 x divider plate 185	

Divider set 3

Model	Code
Drawer 45/100	872 993-49
Drawer 45/ 150 and 45/200	872998-49
1 x vertical divider, 4 x divider plate 125, 4 x divider plate 250	

Divider set 4

Model	Code
Drawer 45/100	872 994-49
Drawer 45/ 150 and 45/200	8729 99-49
2 x vertical divider, 12 x divider plate 125	









Stacking bin trolley

A storage system for stores, production facilities and warehouses. It is easily moved to wherever it is needed. You can configure the trolley to match your needs.

- Double-sided trolley for stacking bins
- Powder-coated (light grey, RAL 7035), steel-frame trolley with a fixed bottom shelf
- Up to 112 stacking bins can be attached to one trolley, must be ordered separately
- Four different sizes of stacking bins to choose from
- Height adjustable ergonomic push handle
- Sixteen step-by-step height adjustable bin rails, eight bin rails per side, length of bin rails 742 mm
- Height of the bin rails can be adjusted easily without tools
- Four swivel castors (Ø 100 mm), two with brakes
- Module M750, all the upright tube accessories are available

Trolley BT-170B

Size $W \times D \times H$ mm	Max load kg	Code	Code ESD	
790 x 760 x 1770	300*	BT-170B	BT-170B ESD	
*Load capacity for bin r	ail 50 kg			

Suitable stacking bins

Code	Quantity/rail	Max. quantity/trolley
1015	7 pcs	112 pcs
1520	5 pcs	80 pcs
1525	5 pcs	80 pcs
1930	4 pcs	64 pcs
Details of stacking hins can be found on page 202		

Details of stacking bins can be found on page 202



Add accessories as needed!

Accessories starting from page 61. All module M750 accessories suit stacking bin trolley.



Bottle holder Ø 100



Equipment tray



Tool panel



1 x trolley BT-170B 40 x blue stacking bin 1520-6 32 x blue stacking bin 1930-6

Cabinet trolley for small-parts storage cabinets

This assembly holds 8 cabinets, which must be ordered separately. This double sided trolley has 4 swivel castors (Ø 100 mm), two of which have brakes. One steel bottom shelf comes as standard. Height-adjustable ergonomic push handle makes the trolley easy to move.

Powder-coated (light grey, RAL 7035) steel frame with a fixed bottom shelf. Height of the fixing rails can be adjusted easily without tools. Module M750, all the upright tube accessories are available for cabinet trolley.

Trolley BT-550B

Size $W \times D \times H$ mm	Max load kg	Code	Code ESD
790 x 760 x 1770	300	BT-550B	BT-550B ESD
Maximum eight small-po	arts cabinets, 4 on ea	ch side, to be ord	ered separately.

Suitable small-parts storage cabinets

Code	Includes small drawers	Small drawer dimensions W x D x H
550-3	L-00 (60 pcs)	55 x 175 x 37
551-3 551-4ESD	L-01 (48 pcs) L-61-4ESD (48 pcs)	69 x 175 x 37 69 x 170 x 40
552-3	L-02 (24 pcs)	138 x 175 x 37
554-3 554-4ESD	L-04 (24 pcs) L-64-4ESD (24 pcs)	92 x 175 x 59 92 x 170 x 62
556-3	L-06 (8 pcs)	277 x 175 x 59
557-3	L-07 (12 pcs)	138 x 175 x 81
550C-3	L-01 (24 pcs) L-04 (6 pcs) L-06 (2 pcs)	69 x 175 x 37 92 x 175 x 59 277 x 175 x 59

Details of series 550 can be found on page 192.



1 x trolley BT-550B 8 x small-parts storage cabinets 551-4ESD



Add accessories as needed!

Here are some examples of accessories suitable for trolley BT-550B. See page 61 for full range of module M750 accessories.



Tablet bracket



Document holder A4



Versatile drawer units



We provide a comprehensive range of different drawer units for a variety of purposes. You can fix any drawer unit from the same series under a worktop or on a plinth, or equip them with castors to take along to your next workstation.

Efficient storage and control

Our drawer units are great for storing tools and supplies. It is surprising how much time is spent finding tools and other items if they are not stored systematically. The versatile interior combinations of our drawer units guarantee that your supplies are always at hand and in good order.

A comprehensive range of drawer units

We promise that you will find a drawer unit that meets your requirements in our comprehensive range. You can choose from several different heights and drawer and interior combinations. We have selected some combinations for this brochure. For more options, please contact: sales@treston.com.





Light steel cabinet LMC

These steel cabinets are an ideal way of providing individual secure storage for your staff. Drawers are mounted on telescopic ball race slides. Four cabinet sizes, including one drawer/cupboard combination. The cabinet frames are epoxy powder coated steel; drawer fronts are composite board with aluminium handles. Colour light grey, RAL 7035. Mount on benches with brackets (included).

Suitable for WB/TP/TPB/TPH workbenches and SAP/WTR trolleys









Light steel cabinet, load capacity 15 kg/drawer, 70 % opening

LMC01	LMC02	LMC04	LMC04D
LMC01 ESD	LMC02 ESD	LMC04 ESD	LMC04D ESD
370 x 460 x 135	370 x 460 x 245	370 x 460 x 455	370 x 460 x 455
1 x 100	2 × 100	4 x 100	1 x 100 + cupboard, height 300 mm, open to right
	LMC01 ESD 370 x 460 x 135	LMC01 ESD LMC02 ESD 370 x 460 x 135 370 x 460 x 245	LMC01 ESD LMC02 ESD LMC04 ESD 370 x 460 x 135 370 x 460 x 245 370 x 460 x 455

Internal drawer dimensions: 278 x 438 x 75 mm

Cover LMCK2

Description	Code
Needed for mounting cabinets to WB benches and WTR trolley.	LMCK2



Drawer units 30 and 35

These drawer units are fastened under a workbench to provide storage space. Choose from single drawer, two drawers or drawer cabinet. If additional drawers are needed, they can be easily attached to each other. The drawers can be locked to protect the contents.

Drawer cabinet 35/47 is suitable for storing upright folders.









Drawer units 30 and 35, load capacity 10 kg/drawer, 80 % opening

Internal drawer dimensions:	255 x 400 x 120 mm	255 x 400 x 75 mm	300 x 400 x 70 mm
Includes drawers (outer height mm)	1 x 150	2 x 110	1 x 110 + cupboard , height
Outer dims $W \times D \times H mm$	300 x 454 x 150	300 × 454 × 220	350 × 470 × 470
Code	859 330-49	859 340-49	860 972-49
	30/15	30/22	35/47

Fastening sets for drawer unit 30 and 35 (should be selected according to the type of the workbench)

Depth	600 mm	700 mm	750 mm	800 mm	900 mm
Concept, allen key adjustable	890 653-49	-	890 653-49	-	890 653-49
Concept, hand crank adjustable	-		890 653-49		890 653-49
Concept, motor adjustable	-	-	854 463-49	-	854 463-49
TED	-	-	-	855 057-49	-
TP / TPH / TPB	-	855 054-49	-	-	855 054-49
WB	-	-	-	855 054-49	-

Not adapted to Concept handcrank and motor adjustable bench (depth 600 mm).

Drawer unit 30/22 is also available with a secure and up-to-date electronic code lock.

This electronic locking system replaces keys with a numerical code. The code is easy to change when needed, for example, for a different user and thus this drawer unit is an excellent choice when high convenience and confidentiality are needed.

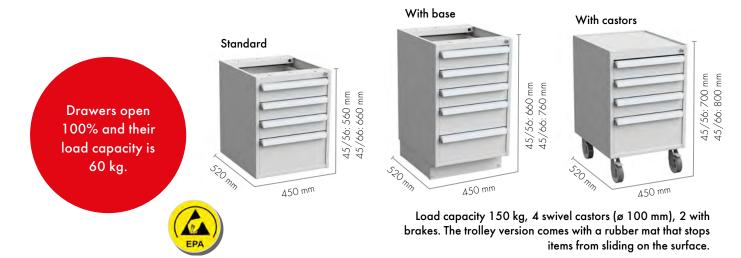
The locking system is operated with 2 x AAA batteries and is thus independent from an external power supply. Due to an automatic low power (sleep) mode, the batteries last long, and even when the battery power is low, the lock can still be opened 300 more times.

Drawer unit 30/22 with electronic code lock, order code 720010-49.



Drawer unit 45

Centrally locked high quality steel drawer units for storage of tools and small components. Mounted under workbenches with brackets. Also available with castors as a trolley version. Drawer units are epoxy powder coated in grey, RAL 7035. Central locking. Full width drawer handle in anodised aluminium. Smooth and quiet telescopic ball-race runners with 100% opening of the drawers. Load-bearing capacity is 60 kg per drawer. Our drawer units are suitable for use in EPAs. The mobile trolleys are available in both ESD and non- ESD versions.



- Choose the drawer unit according to your needs; with castors, base or no base.
- Drawer units with castors are also available as non ESD-versions (code 41 instead of 49).

Internal drawer dimensions mm			
Width 380 Depth 500			
Outer height mm	Inner height mm		
100	90		
150	140		
200	190		
300	290		

1. Drawer unit 45/14-1

Drawers	Code
	Standard
100 x 1	603 49 001
2. Drawer unit 45/26-1	
2. Drawer unit 45/26-1 Drawers	Code
	Code Standard

3. Drawer unit 45/56-2

Drawers	Code	Code	Code
	Standard	With base	With castors
100 x 2, 150 x 2	606 49 102	606 49 202	606 49 302

4. Drawer unit 45/56-3

Drawers	Code Standard	Code With base	Code With castors	
100 x 3, 200 x 1	606 49 103	606 49 203	606 49 303	





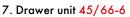


5. Drawer unit 45/66-1

Drawers	Code	Code	Code
	Standard	With base	With castors
100 x 6	607 49 101	607 49 201	607 49 301

6. Drawer unit 45/66-2

Drawers	Code	Code	Code
	Standard	With base	With castors
100 x 3, 150 x 2	607 49 102	607 49 202	607 49 302



Drawers	Code	Code	Code
	Standard	With base	With castors
100 x 2, 200 x 2	607 49 106	607 49 206	607 49 306

8. Drawer unit 45/66-7

Drawers	Code	Code	Code
	Standard	With base	With castors
200 x 3	607 49 107	607 49 207	607 49 307





Additional drawer units 45/56

		45/56-1	45/56-4	45/56-7	45/56-10	45/56-11
Standard		606 49 101	606 49 104	606 49 107	606 49 110	606 49 111
With base		606 49 201	606 49 204	606 49 207	606 49 210	606 49 211
With castors		606 49 301	606 49 304	606 49 307	-	-
	100	x 5	x l	-	x 2	-
	150	-	-	x 2	-	-
	200	-	x 2	хl	-	x l
	300	-	-	-	хl	x l

Additional drawer units 45/66

		45/66-3	45/66-4	45/66-5	45/66-12	45/66-13	45/66-14	45/66-15
Standard		607 49 103	607 49 104	607 49 105	607 49 112	607 49 113	607 49 114	607 49 115
With base		607 49 203	607 49 204	607 49 205	607 49 212	607 49 213	607 49 214	607 49 215
With castors		607 49 303	607 49 304	607 49 305	-	-	-	-
	100	x 1	-	× 4	x 3	-	x l	-
	150	x 2	× 4	-	-	x 2	-	-
	200	x l	-	x l	-	-	x l	-
	300	-	-	-	x l	x l	x l	x 2

Cabinet 45/56, door right

Cabinet 45/56, door left

•••••	,,	9		, ,	•
	w/o lock	with lock		w/o lock	with lock
Standard	606 49 105	606 49 108	Standard	606 49 106	606 49 109
With plinth	606 49 205	606 49 208	With plinth	606 49 206	606 49 209
With castors	606 49 305	606 49 308	With castors	606 49 306	606 49 309



Cabinets include one bottom shelf and one adjustable shelf, shelf load capacity 50 kg.

Drawer cabinet 45/66, door right			Drawer cabin	et <mark>45/66</mark> , d	oor left
drawer 1 x 100	w/o lock	with lock	drawer 1 x 100	w/o lock	with lock
Standard	607 49 108	607 49 110	Standard	607 49 109	607 49 111
With plinth	607 49 208	607 49 210	With plinth	607 49 209	607 49 211
With castors	607 49 308	607 49 310	With castors	607 49 309	607 49 311

Cabinets include one bottom shelf and one adjustable shelf, shelf load capacity 50 kg.



Fastening sets for drawer unit 45 (should be selected according to the type of the workbench)

600 mm	700 mm	750 mm	800 mm	900 mm
890 653-49	-	890 653-49	-	890 653-49
-		890 653-49		890 653-49
-	-	854 463-49	-	854 463-49
-	855 055-49*	-	-	855 055-49*
-	-	-	855 055-49*	-
-	-	855 058-49	-	855 058-49
	890 653-49 - - - -	890 653-49 - - - - - - 855 055-49* -	890 653-49 - 890 653-49 - 890 653-49 - 890 653-49 - 854 463-49 - 855 055-49* - -	890 653-49 - 890 653-49 - - 890 653-49 - - - 850 653-49 - - - 855 055-49* - - - - 855 055-49* -

Not adapted to Concept handcrank and motor adjustable bench (depth 600 mm).

* Standard drawer unit models include fastening set. For drawer unit models with plinth the fastening set 855 055-49 is available only upon order.

For heavy loads we recommend adding a plinth or castors to the drawer unit.

Cover

Description	Code
Needed for mounting drawer unit 45 to WB benches.	855 060-49

Pencil box

Description	Code	
Add a pencil box in the drawer to organise small items more efficiently.	854 850-49	
Cannot be used together with the drawer divider sets.		

Hanging file support for 45/300 drawer

Size (inner) W x D x H mm	Code
327 x 492 x 150	W872245-49





Drawer interiors

Divider set 1

Model	Code
Drawer 45/100	872 991-49
Drawer 45/ 150 and 45/200	872 996-49
4 x horizontal dividers 375	

Divider set 2

Model	Code
Drawer 45/100	872 992-49
Drawer 45/ 150 and 45/200	872 997-49
1 x vertical divider, 8 x divider plate 185	





Divider set 3

Model	Code
Drawer 45/100	872 993-49
Drawer 45/ 150 and 45/200	872 998-49
1 x vertical divider, 4 x divider plate 125, 4 x divider plate 250	

Divider set 4

Mode	1	Code
Drawe	er 45/100	872 994-49
Drawe	er 45/ 150 and 45/200	872 999-49
2 x ver	rtical divider. 12 x divider plate 125	



For additional divider parts see page 211.


Drawer units with castors are also available as non ESD-versions (code 41 instead of 49).



Drawer unit 53

With these heavy-duty drawer units you can optimise your storage and keep all your items perfectly organised. The safety locking prevents other drawers from opening while one drawer is open (always lock the drawers with key during transport). You can choose the best option from three heights to meet your needs, or add height or width with different drawer unit combinations.

The units with base can also be used as workbench legs on Heavy duty workbench and the smaller drawers are easily fastened under a workbench. The drawer unit with castors has pulling handle and top with rubber mat. It is an excellent choice for a mobile workstation. The version with doors is ideal for storing larger items.



- Choose the drawer unit according to your needs; with castors, base or no base.
- Also available with grey drawers (code 49 instead of 07).
- Drawers open 100 % and their loading capacity is 60 kg.

Internal drawer dimensions mm		
Width 460	Depth 612	
Outer height mm	Inner height mm	
75	60	
100	85	
150	135	
250	235	

1. Drawer unit 53/14-1

Drawers	Code Standard
100 x 1	5314 001-07
2. Drawer unit 53/36-4	
2. Drawer unit 53/36-4 Drawers	Code Standard







3. Drawer unit 53/36-2

Drawers	Code Standard
100 x 3	5336 002-07

4. Drawer unit 53/66-1

<u> </u>		
Code Standard	Code With base	Code With castors
5366 101-07	5366 201-07	5366 301-07
	Standard	Standard With base

6

5. Drawer unit 53/66-2

Drawers	Code	Code	Code
	Standard	With base	With castors
75 x 2, 100 x 3, 150 x 1	5366 102-07	5366 202-07	5366 302-07

6. Drawer unit 53/66-4

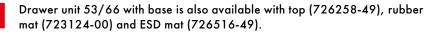
Drawers	Code	Code	Code
	Standard	With base	With castors
75 x 4, 100 x 3	5366 104-07	5366 204-07	5366 304-07

7. Drawer unit 53/66-9

Drawers	Code	Code	Code
	Standard	With base	With castors
100 x 3, 150 x 2	5366 109-07	5366 209-07	5366 309-07

8. Drawer unit 53/66-8

Drawers	Code	Code	Code
	Standard	With base	With castors
100 x 6	5366 108-07	5366 208-07	5366 308-07



Additional drawer units 53

1

	53/36-1	53/36-3	53/66-6	53/66-7	53/66-10	53/66-12
Standard	5336 001-07	5336 003-07	5366 106-07	5366 107-07	5366 110-07	5366 112-07
With base	-	-	5366 206-07	5366 207-07	5366 210-07	5366 212-07
With castors	-	-	5366 306-07	5366 307-07	5366 310-07	5366 312-07
75	4	-	6	8	-	-
100	-	-	-	-	2	-
150	-	2	1	-	1	4
250	-	-	-	-	1	-



More drawer units in our website

Kindly visit Treston website for additional drawer unit 53 models: <u>treston.com/drawers/drawer-unit-53</u>



5





Drawer unit 53/66-13 and 53/66-14 with door

	Code Door right	Code Door left		
Standard	5366 113-07	5366 114-07		
With base	5366 213-07	5366 214-07		
With castors	5366 313-07	5366 314-07		
Cabinets include bottom shelf and one height adjustable shelf				

bottom shelt and one height adjustable she





Door left

Drawer interiors

Divide	er Set	1
--------	--------	---

Model	Code
53/100	873 001-49
53/150&250	873 006-49
3 dividers, 12 middleplates (9x100, 3x150)	

Divider Set 2

Model	Code
53/100	873 002-49
53/150&250	873 007-49
2 dividers, 9 middle plates (9x150)	

Divider Set 3

Model	Code
53/100	873 003-49
53/150&250	873 008-49
1 divider, 5 middle plates (3x150, 2x300)	


Tool troughs, 33, 45 and 70 mm wide	
Model	Code
Drawer 53/75	834 122-00
4 x 33 mm, 3 x 45 mm, 2 x 70 mm	

Pick up boxes

Model	Code
Drawer 53/75&100	851 866-00
Includes 21 pick-up boxes (149 x 85 x 48 mm) with dividers.	

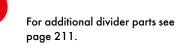
Rubber mat for the drawer bottom

Rubber mat 53 852 717-00	Model	Code
	Rubber mat 53	852 717-00





One example of interior solutions shown in picture.



Drawer unit 53 combinations

It is possible to combine two drawer unit 53 frames with the help of a TWIN set (combination 5). The middle plate can be used to stack two drawer units 53 (combinations 1-4).

Combination 1, Code C53001-07	
Includes	Code
53/66-1	5366 301-07
53/36-4	5336 004-07
Middle plate	854 109-49

Combination 2,	Code C53002-07
----------------	----------------

Includes	Code
53/66-13	5366 313-07
53/36-4	5336 004-07
Middle plate	854 109-49



Combination 5, Code C33003-0/	Combination	3,	Code	C53003-07
-------------------------------	-------------	----	------	-----------

Includes	Code
53/66-1	5366 201-07
53/36-4	5336 004-07
Middle plate	854 109-49

Combination 4, Code C53004-07

Includes	Code
53/66-13	5366 213-07
53/36-4	5336 004-07
Middle plate	854 109-49

3	

	5
Notel Combinations 1-5 have	Always remembe to lock the

Note! Combinations 1-5 have serialized locks. For other combinations serialization can be ordered. Always remember to lock the drawer unit during transport!

Combination 5, Code C53005-07		
Includes	Size mm	Code
53/66-13		5366 113-07
53/66-1		5366 101-07
Twin set		854 108-41

1200 x 750 x 40

TWIN set

Bench top

Name	Size mm	Code
Twin set		854 108-41
Bench top	1200 x 750 x 40	110 995-79

110 995-79

The Twin set includes four swivel castors Ø100 mm, two of which have brakes and plates to fix two frames together. The top is not included in the pack.

Drawer units 70, 90 and 130



You can fit an amazing number of things in these spacious drawer units. Choose the one that best meets your needs from two heights: 110 and 140 cm. The 110-cm-high drawer units include a cover that doubles as a worktop with a rubber mat.

The safety locking prevents other drawers from opening while one drawer is open. The drawer unit can be moved with a pallet truck or a forklift when the base front plate has been removed. The drawers are fully opening and their load capacity is up to 200 kg.



Drawer units 70, 90 and 130 are also available in grey (code 41 instead of 07, e.g. 613 41 004).



All the drawers are fully opening, also available with a load capacity of up to 200 kg!

The drawer units 70, 90 and 130 all have fully opening drawers. The load capacity of the standard drawers is 75 kg, but all the drawer units are available with drawers that have **a load capacity of 200 kg!**

The drawer units with the load capacity of 200 kg are indicated by a product code having an H in the end (e.g. 613 07 001 H).





The drawer units 70, 90 and 130 can be moved with a pallet truck or a forklift when the base front plate has been removed.



The large drawer units 70, 90 and 130 include levelling screws, which help to level the unit on uneven surfaces.

Drawer unit 70





Drawers open 100% and their load capacity is 75 kg or 200 kg.

Internal drawer dimensions mm					
Width 612 Depth 612					
Outer height mm	Inner height mm				
75	49				
100	74				
150	124				
250	224				

1. Drawer unit 70/110-4

Drawers	Code 75 kg	Code 200 kg
75 x 2, 100 x 2, 150 x 2, 250 x 1	613 07 004	613 07 004 H

2. Drawer unit 70/110-4 (grey)

Drawers	Code 75 kg	Code 200 kg
75 x 2, 100 x 2, 150 x 2, 250 x 1	613 41 004	613 41 004 H

3. Drawer unit 70/110-12

Drawers	Code 75 kg	Code 200 kg
75 x 2, 100 x 6, 150 x 1	613 07 012	613 07 012 H

4. Drawer unit 70/110-45

Drawers	Code 75 kg	Code 200 kg
100 × 4, 250 × 2	613 07 045	613 07 045 H

5. Drawer unit 70/140-1

Drawers	Code	Code	
	75 kg	200 kg	
75 x 2, 100 x 5, 150 x 2, 250 x 1	616 07 001	61607001H	

6. Drawer unit 70/140-3

Drawers	Code	Code
	75 kg	200 kg
100 x 4, 150 x 2, 250 x 2	616 07 003	616 07 003 H









7. Drawer unit 70/140-4

Drawers	Code	Code
	75 kg	200 kg
75 x 4, 100 x 2, 150 x 3, 250 x 1	616 07 004	616 07 004 H

8. Drawer unit 70/140-19


Drawers	Code 75 kg	Code 200 kg
75 x 16	616 07 019	616 07 019 H

9. Drawer unit 70/140-23

Drawers	Code	Code		
	75 kg	200 kg		
100 x 8, 150 x 1, 250 x 1	616 07 023	616 07 023 H		

10. Drawer unit 70/140-31

Drawers	Code 75 kg	Code 200 kg
100 x 9, 150 x 2	616 07 031	616 07 031 H



Additional drawer units 70/110

		70/110-1	70/110-2	70/110-3	70/110-13	70/110-20	70/110-21	70/110-32	70/110-33
Code (75 kg)		613 07 001	613 07 002	613 07 003	613 07 013	613 07 020	613 07 021	613 07 032	613 07 033
Code (200 kg)		613 07 001 H	613 07 002 H	613 07 003 H	613 07 013 H	613 07 020 H	613 07 021 H	613 07 032 H	613 07 033 H
	75	-	x 2	-	-	× 8	-	x 12	-
	100	x 2	x 3	x 9	хó	x 3	-	-	x l
	150	х 3	x 3	-	x 2	-	x l	-	x 2
	250	x l	-	-	-	-	x 3	-	x 2

Additional drawer units 70/140

		70/140-2	70/140-14	70/140-20	70/140-24	70/140-26	70/140-28	70/140-36	70/140-37
Code (75 kg)		616 07 002	616 07 014	616 07 020	616 07 024	616 07 026	616 07 028	616 07 036	616 07 037
Code (200 kg)		616 07 002 H	616 07 014 H	616 07 020 H	616 07 024 H	616 07 026 H	616 07 028 H	616 07 036 H	616 07 037 H
	75	× 2	-	-	-	x 10	x 6	x 6	× 2
	100	хó	×б	x 3	x 12	x 3	x 3	x 2	-
	150	x 3	x 4	x 6	-	x 1	x 3	x 2	x 2
	250	-	-	-	-	-	-	×l	x 3



More drawer units in our website

Kindly visit Treston website for additional drawer unit 70 models: <u>treston.com/drawers/drawer-unit-70</u>

Drawer interiors

Tool troughs, 33 and 45 mm wide

Name	Code
Drawer 70/50	837 911-00
Drawer 70/75	837 911-00
8 x 33 mm, 6 x 45 mm	

Tool troughs, 45 and 70 mm wide

Name	Code
Drawer 70/50	837 938-00
Drawer 70/75	837 938-00
6 x 45 mm, 4 x 70 mm	

Pick up boxes

Name	Code
Drawer 70/75	851 867-00
Includes 28 pick-up boxes (149 x 85 x 48 mm) with dividers.	

Divider Set 1

Name	Code
70/75	873 011-49
70/100	873 021-49
70/150 & 250	873 031-49
5 dividers, 18 middle plates (18x100)	

Divider Set 2

Name	Code
70/75	873 012-49
70/100	873 022-49
70/150 & 250	873 032-49
3 dividers, 12 middle plates (12x150)	

Divider Set 3

Name	Code
70/75	873 013-49
70/100	873 023-49
70/150 & 250	873 033-49
1 divider, 4 middle plates (4x300)	













One example of interior solutions shown in picture.

Divider Set 4

Code		
873 014-49		
873 024-49		
873 034-49		

Divider Set 5

Name	Code
70/75	873 015-49
70/100	873 025-49
70/150&250	873 035-49
2 dividers, 8 middle plates (6x150, 2x300)	

Divider Set 6			
Name	Code		
70/75	873 016-49		
70/100	873 026-49		
70/150&250	873 036-49		
3 dividers, 11 middle plates (9x100, 2x300)			

Name	Code
Rubber mat 70	852718-00

+

For additional divider parts see page 211.









Drawer unit 90



Drawers open 100% and their load capacity is 75 kg or 200 kg.

Internal drawer dimensions mm				
Width 810 Depth 612				
Outer height mm Inner height mm				
75	49			
100	74			
150	124			
250	224			

1. Drawer unit 90/110-4

Drawers	Code	Code		
	75 kg	200 kg		
75 x 2, 100 x 2, 150 x 2, 250 x 1	614 07 004	614 07 004 H		

2. Drawer unit 90/110-4 (grey)

Drawers	Code 75 kg	Code 200 kg
75 x 2, 100 x 2, 150 x 2, 250 x 1	614 41 004	614 41 004 H

3. Drawer unit 90/110-2

Drawers	Code 75 kg	Code 200 kg
75 x 2, 100 x 3, 150 x 3	614 07 002	614 07 002 H

4. Drawer unit 90/110-13

Drawers	Code	Code
	75 kg	200 kg
100 x 6, 150 x 2	614 07 013	614 07 013 H

5. Drawer unit 90/110-33

Drawers	Code	Code
	75 kg	200 kg
100 × 1, 150 × 2, 250 × 2	614 07 033	614 07 033 H

6. Drawer unit 90/110-34

Drawers	Code	Code
	75 kg	200 kg
150 x 6	614 07 034	614 07 034 H











7. Drawer unit 90/140-1

Drawers	Code 75 kg	Code 200 kg
75 x 2, 100 x 5, 150 x 2, 250 x 1	617 07 001	617 07 001 H

8. Drawer unit 90/140-3

Drawers	Code 75 kg	Code 200 kg
100 x 4, 150 x 2, 250 x 2	617 07 003	617 07 003 H

9. Drawer unit 90/140-4

Drawers	Code	Code
	75 kg	200 kg
75 x 4, 100 x 2, 150 x 3, 250 x 1	617 07 004	617 07 004 H

10. Drawer unit 90/140-19

Drawers	Code 75 kg	Code 200 kg
75 x 16	617 07 019	617 07 019 H



Additional drawer units 90/110

				~~ / ~ ~ ~ ~					
		90/110-1	90/110-3	90/110-20	90/110-21	90/110-43	90/110-44	90/110-45	90/110-46
Code (75 kg)		614 07 001	614 07 003	614 07 020	614 07 021	614 07 043	614 07 044	614 07 045	614 07 046
Code (200 kg)		614 07 001 H	614 07 003 H	614 07 020 H	614 07 021 H	614 07 043 H	614 07 044 H	614 07 045 H	614 07 046 H
	75	-	-	x 8	-	x 2	-	-	× 8
	00	x 2	x 9	x 3	-	-	x 3	× 4	-
	50	x 3	-	-	x 1	-	× 4	-	x 2
2	50	x l	-	-	x 3	х З	-	x 2	-

Additional drawer units 90/140

		90/140-2	90/140-14	90/140-23	90/140-24	90/140-26	90/140-28	90/140-31	90/140-34
Code (75 kg)		617 07 002	617 07 014	617 07 023	617 07 024	617 07 026	617 07 028	617 07 031	617 07 034
Code (200 kg)		617 07 002 H	617 07 014 H	617 07 023 H	617 07 024 H	617 07 026 H	617 07 028 H	617 07 031 H	617 07 034 H
	75	× 2	-	-	-	x 10	×б	-	-
	100	× 6	x 6	x 8	x 12	x 3	× 3	x 9	-
	150	× 3	× 4	x 1	-	x l	× 3	× 2	× 8
	250	-	-	x 1	-	-	-	-	-



More drawer units in our website

Kindly visit Treston website for additional drawer unit 90 models: <u>treston.com/drawers/drawer-unit-90</u>

Drawer interiors

Tool troughs, 33 and 45 mm wide

Name	Code
Drawer 90/75	837 913-00
8 x 33 mm, 9 x 45 mm	
Tool troughs leave 50 mm free space on one side c	of the drawer.

Tool troughs, 45 and 70 mm wide

Name	Code
Drawer 90/75	837 914-00
9 x 45 mm, 4 x 70 mm	
Tool troughs leave 50 mm free space on one side of the draw	/er.

Pick up boxes

Name	Code
Drawer 90/75	851 870-00
Includes 35 pick-up boxes (149 x 85 x 48 mm) with dividers.	

Divider Set 1

Name	Code
90/75	873 041-49
90/100	873 051-49
90/150 & 250	873 061-49
7 dividers, 24 middle plates (24x100)	

Divider Set 2

Name	Code
90/75	873 042-49
90/100	873 052-49
90/150 & 250	873 062-49
6 dividers, 21 middle plates (15x100, 6x150)	

Divider Set 3

Name	Code
90/75	873 043-49
90/100	873 053-49
90/150 & 250	873 063-49
5 dividers, 17 middle plates (15x100, 2x300)	













Divider Set 4

Name	Code
90/75	873 044-49
90/100	873 054-49
90/150 & 250	873 064-49
4 dividers, 14 middle plates (6x100, 6x150, 2x300)	

Divider Set 5

Name	Code
90/75	873 045-49
90/100	873 055-49
90/150 & 250	873 065-49
3 dividers, 10 middle plates (6x100, 4x300)	





Divider Set 6

Name	Code
90/75	873 046-49
90/100	873 056-49
90/150 & 250	873 066-49
5 dividers, 18 middle plates (6x100, 12x150)	



Divider Set 7

Name	Code
20/75	873 047-49
20/100	873 057-49
20/150 & 250	873 067-49
1 middle plates (4x800)	0



Rubber mat for the drawer bottom

Name	Code
Rubber mat 90	854 080-00



For additional divider parts see page 211.

Drawer unit 130





Drawers open 100% and their load capacity is 75 kg or 200 kg.

Internal drawer dimensions mm		
Width 1226	Depth 612	
Outer height mm	Inner height mm	
75	49	
100	74	
150	124	
250	224	

1. Drawer unit 130/110-1

Drawers	Code	Code
	75 kg	200 kg
100 x 2, 150 x 3, 250 x 1	615 07 001	615 07 001 H

2. Drawer unit 130/110-3

Drawers	Code 75 kg	Code 200 kg
100 x 9	615 07 003	615 07 003 H



3. Drawer unit 130/110-4

Drawers	Code	Code
	75 kg	200 kg
75 x 2, 100 x 2, 150 x 2, 250 x 1	615 07 004	615 07 004 H

4. Drawer	unit	130/110	-4 (grey)
4. Dianci	0	100/110	- (9,6)

Drawers	Code 75 kg	Code 200 kg
75 x 2, 100 x 2, 150 x 2, 250 x 1	615 41 004	615 41 004 H

5. Drawer unit 130/110-34

Drawers	Code 75 kg	Code 200 kg
150×6	615 07 034	615 07 034 H

6. Drawer unit 130/140-1

Drawers	Code	Code
	75 kg	200 kg
75 x 2, 100 x 5, 150 x 2, 250 x 1	618 07 001	618 07 001 H









7. Drawer unit 130/140-19

Drawers	Code 75 kg	Code 200 kg
75 x 16	618 07 019	618 07 019 H

8. Drawer unit 130/140-31

Drawers	Code	Code
	75 kg	200 kg
100 x 9, 150 x 2	618 07 031	618 07 031 H

9. Drawer unit 130/140-34

Drawers	Code 75 kg	Code 200 kg
150 x 8	618 07 034	618 07 034 H

10. Drawer unit 130/140-42

Drawers	Code	Code
	75 kg	200 kg
100 × 1, 150 × 4, 250 × 2	618 07 042	618 07 042 H



Additional drawer units 130/110

		130/110-2	130/110-13	130/110-20	130/110-21	130/110-33	130/110-43	130/110-44	130/110-45
Code (75 kg)		615 07 002	615 07 013	615 07 020	615 07 021	615 07 033	615 07 043	615 07 044	615 07 045
Code (200 kg)		615 07 002 H	615 07 013 H	615 07 020 H	615 07 021 H	615 07 033 H	615 07 043 H	615 07 044 H	615 07 045 H
	75	x 2	-	x 8	-	-	x 2	-	-
	100	x 3	хó	x 3	-	×l	-	x 3	× 4
	150	х 3	x 2	-	x 1	x 2	-	x 4	-
	250	-	-	-	x 3	x 2	x 3	-	x 2

Additional drawer units 130/140

		130/140-2	130/140-3	130/140-4	130/140-23	130/140-24	130/140-26	130/140-28	130/140-35
Code (75 kg)		618 07 002	618 07 003	618 07 004	618 07 023	618 07 024	618 07 026	618 07 028	618 07 035
Code (200 kg)		618 07 002 H	618 07 003 H	618 07 004 H	618 07 023 H	618 07 024 H	618 07 026 H	618 07 028 H	618 07 035 H
	75	× 2	-	× 4	-	-	× 10	x 6	x 8
	100	хб	× 4	× 2	× 8	x 12	× 3	x 3	x 6
	150	x 3	x 2	x 3	x 1	-	хl	x 3	-
	250	-	× 2	x 1	x 1	-	-	-	-



More drawer unit in our website

Kindly visit Treston website for additional drawer unit 130 models: <u>treston.com/drawers/drawer-unit-130</u>

Drawer interiors

Divider Set 1

Name	Code
130/75	873 071-49
130/100	873 081-49
130/150 & 250	873 091-49
11 dividers, 36 middle plates (36x100)	

Divider Set 2

Name	Code
130/75	873 072-49
130/100	873 082-49
130/150 & 250	873 092-49
9 dividers, 30 middle plates (18x100, 12x150)	

Divider Set 3

Name	Code
130/75	873 073-49
130/100	873 083-49
130/150 & 250	873 093-49
7 dividers, 22 middle plates (18x100, 4x300)	

Divider Set 4

Name	Code
130/75	873 074-49
130/100	873 084-49
130/150 & 250	873 094-49
7 dividers, 23 middle plates (9x100, 12x150, 2x300)	

Divider Set 5	
Name	Code
130/75	873 075-49
130/100	873 085-49
130/150 & 250	873 095-49
7 dividers, 16 middle plates (16x150)	

Divider Set 6

Name	Code
130/75	873 076-49
130/100	873 086-49
130/150 & 250	873 096-49
5 dividers, 16 middle plates (12x150, 4x300)	













* One example of interior solutions shown in picture.

Divider Set 7

Divider Set 8

130/150 & 250

4 middle plates (4x1200)

Tool troughs, 33 and 45 mm wide

Tool troughs, 45 and 70 mm wide

Name

Name

Name

Drawer 130/75 12 x 45 mm, 8 x 70 mm

Pick up boxes

Drawer 130/75

Name

Drawer 130/75

16 x 33 mm, 12 x 45 mm

130/75

130/100

Name	Code
130/75	873 077-49
130/100	873 087-49
130/150 & 250	873 097-49
3 dividers, 12 middle plates (12x300)	

Code

Code

Code 837 939-00

Code

851 872-00

837 912-00

873 078-49

873 088-49

873 098-49





ALC: NO DE LA COMPACIÓN DE LA C	









Name	Code
Rubber mat 130	854 082-00



Includes 56 pick-up boxes (149 \times 85 \times 48 mm) with dividers.

For additional divider parts see page 211.



FiFo Flow Rack



Treston FiFo Flow Rack is a flexible shelving, storage and picking solution. It brings the items from the warehouse nearby the production, assembly or packing station. Ensures the needed parts are at hand and no time is wasted searching for items, supporting LEAN operations. FiFo (First in First out) flow ensures the oldest components are available first and the inventory is at a good level. Reduce errors and allow personnel to concentrate on the work at hand improving quality.



No tools needed to easily modify for different size bins and items.



Quick and easy to assemble and adjust. Only an allen key needed to assemble. An included magnetic spirit level helps when levelling the feet with a wrench.



Easy to accessorize, wide selection of accessories. Can be turned into a workstation with an additional shelf.



FiFo Flow Rack

Name	Suitability of bins	Module	Size W x D x H mm	Max load kg	Code ESD
1 FiFo Flow Rack	24 pcs Treston stacking bins 1940 or similar.	M900	933 x 805 x 1860	700	TFR900-49
	24 pcs Treston stacking bins 3040, 24 pcs 300 x 400 euroboxes or similar.	M1350	1385 x 805 x 1860	700	TFR1350-49
2 FiFo Flow Rack,	24 pcs Treston stacking bins 1940 or similar.	M900	933 x 735 x 1860	700	TFR900RE-49
rear extension	24 pcs Treston stacking bins 3040, 12 pcs 300 x 400 euroboxes or similar.	M1350	1385 x 735 x 1860	700	TFR1350RE-49
3 FiFo Flow Rack,	24 pcs Treston stacking bins 1940 or similar	M900	933 x 805 x 1860	700	TFR900SE-49
side extension	24 pcs Treston stacking bins 3040, 24 pcs 300 x 400 euroboxes or similar.	M1350	1385 x 805 x 1860	700	TFR1350SE-49
4 FiFo Flow Rack,	24 pcs Treston stacking bins 1940 or similar.	M900	933 x 735 x 1860	700	TFR900SRE-49
side-rear extension	24 pcs Treston stacking bins 3040, 12 pcs 300 x 400 euroboxes or similar.	M1350	1385 x 735 x 1860	700	TFR1350SRE-49
Rack includes 3 roller top	os which are adjustable without any tools. Each roller top includes 8 pcs roller prof	iles and 3 p	cs guide plates.		

Many other bin size options are suitable by adding or removing roller profiles and guide plates.

FiFo Flow Rack with steel shelves

Name	Suitability of bins	Module	Size W x D x H mm	Max load kg	Code ESD
FiFo Flow Rack, steel shelves	24 pcs Treston stacking bins 1940 or similar. 32 pcs Treston stacking bins 3040, 300 x 400 euroboxes or similar. Alternatively 48 pcs Treston stacking bins 1940 or similar.	M900 M1350	933 x 805 x 1860 1385 x 805 x 1860	700 700	TFR900SS-49 TFR1350SS-49





Extendable with rear and side modules – with as many modules as needed.



FiFo Flow Rack accessories

Name	Description	Module	Size W x D x H mm	Max load kg	Code ESD
1 Roller top	An extra roller top increases the space for the bins in the FiFo flow rack.	M900	852 x 766 x 105	220	TFRRT900-49
	Includes fixing brackets.	M1350	1279 x 766 x 105	220	TFRRT1350-49
2 Roller top,	An extra roller top of rear extension increases the space for the bins in N	M900	852 x 766 x 105	220	TFRRT900RE-49
rear extension	rear extension FiFo flow rack. Includes fixing brackets.	M1350	1279 x 766 x 105	220	TFRRT1350RE-49
3 Additional shelf for Fifo Flow	An extra steel shelf increases the space for the bins in steel shelves version of FiFo flow rack. Includes fixing brackets.	M900	852 x 789 x 53	220	TFRAS900-49
Rack with steel shelves		M1350	1310 x 789 x 52	220	TFRAS1350-49
4 Roller profile set, 4 pcs	Extra roller profiles and guide plates allow you to increase storage		29 x 734 x 37		TFRRS-49
Guide plate set, 3 pcs	space by using smaller bins in your FiFo flow rack.		2×718×70		TFRGP-49
5 Perforated panel set, 2 pcs (left, right)	With perforated panels you can cover both side of FiFo flow rack. With panel hooks you can use the side panels easily as tool storage as well.	the	15 x 736 x 812		TFRPP-49
6 Castor set ESD*	Castor set for Treston FiFo Flow Rack M900 ESD			300	TFR900CS-49
	Castor set for Treston FiFo Flow Rack M1350 ESD			300	TFR1350CS-49
* Also non-ESD castors available	e, use code TFR900CS-41 / TFR1350CS-41.				





Shelves and cabinets



Shelves and cabinets help keep the workplace in good order. During selection the space available and load capacity required must be taken into account. Shelving units are also excellent as room dividers. ESD protection is also available.

Extended tool life

The service life and condition of tools can be significantly improved through their appropriate storage. They can be stored in their own places, protected from dust and dirt, in a locked cabinet.

A versatile storage solution is created by using suitable accessories

An open shelf is not always the best way to store things. Tools, expensive equipment, and small items need another type of solution. Through using lockable drawers or adding doors and panels, an open shelving system is turned into a versatile storage solution. Drawers can be fitted with a variety of interior combinations, to suit the tools stored in them.

Storage system is modifiable

A storage system is built around the basic component: extension parts, doors, screens, and other accessories can be added to create an efficient overall solution. In addition the shelf heights can easily be adjusted as needed. Even the load capacity can be increased by adding additional supports.

Heavy storage system is designed for heavy items

When the items are heavy, shelves need to be very strong as well. Computer servers or large measurement instruments can be surprisingly heavy. A heavy storage system is designed for load capacities of up to 400 kg/shelf.





Industrial cabinets allow for a tidy, efficient working environment

No unnecessary time should be spent looking for tools and materials. This interrupts work and causes stress. In a well-equipped cabinet, everything is where it should be. A ready-assembled cabinet is easy to move to the most convenient location. There are levelling screws under the cabinet. This makes it easy to adjust the cabinet so that it stands straight on uneven surfaces. Most module-750 and -500 accessories, such as shelves, drawer units, perforated panels, and pull-out shelves, can be used in selecting accessories for the cabinet.

Shelving system

Shelving system can be built as a combination of cabinets and shelves and you can use it as a space divider. The storage system is available in two standard heights: 200 cm and 240 cm and two widths: 80 cm and 100 cm.

Standard bays

Name	Size W x D mm	Code
Standard bay 80/30/200	824 × 300 × 2000	C 313 49 001P
Standard bay 80/40/200	824 × 400 × 2000	C 314 49 001P
Standard bay 100/30/200	1024 × 300 × 2000	C 313 49 002P
Standard bay 100/40/200	1024 x 400 x 2000	C 314 49 003P
Standard bay 100/50/200	1024 x 500 x 2000	C 315 49 001P
Standard bay 100/60/200	1024 x 600 x 2000	C 316 49 001P
Standard bay 80/40/240	824 × 400 × 2400	C 314 49 002P
Standard bay 100/40/240	1024 × 400 × 2400	C 314 49 004P
Standard bay 100/50/240	1024 x 500 x 2400	C 315 49 002P
Standard bay 100/60/240	1024 × 600 × 2400	C 316 49 002P

Extension bays

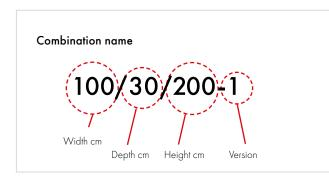
Size W x D mm	Code
804 × 300 × 2000	C 323 49 001P
804 × 400 × 2000	C 324 49 001P
1004 x 300 x 2000	C 323 49 002P
1004 × 400 × 2000	C 324 49 003P
1004 × 500 × 2000	C 325 49 001P
1004 × 600 × 2000	C 326 49 001P
804 × 400 × 2400	C 324 49 002P
1004 × 400 × 2400	C 324 49 004P
1004 × 500 × 2400	C 325 49 002P
1004 × 600 × 2400	C 326 49 002P
	804 x 300 x 2000 804 x 400 x 2000 1004 x 300 x 2000 1004 x 400 x 2000 1004 x 500 x 2000 1004 x 600 x 2000 804 x 400 x 2400 1004 x 400 x 2400 1004 x 500 x 2400

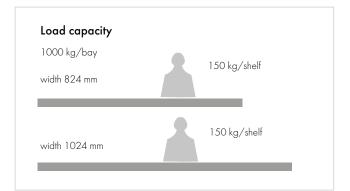
All standard and extension bays include 6 shelves. For additional shelves see page 166.



The W x D x H rule

All our dimensions follow a WDH rule, where the first dimension is the width (W), the middle the depth (D), and the last the height (H).





Shelving system combinations

100	/30/200-8	C 340 07 108	
Qty	Name	Size mm	Code
3	End frame/open	300 × 2000	830 615-49
8	Shelf+brackets	1000 x 300	852 175-49
4	Perforated panel	983 x 500	852 145-07
2	Cross support pair	1000	852 176-49

Size mm

1000 x 400

1030 x 430 x 2010

Code

C 344 07 000

852 231-49



	1
-	



100/40/200-1 C 344 07 001

Cabinet 100/40/200

Qty Name

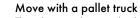
Shelf

1 4

Qty	Name	Size mm	Code
1	Cabinet 100/40/200	1030 x 430 x 2010	C 344 07 000
2	Shelf	1000 x 400	852 231-49
2	Perforated panel	983 x 500	852 145-07
3	Drawer 400	920 x 345 x 107	834 513-49

100/40/200-9 C 340 07 109

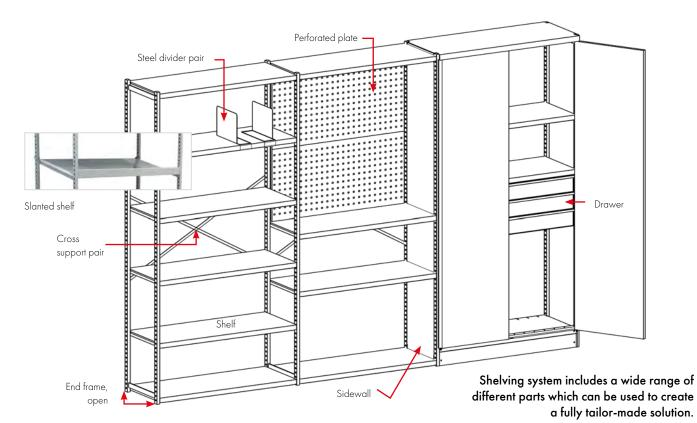
Qty	Name	Size mm	Code
2	End frame/open	400 × 2000	830 895-49
14	Shelf+brackets	1000 × 400	852 231-49
2	Cross support pair 1000		852 176-49
2	Perforated panel	983 x 500	852 145-07
1	Cabinet 100/40/200	1030 × 430 × 2010	C 344 07 000



The cabinet can be moved with a pallet truck or a forklift when the plinth front panel has been removed. Cabinets are equipped with adjustment screws.







Shelving system components

Name	Size D x H mm	Code
End frame, open	300 x 2000	830 615-49
End frame, open	400 × 2000	830 895-49
Sidewall	400 × 2000	859 440-49
End frame, open	500 x 2000	851719-49
Sidewall	500 × 2000	859 450-49
End frame, open	600 x 2000	851725-49
Sidewall	600 x 2000	859 460-49
End frame, open	400 x 2400	851717-49
End frame, open	500 x 2400	851721-49
End frame, open	600 x 2400	851724-49
Cross support pair 1000		852 176-49
Cabinet 100/40/200	1030 x 430 x 2010	C 344 07 000
Cabinet 100/50/200	1030 x 530 x 2010	C 345 07 000
Cabinet 100/60/200	1030 x 630 x 2010	C 346 07 000
Back wall 1000	1000 x 2000	859 447-49
Perforated end plate 400*	340 × 2000	830 917-07
Screw set (fixing back to back)		838 440-51
Perforated panel 1000	983 × 500	852 145-07
Perforated panel for the door	388 x 712	726108-07/49
Additional support for shelf 1000		852 267-49
* suitable for End frame open 400 x 2	000.	
Cabinets supplied in parts.		

Drawers and interior combinations

Name	Size W x D x H mm	Max load kg	Code
Drawer 100/100, for 400 deep cabinet	920 x 345 x 107	30	834 513-49
Drawer 100/100, for 500 deep cabinet	920 x 345 x 107	30	834 514-49
1 Middle divider and middle plates			834 507-49
2 Middle divider and middle plates			834 508-49
3 Middle divider and middle plates			834 509-49
4 Pick up boxes			834 512-00
Drawers also suitable for shelving cabinets o	on page 170.		

Shelves


Name	Size W x D mm $$	Max load kg	Code
Shelf	800 x 300	150	852 235-49
Shelf	800 × 400	150	852 234-49
Shelf	1000 x 300	150	852 175-49
Shelf	1000 x 400	150	852 231-49
Shelf	1000 x 500	150	852 185-49
Shelf	1000 x 600	150	852 187-49
Brackets included.			

Slanted shelves

Name	Size W x D mm	Max load kg	Code
Slanted shelf	1000 x 400	100	852 247-49
Slanted shelf	1000 x 500	100	852 248-49
Brackets included.			

Shelf dividers

Name	Size D x H mm	Code
Steel divider pair	285 x 190	861 116-49
Steel divider pair	385 x 190	861118-49



Heavy shelving system

Heavy shelving system is suitable for large and heavy items. The shelf load capacity is 400 kg and the shelf depth is 70 cm. It can be built as a combination of cabinets, drawers and shelves. The heavy storage system comes in one standard height of 200 cm and two widths: 75 cm and 95 cm.

1.	Standard	bays
----	----------	------

Name	Size $W \times D \times H$ mm	Code		
Standard bay, open	750 x 714 x 2000	C 375 49 001		
Standard bay, closed*	750 x 714 x 2000	C 376 49 001		
Standard bay, open	950 x 714 x 2000	C 395 49 001		
Standard bay, closed*	950 x 714 x 2000	C 396 49 001		
*The standard bay, closed, includes back sheet and closed ends.				

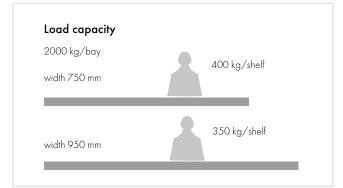
2. Extension bays

Name	Size $W \times D \times H$ mm	Code		
Extension bay, open	705 x 714 x 2000	C 377 49 001		
Extension bay, closed*	705 x 714 x 2000	C 378 49 001		
Extension bay, open	905 x 714 x 2000	C 397 49 001		
Extension bay, closed*	905 x 714 x 2000	C 398 49 001		
*The extension bay, closed, includes back sheet and closed end.				



The W x D x H rule

All our dimensions follow a WDH rule, where the first dimension is the width (W), the middle the depth (D), and the last the height (H).



Heavy shelving system combinations

Code

852 004-49

852 009-49

852 001-49

852 003-49

852 000-07

95/	200-1	C 395 49 001		
Qty	Name	Size mm	Code	
2	End frame/oper	714 x 2000	852 002-49	
6	Shelf 90	860× 714	852 012-49	
1	Cross support p	ir	851 671-49	

C 377 07 002

Size mm

660 x 714

740 x 1990

714 x 2000

660 x 714

700 x 2000

	$\overline{\Lambda}$
\mathbf{X}	
	1
	- 1



Shelf 70 1 Door pair

Base/top 70

Back sheet 70

End frame/closed

75/200-2

Qty Name

2

1

2

5

75/200-28

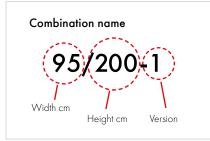
Qty	Name	Size mm	Code
1	Locking shelf	660 x 714	852 007-49
1	End frame/open	714 x 2000	852 002-49
4	Base/top 70	660 x 714	852 004-49
7	Shelf 70	660 x 714	852 003-49
1	Locking element		851 675-49
2	End frame/closed	714 x 2000	852 001-49
2	Drawer 70/75	612×612×75	833 401-07H
2	Drawer 70/100	612×612×100	833 975-07H
2	Drawer 70/150	612×612×150	833 983-07H
1	Drawer 70/250	612 x 612 x 250	833 991-07H
1	Back sheet 70	740 x 1990	852 009-49

75/200-9

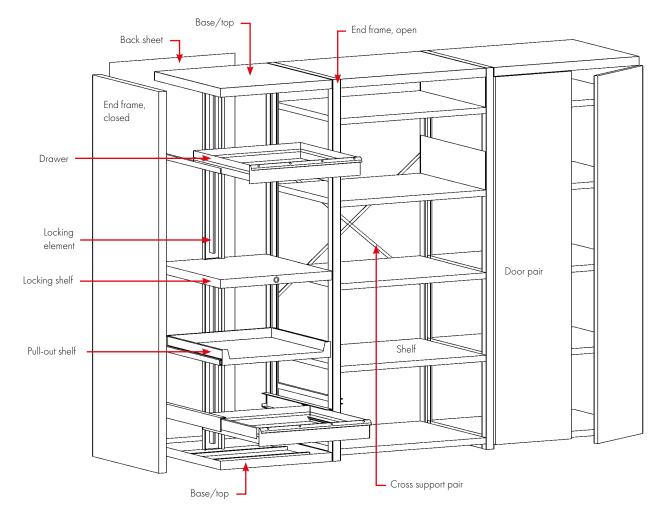
Qty	Name	Size mm	Code
1	Locking shelf	660 x 714	852 007-49
4	Base/top 70	660 x 714	852 004-49
7	Shelf 70	660 x 714	852 003-49
3	End frame/closed	714 x 2000	852 001-49
2	Drawer 70/75	612×612×75	833 401-07H
2	Drawer 70/100	612×612×100	833 975-07H
2	Drawer 70/150	612×612×150	833 983-07H
1	Drawer 70/250	612 x 612 x 250	833 991-07H
2	Back sheet 70	740 x 1990	852 009-49
1	Door pair	700 x 2000	852 000-07
1	Locking element		851 675-49







Heavy shelving system includes a wide range of different parts which can be used to create a fully tailor-made solution.



Heavy shelving system components

Name	Size W x D mm	Max load kg	Code
End frame/open	714 x 2000		852 002-49
End frame/closed	714 x 2000		852 001-49
Base/top 70	660× 714		852 004-49
Base/top 90	860× 714		852 013-49
Cross support pair			851 671-49
Back sheet 70	740 x 1990		852 009-49
Back sheet 90	940 x 1990		852 016-49
Shelf 70	660× 714	400	852 003-49
Shelf 90	860× 714	350	852 012-49
Door pair*	700 x 2000		852 000-07
Door pair*	900 x 2000		852 011-07
Locking shelf 70*	660× 714		852 007-49
Locking shelf 90*	860× 714		852 015-49
Locking element	1000		851 675-49
*Door/locking shelf	equipped with lock		

Heavy shelving system drawers

,					
Name	Size W x D mm	Effective height mm	Max load kg	Opens %	Code
Drawer 70/75	612 x 612 x 75	49	200	100	833 401-07H
Drawer 70/100	612 x 612 x 100	74	200	100	833 975-07H
Drawer 70/150	612 x 612 x 150	124	200	100	833 983-07H
Drawer 70/250	612 x 612 x 250	224	200	100	833 991-07H
Pull-out shelf 70	612 x 612 x 85		200	100	852 017-07H
Pull-out shelf 90	860 x 612 x 85		200	100	852 019-07H
Drawer 90/75	860 x 612 x 75	49	200	100	854 262-07H
Drawer 90/100	860 x 612 x 100	74	200	100	854 246-07H
Drawer 90/150	860 x 612 x 150	124	200	100	854 248-07H
Drawer 90/250	860 x 612 x 250	224	200	100	854 249-07H

Shelving cabinets

The shelving cabinets are pre-assembled. The cabinet has sturdy double leaf-doors, flush fitting handle with two keys. Shelving cabinet can be moved with fork lift. There are leveling screws under the cabinet for adjusting the cabinet straight. Loading capacity 150 kg/shelf, 600 kg/cabinet.

Shelving cabinets are made of epoxy powder coated steel. The frames are painted with light grey RAL 7035 and doors either with blue RAL5007 or with light grey RAL7035.

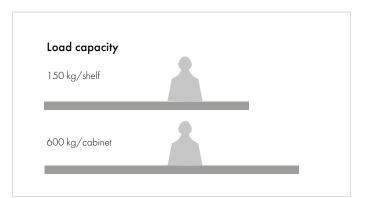


Shelving cabinets (includes 2 or 4 shelves)

Name	Size W x D x H mm	Max load kg	Code blue	Code grey
Shelving cabinet 100/40/200	1030 x 430 x 2010	600	SC10040200-07	SC10040200-49
Shelving cabinet 100/50/200	1030 x 530 x 2010	600	SC10050200-07	SC10050200-49
Shelving cabinet 100/60/200	1030 x 630 x 2010	600	SC10060200-07	SC10060200-49
Shelving cabinet 100/40/100	1030 x 430 x 1040	300	SC10040100-07	SC10040100-49
Shelving cabinet 100/40/100	1030 x 530 x 1040	300	SC10050100-07	SC10050100-49
For additional drawers, shelves and perfo	rated panel see page 166.			







Shelving cabinets with plexiglass doors

Name	Size W x D x H mm	Code blue	
Shelving cabinet 100/40/200	1030 x 430 x 2010	SC10040200-07-TD	
Shelving cabinet 100/50/200	1030 x 530 x 2010	SC10050200-07-TD	
Shelving cabinet 100/60/200	1030 x 630 x 2010	SC10060200-07TD	
Includes 4 shelves. For additional shelves and perforated panel see page 166.			



Shelving cabinets with plexiglass doors

Name	Size W x D x H mm	Code grey		
Shelving cabinet 100/40/200	1030 x 430 x 2010	SC10040200-41-TD		
Shelving cabinet 100/50/200	1030 x 530 x 2010	SC10050200-41-TD		
Shelving cabinet 100/60/200	1030 x 630 x 2010	SC10060200-41-TD		
Includes 4 shelves. For additional shelves and perforated panel see page 166				



Industrial cabinets

High-quality industrial cabinets are made of epoxy powder coated steel. The cabinet frames have a lock with two keys, sturdy double leaf-doors and adjustable feet, and with a wide range of accessories it can be easily customized into versatile storage solutions, e.g. for tool storage or shelving. The industrial cabinets are pre-assembled. The frames are painted with light grey RAL 7035 and doors either with blue RAL 5007 or with light grey RAL 7035.

All cabinets are also available with flush fitting handle lock or digital code lock. Alternate locking method can be ordered by adding a T or E in the end of the product code (e.g. C309 07 000 T).



T= for flush fitting handle



Both locks are also available to the shelving system cabinets.



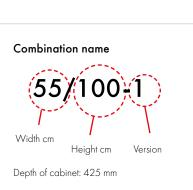
Industrial cabinet combinations

55/100-1 C 301 07 001

Qty	Name	Size W x D x H mm	Max load kg	Code
1	Cabinet frame 55/100	550 x 425 x 1000	1000	C 301 07 000
2	Steel shelf 55	545 x 391 x 32	100	854 349-49
(Flush	n fitting handle not suitable)			

80/100-1 C 305 07 001

Qty	Name	Size W x D x H mm	Max load kg	Code
1	Cabinet frame 80/100	800 x 425 x 1000	1000	C 305 07 000
2	Steel shelf 80	730 x 396 x 32	100	854 345-49





Practical! 100 cm high cabinet tops have a back

stop and rubber mat to be used as an additional work top.





80/100-2 C 305 07 002

Qty	Name	Size W x D x H mm	Max load kg	Code
1	Cabinet frame 80/100	800 x 425 x 1000	1000	C 305 07 000
2	Steel shelf 80	730 x 396 x 32	100	854 345-49
1	Drawer 80	730 x 362 x 90		854 346-49



55/160-1 C 303 07 001

Qty	Name	Size W x D x H mm	Max load kg	Code
1	Cabinet frame 55/160	550 x 425 x 1600	1000	C 303 07 000
3	Steel shelf 55	545 x 391 x 32	100	854 349-49
(Flus	h fitting handle not suitable)			

80/160-1 C 307 07 001

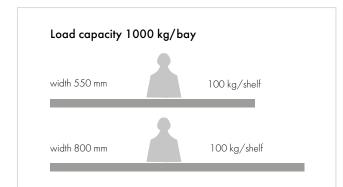
Qty	Name	Size W x D x H mm	Max load kg	Code
1	Cabinet frame 80/160	800 x 425 x 1600	1000	C 307 07 000
3	Steel shelf 80	730 x 396 x 32	100	854 345-49





80/160-2 C 307 07 102

Qty	Name	Size W x D x H mm	Max load kg	Code
1	Cabinet frame 80/160	800 x 425 x 1600	1000	C 307 07 000
2	Steel shelf 80	730 x 396 x 32	100	854 345-49
4	Bin rail, M750	742 x 100		859 151-49
21	Stacking bin	105 x 165 x 75		1015-5
5	Stacking bin	149 x 250 x 130		1525-5





Move with a pallet truck The cabinet can be moved with a pallet truck or a forklift when the plinth front panel has been removed. Cabinets are equipped with leveling

screws.



ESD versions also available!

All industrial cabinets can be ordered as ESD versions by replacing the colour code 07 (blue) with 49 (ESD light grey). This means that in addition to the cabinet frame, the doors will also be painted with light grey ESD paint, RAL 7035. Please remember to use only ESD bins and mats with these ESD industrial cabinets.



80/200 C 309 49 001

Qty	Name	Size W x D x H mm	Max load kg	Code
1	Cabinet frame 80/200	800 x 425 x 2000	1000	C 309 49 000
4	Steel shelf 80	730 x 396 x 32	100	854 345-49

80/100 C 305 49 001

Qty	Name	Size W x D x H mm	Max load kg	Code
1	Cabinet frame 80/100	800 x 425 x 1000	500	C 305 49 000
2	Steel shelf 80	730 x 396 x 32	100	854 345-49



80/200-1 C 309 07 001

Qty	Name	Size W x D x H mm	Max load kg	Code
1	Cabinet frame 80/200	800 × 425 × 2000	1000	C 309 07 000
4	Steel shelf 80	730 x 396 x 32	100	854 345-49

80/200-2 C 309 07 102

Qty	Name	Size W x D x H mm	Max load kg	Code
1	Cabinet frame 80/200	800 × 425 × 2000	1000	C 309 07 000
2	Drawer 80	730 x 362 x 90	30	854 346-49
2	Steel shelf 80	730 x 396 x 32	100	854 345-49
5	Stacking bin	149 x 250 x 130		1525-5
1	Bin rail, M750	742 x 100	50	859 151-49
1	Extendable shelf 80	730 x 362 x 42	30	854 347-49
1	Perforated panel M750	736 x 640		835 633-07
2	Perforated panel	290 x 740		854 353-07
1	Pair of support feet	40 x 220		864 730-49





80/200-3 C 309 07 103

Qty	Name	Size W x D x H mm	Max load kg	Code
1	Cabinet frame 80/200	800 × 425 × 2000	1000	C 309 07 000
2	Drawer 80	730 x 362 x 90	30	854 346-49
2	Steel shelf 80	730 x 396 x 32	100	854 345-49
1	Perforated panel M750	736 x 640		835 633-07
1	Extendable shelf 80	730 x 362 x 42	30	854 347-49
1	Pair of support feet	40 x 220		864 730-49
1	Pair of steel dividers	285 x 190		861 116-49
1	Drawer for suspension folders	724 × 350 × 240	30	854 348-49





When the cabinet is used for storing folders,

a separate pull-out shelf is a good idea. This shelf makes it easy to browse through the folders.

Industrial cabinet with plexiglass doors

	1 0		
Name	Size W x D x H mm	Max load kg	Code
Cabinet frame 80/200, blue doors	800 x 425 x 2000	1000	C 309 07 000-TD
Cabinet frame 80/200, grey doors	800 x 425 x 2000	1000	C 309 41 000-TD
Cabinet 80/200 with 4 shelves, blue doors	800 x 425 x 2000	1000*	C 309 07 001-TD
Cabinet 80/200 with 4 shelves, grey doors	800 × 425 × 2000	1000*	C 309 41 001-TD
*100 kg / shelf			



Computer cabinet

Computer cabinet protects equipment from dust and dirt, even in the most demanding conditions. The computer cabinet is pressurised and equipped with an air filter that keeps the dust out. A screen up to a maximum size of 26" will fit in the computer cabinet.


Name	Size mm	Code	
	800 x 500 x 1600	954 259 40	
Computer cabinet	000 / 000 / 1000	00100017	
Computer cabinet	800 x 500 x 1600	854 364-49	
(without the energy rail)			
Flush fitting handle not suitable.			





Industrial cabinet accessories

Most of the M750 accessories fit the cabinet 80 and can be easily installed inside.



Cabinet frames

Name	Size $W \times D \times H$ mm	Max load kg	Code
Cabinet frame 55/100	550 x 425 x 1000	1000	C 301 07 000
Cabinet frame 80/100	800 × 425 × 1000	1000	C 305 07 000
Cabinet frame 55/160	550 x 425 x 1600	1000	C 303 07 000
Cabinet frame 80/160	800 × 425 × 1600	1000	C 307 07 000
Cabinet frame 80/160, half doors	800 x 425 x 1600	1000	C 307 07 004
Cabinet frame 80/200	800 × 425 × 2000	1000	C 309 07 000

Cabinet frames can be ordered with a turning handle with integrated key lock by adding a T in the end of the product code (e.g. C309 07 000 T). Not suitable for 55/100 and 55/160.

Cabinet accessories

Name	Size W x D x H mm	Max load kg	Code
Perforated panel for the door or side wall	290 x 740		854 353-07
Perforated panel for the back wall M500	468 x 389		860 951-49
Perforated panel for the back wall M750	736 x 640		835 633-07/-49
Perforated panel for the back wall M750	736 x 1003		835 641-07/-49
Pair of steel dividers	1 x 285 x 190		861 116-49
Steel shelf 55	545 x 391 x 32	100	854 349-49
Steel shelf 80	730 x 396 x 32	100	854 345-49
Extendable shelf 80	730 x 362 x 42	30	854 347-49
Drawer 55	480 x 362 x 90	30	854 344-49
Drawer 80	730 x 362 x 90	30	854 346-49
Drawer for suspension folders	724 x 350 x 240	30	854 348-49
Pair of support feet	40 x 220 x 6		864 730-49
Bin rail		50	859 151-49

Cone rack M750

Name	Size W x D mm	Max load kg	Code
Cone rack M750	742 x 206 x 95	50	890 729-49
Can be mounted to uprights, Fitter's trolley, Basic trolley, industrial screen, Treston Tower and industrial cabinet.			

Tool holders

Name	Cone rack M750 can hold pcs	Width mm	Code
Tool holder, HSK A40-B53	11	64	854 213-00
Tool holder, HSK A63-B83	8	82	854 212-00
Tool holder, HSK A100-B128	6	106	854 211-00
Tool holder, CAPTO C4	8	82	854 210-00
Tool holder, CAPTO C5	8	82	854 209-00
Tool holder, CAPTO C6	8	82	854 208-00
Tool holder, CAPTO C8	6	106	854 207-00
Tool holder, ISO 30	11	65	854 205-00
Tool holder, ISO 40	11	65	854 204-00
Tool holder, ISO 45	8	83	854 206-00
Tool holder, ISO 50	7	101	854 200-00





Cone rack M750

Perforated panels



Perforated panels are efficient dividers of space and, at the same time, practical storage facilities for tools and equipment. An industrial screen can be used as a sound-insulating space divider by equiping it with back panel elements with fireproof insulation.

Order and tidiness are appreciated

Order and tidiness cannot be achieved and maintained without there being a place for each tool. Perforated panels and hooks offer a practical and versatile solution for storing tools and equipment. Perforated panel products are available for direct fastening to the wall or for fastening to upright profiles or tubes.

Perforated back and wall panels

The perforated back panels are fastened either to the upright tubes (with Concept, Treston QuatreX, TED, TP benches and Heavy duty benches) or accessory frame AKK (with WB and Treston QuatreX bench). The size of the perforation is 9 x 9 mm, center to center 38 mm.

1. Perforated panels for upright tubes

·			
Name	Module	Size $W \times H$ mm	Code
Perforated back panel	M500	468 x 389	861 501-07/-49
Perforated back panel	M750	718 x 194	861 510-07/-49
Perforated back panel	M750	718 x 389	861 511-07/-49
Perforated back panel	M750	718×612	861 512-07/-49
Perforated back panel,	M750	718×612	861 701-07/-49
insulated			
Perforated back panel	M750	718 x 1003	861 514-07/-49
Perforated back panel	M900	871 x 389	861 516-07/-49
Perforated back panel	M900	871×612	861 517-07/-49
Perforated back panel	M900	871 x 1003	861 519-07/-49
Perforated back panel	M1000	968 x 389	861 532-07/-49
Perforated back panel	M1000	968 x 612	861 538-07/-49
Perforated back panel	M1000	968 x 1003	861 535-07/-49
Perforated back panel	M1200	1168 x 389	861 533-07/-49
Perforated back panel	M1350	1318 x 389	861 521-07/-49
Perforated back panel	M1500	1474 × 389	861 526-07/-49
Perforated back panel	M1800	1 <i>774</i> x 389	861 531-07/-49
Eastened to the upright tu	hes (see pa	ae 61)	

Fastened to the upright tubes (see page 61).

2. Back panels for upright tubes

		3		
Name	Module	Size W x H mm	Code	
Back panel	M500	468 x 389	861 541-49	
Back panel	M750	718 x 194	861 550-49	
Back panel	M750	718 x 389	861 551-49	
Back panel	M750	718×612	861 552-49	
Back panel	M900	871 x 389	861 556-49	
Fastened to the upright tubes (see page 61).				


3. Perforated panels for TPH benches


Size W x H mm	Suitable for	Code
1115 x 750	TPH712	RL120
1415 x 750	TPH715/915	RL150
1715 x 750	TPH718/918	RL180
Panel hooks	TPH	RK1

Mount on TPH benches with panel hooks RK1. Can also be attached to a wall with screws (included).


4. Perforated panels for WB and Treston QuatreX benches

Size W x H mm	Suitable for	Code	
668 x 500	AKK70, AKK150	ARL70	
968 x 500	AKK180	ARL100	
Mount on accessory frame AKK (see page 78).			









5. Perforated wall panels fastened to the wall

Name	Size $W \times H$ mm	Code	
Perforated wall panel	454× 988	837 369-07	
Perforated wall panel	949 × 988	837 334-07	
Perforated wall panel	949 x 1444	837 342-07	
Perforated wall panel	949 x 1976	837 350-07	
Fastened directly to the wall using screws.			

Perforated industrial screens

These industrial screens are modular, and they can be equipped with all M750 accessories. Industrial screens can be used as space dividers. They can also provide noise insulation; the combinations available have perforated back panels on both sides and one side is insulated.

Industrial screens

Name	Size $W \times D \times H$ mm	Max load kg	Code	
Standard part, T-feet	780 x 560 x 1850	300	C 520 07 101	
Extension part, T-foot	750 x 560 x 1850	300	C 520 07 102	
Extension part, L-foot	750 x 310 x 1850	300	C 520 07 103	
Extension part, I-foot	750 x 60 x 1850	300	C 520 07 104	
Includes 6 perforated back panels, 3 pcs/side.				
The standard part includes two feet.				
The extension part includes one foot.				

Parts

Name	Size W x D x H mm	Code		
T-foot	1850	836 516-49		
L-foot	1850	836 532-49		
l-foot	1850	836 597-49		
Spacer bar	750	835 838-49		
Corner joint pair*		847 615-51		
Perforated back panel M750	718 x 17 x 612	861 512-07/-49		
Perforated back panel M750, insulated**	718 x 17 x 612	861 701-07/-49		
Upper list	718 x 65	851 907-07		
The wall module requires two spacer bars.				
* For fixing two wall modules at 9	0° angle			
** The insulation material used is	polyether foam.			
Most M750 accessories are suitable for the industrial screen.				

Examples of industrial screen accessories

-			
Name	Size W x D mm $$	Max load kg	Code
Steel shelf M750	740 x 300	50	836 028-49
Steel shelf M750	740 × 400	50	852 770-49
Bin rail M750	742 x 100	50	859 151-49
Auxiliary steel shelf for perfo- rated panel	159 x 243 x 56		ASSA5PP

+

More accessories starting from page 61.

M750 accessories suit these industrial screens.

The colour code is included in those product codes that are formed with numbers.

It is either at the end, following the hyphen (e.g. 860 804 49), or in the middle (e.g. C 334 07,000).





Standard part, T-feet

Extension part, T-foot





Extension part, L-foot

Extension part, I-foot



Steel shelf



Bin rail M750 with brackets and stacking bins.



Auxiliary steel shelf for perforated panel

Tool storage systems



These two little giants, Treston tool storage system and Treston Tower, provide efficiency and order to the storage of tools and components. Their capacity is sufficient even for extremely heavy loads, and thanks to the versatile selection of accessories, you can customise them to meet your needs.

The tool storage system is a handy storage solution comprising a sturdy frame and perforated panels. Treston Tower is a 4-sided, movable little giant for efficient storage and work.



Treston Industrial Multi Trolley with perforated panels can also efficiently store your tools. See more on page 118.



Tool storage system

Tool storage system requires only 2 m² of floor space and provides 16 m² of storage space. There is no need to fasten it to the floor, as it stands firmly on its own. There is a castor on the lower edge of the panels which makes them easy to move.

The load capacity is 100 kg/panel. Includes 4 panels; additional panels are available (ordered separately). A maximum of 10 panels can be fastened to the tool storage system.

Tool storage system

Name	Size $W \times H \ mm$	Code
Tool storage system, 4 panels	1025 x 1035 x 2125	830 518-07P/-49P
Additional panel	15× 949×1976	830 682-07P/-49P







Cabinet style tool storage



Treston Tower storage and workstation unit

Being versatile and easily customisable for different environments and tasks, the Treston Tower storage and workstation unit is ideal for, for example, vehicle and machinery assembly lines, service and maintenance departments, and for any work that requires plenty of mobile storage and workspace near the product under work.

When the storage and/or load capacity of a wheeled service trolley or drawer unit is not enough and you need a unit that is easier to move than a fixed workstation and can be equipped in many ways, the Treston Tower storage and workstation unit is the correct choice.

The frame is made of powder-coated steel (grey, RAL7045). Accessories and add-on products are available in light grey (RAL7035).

Treston Tower storage and workstation unit

Name	Size W x D x H mm	Max load kg	Code
Treston Tower frame	860 x 880 x 1960	1000	890 700-45
Treston Tower frame with castors	860 x 880 x 2105	600	890701-45









Examples of accessories and add-on products

Name	Size $W \times D \times H$ mm	Max load kg	Code
1 Flow-through shelf + brackets M750*	718 x 830	150	890710-49
2 Spacer bar, M750**			851 483-49
3 Perforated back panel M750, max 3 pcs/side	718×612		861 512-49
4 Hook set 3 (69 pcs)			855 003-51
5 Steel shelf M750	740 × 400	50	852 770-49
6 Bin rail M750	742 x 100	50	859 151-49
7 LCD monitor holder for perforated panel		10	890715-49
8 Treston NaturLite Led Wing 500	430 x 120 x 50 (+ bracket 95/120 mm)		TNL500W

** Recommended to be used with flow-through shelving.



Wide range of accessories and add-on products

Because the frame is equipped with the M750 upright frame module, almost all modular size M750 accessories are compatible with the Treston Tower storage and workstation unit. Also remember the tool hooks (R hooks) and stacking and shelf bins.



Panel hooks



Our selection includes more than 50 different kinds of hooks and brackets for the efficient storage and organisation

of tools. All the panel hooks and tool holders are easy to attach to the perforated panels and wall panels. The perforated panels are an efficient way to integrate the tool holders and panel hooks to Treston workbenches, trolleys and cabinets. You can also create a tool storage on the wall by using the perforated wall panels.

RESPACES

Hooks also for heavy loads The hooks can withstand loads of up to 10 kg.

184

Panel hooks

Hook R1

Name	L	Ø	Max load kg	Code	
Hook R1	30	3	10	853 207-51	
Hook R1	50	4	10	853 208-51	
Hook R1	50	6	10	853 241-51	
Hook R1	80	6	10	853 209-51	
Hook R1	100	4	8	853 210-51	
Hook R1	100	6	10	853 211-51	
Hook R1	150	4	4	853 212-51	
Hook R1	150	6	10	853 213-51	
Hook R1	200	4	2	853 214-51	
Hook R1	200	6	6	853 215-51	
Hook R1	300	6	3	853 216-51	
Hook R1	300	8	8	853 217-51	
L = hook length mm					
All order numbers include 5 pcs.					

Hook R2

Name	L	Ø	А	Max load kg	Code	
Hook R2	33	3	17	10	853 218-51	
Hook R2	43	4	25	10	853 219-51	
Hook R2	43	4	40	10	853 220-51	
Hook R2	100	6	25	10	853 221-51	
Hook R2	150	4	16,5	6	853 222-51	
Hook R2	150	6	25	10	853 223-51	
Hook R2	200	6	25	10	853 224-51	
L = hook length mm						
A = free gap mm						
All order numb	pers include	e 5 pcs.				

Hook R3

Name	L	Ø	Max load kg	Code		
Hook R3	10	6	10	853 225-51		
Hook R3	50	6	10	853 226-51		
L = hook length mm						
All order numbers include 5 pcs.						

Hook R10

Name	L	А	Max load kg	Code		
Hook R10	28	9	10	853 227-51		
Hook R10	33	17	10	853 228-51		
L = hook length mm						
A = free gap mm						
All order numbers include 5 pcs.						

Hook R13

Name	L	Ø	Max load kg	Code		
Hook R13	157	3]	853 229-51		
L = hook length mm						
The order number includes 5 pcs.						











Hook R16

Name	L	Max load kg	Code		
Hook R16	20	10	831 514-51		
Hook R16	46	10	831 506-51		
L = hook length mm					
All order numbers include 1 pc.					

Hook R19

Name	Ø	Code	
Hook R19	13	853 231-51	
Hook R19	19	853 232-51	
Hook R19	22	853 233-51	
All order numbers include 5 pc.			

Hook R24

Name	L	Ø	Code		
Hook R24	65	17	831 700-51		
Hook R24	80	26	831719-51		
Hook R24	100	42	852 167-51		
L = hook length mm					
All order numbers include 1 pc.					

Hook R26

Name	L	Ø	Code		
Hook R26	160	10	838 896-51		
L = hook length mm					
The order number includes 1 pc.					

Hook R29


Name	L	Max load kg	Code	
Hook R29	40	5	853 234-51	
Hook R29	60	5	853 235-51	
Hook R29	80	10	853 236-51	
L = hook length mm				
All order numbers include 5 pcs.				

Hook R30

Name	L	Ø	Max load kg	Code		
Hook R30	35	4	10	853 237-51		
Hook R30	85	6	10	853 238-51		
L = hook length mm						
All order numbers include 5 pcs.						

Hook R33


Name	Н	Ø	Code
Hook R33	30	90	832 162-51
H = hook height mm			
The order number in	cludes 1 pc.		











Hook R35

Name	L	А	Max load kg	Code	
Hook R35	17	35	5	853 239-51	
Hook R35	17	55	5	853 240-51	
L = hook length mm					
A = free gap mm					
All order numbers include 5 pcs.					

Hook R37

Name	Ø	Max load kg	Code
Hook R37	40	10	831 433-51
Hook R37	60	10	831 441-51
Hook R37	80	10	831 603-51
All order numbers include 1 pc.			

Hook R41

Name	L	Code
Hook R41	556	838 357-51
L = hook length r	nm	
The order numbe	er includes 1 pc.	

Hook R46

1000 140				
Name	L		Code	
Hook R46	112	for stacking bins 1015 and 30-1L	831 794-51	
Hook R46	634	bin rail for six stacking bins 1015 and 30-1L	839 086-51	
L = hook length mm				
All order numbe	ers include 1	pc.		

Hook R47


Name	W×D	Max load kg	Code
Hook R47	350 x 120	4	831 654-49
The order numb	er includes 1 pc.		

Hook R48


Name	W x D x H	Code	
Hook R48	235 x 200 x 370	838 380-51	
The order number includes 1 pc.			

Hook R49

Name	W x D x H	Code	
Hook R49	300 x 70 x 40	838 381-51	
The order number includes 1 pc.			














Hook R50

Name	W×D×H	Code		
Drill bit holder	238 x 43x 60/80	838 382-51		
The order number includes 1 pc.				



Other supplies

Name	Size W x D x H mm	Max load kg	Code
Paper roll holder	max roll width 300 mm		854 043-49
Box holder for four pick up boxes	456 x 165 x 48	5	854 042-49
Pick up box	149 x 85 x 48		851 843-00
Utility box	410 x 155 x 90	4	854 041-49
Folder compartment	466 x 90 x 240	4	854 040-49
LCD monitor holder for perforated panel	120 x 38 x 150	10	890715-49
Auxiliary steel shelf for perforated panel	159 x 243 x 56		ASSA5PP
Bracket for fixing small plastic storage cabinet to perforated panel	274 x 12 x 46		890 535-51
Tape roll storage rack for perforated panel	122×110× 254		TRRP-49
Waste bin, grey	320 x 220 x 270		839 159-ECO
Waste bin holder for perforated panel			854 044-49



Paper roll holder

Box holder



LCD monitor holder for perforated panel



Tape roll storage rack for perforated panel



Auxiliary steel shelf for perforated panel



Waste bin





Utility box

Folder compartment




Bracket for fixing small plastic storage cabinet to perforated panel

Hook sets

Ready-made hook sets help you to get started. Choose the most suitable hook set for your needs from the following possibilities:


Hook set 3: Hook set for perforated tool

cabinet




發音

Hook set 1: Basic light hook set



Hook set 2: Basic hook set for hand tools




Hook set 4: All inclusive set for hand tools

Hook set 5: Hook set for heavy tools in perforated tool cabinet

				Hooks sets				
Hooks				Set 1	Set 2	Set 3	Set 4	Set 5
included in the sets (Code)	L mm	Ømm	Amm	855 001-51	855 002-51	855 003-51	855 004-51	855 005-5
R1 (853 207-51)	30	3			5	15	10	10
R1 (853 208-51)	50	4		5	5		10	10
R1 (853 211-51)	100	6						10
R2 (853 218-51)	33	3	17	5	5	5	5	5
R2 (853 219-51)	43	4	25				5	5
R2 (853 220-51)	43	4	40					5
R10 (853 227-51)	28		9					5
R10 (853 228-51)	33		17					5
R19 (853 231-51)		13					5	5
R19 (853 232-51)		19		5	5	5	5	5
R19 (853 233-51)		22			5			5
R24 (831 719-51)	80	26			1	5	7	3
R24 (852 167-51)	100	42				1	2	3
R29 (853 235-51)	60				5			5
R30 (853 237-51)	35	4		5	5	35	40	10
R33 (832 162-51)	30	90			1	1	2	1
R35 (853 239-51)	17		35		5		5	5
R35 (853 240-51)	17		55					5
R37 (831 441-51)		60			1		3	3
R43 (838 373-51)	42		238			1		
R49 (838 381-51)	300				2	1	1	2
Pieces				20	45	69	100	107

Bins and cabinets



Storage bins and drawer storage units are the essence of small-parts storage and parts picking. The wide selection of Treston products includes solutions for the sorting, storage, and use of items and parts of various shapes and sizes. Also suitable for EPAs. Durable and functional storage – now and in the future.

Small-parts storage cabinets

These cabinets can be wall hung or mounted on bench top turntables, or stood on the work top. Two frames of different heights are available, 290 and 550 mm. A storage cabinet consists of a frame, shelves, small drawers and labels. The back of the cabinets feature ready-made holes for wall mounting. Cross and length dividers are available as an accessory.





Series 290 (Size W x D x H mm: 310 x 180 x 290)

		,					
Code	290-3	291-3	292-3	294-3	296-3	297-3	290C-3
Includes drawers	L-00	L-01	L-02	L-04	L-06	L-07	L-01 (12 pcs)
of type	(30 pcs)	(24 pcs)	(12 pcs)	(12 pcs)	(4 pcs)	(6 pcs)	L-04 (3 pcs)
(quantity/drawer)							L-06 (1 pcs)
Cross dividers,	V-00	V-01	V-02	V-04	V-06	V-07	V-01 (5 pcs)
ordered separately	(5 pcs)	(5 pcs)	(5 pcs)	(5 pcs)	(5 pcs)	(5 pcs)	V-04 (5 pcs)
(quantity/drawer)							V-06 (5 pcs)
Length dividers,	-	V-012	V-012	V-0456	V-0456	V-078	V-012 (1 pcs)
ordered separately		(1 pcs)	(3 pcs)	(1 pcs)	(5 pcs)	(3 pcs)	V-0456 (1 pcs)
(quantity/drawer)							V-0456 (5 pcs)

Grey frame (RAL7016), crystal clear drawers and self-adhesive labels. Strong polypropylene (PP) frame, shelves made of galvanised steel and drawers made of clear polystyrene (PS).



Series 290 ESD (Siz	ze W x D x H mm: 3	10 × 180 × 290)	
Code ESD	291-4ESD	294-4ESD	
Includes drawers of type (quantity/drawer)	L-61-4ESD (24 pcs)	L-64-4ESD (12 pcs)	
Cross dividers, ordered separately (quantity/drawer)	V-1-4ESD (5 pcs)	V-4-4ESD (5 pcs)	

The frame is made of semiconductive polypropylene (PP), the drawers of semiconductive polystyrene (PS), and the shelves of galvanised steel.





Series 550 (Size W × D × H mm: 310 × 180 × 550)

Code	550-3	551-3	552-3	554-3	556-3	557-3	550C-3
Includes drawers of type (quantity/drawer)	L-00 (60 pcs)	L-01 (48 pcs)	L-02 (24 pcs)	L-04 (24 pcs)	L-06 (8 pcs)	L-07 (12 pcs)	L-01 (24 pcs) L-04 (6 pcs) L-06 (2 pcs)
Cross dividers, ordered separately (quantity/drawer)	V-00 (5 pcs)	V-01 (5 pcs)	V-02 (5 pcs)	V-04 (5 pcs)	V-06 (5 pcs)	V-07 (5 pcs)	V-01 (5 pcs) V-04 (5 pcs) V-06 (5 pcs)
Length dividers, ordered separately (quantity/drawer)	-	V-012 (1 pcs)	V-012 (3 pcs)	V-0456 (1 pcs)	V-0456 (5 pcs)	V-078 (3 pcs)	V-012 (1 pcs) V-0456 (1 pcs) V-0456 (5 pcs)

Grey frame (RAL7016), crystal clear drawers and self-adhesive labels. Strong polypropylene (PP) frame, shelves made of galvanised steel and drawers made of clear polystyrene (PS).



Series 550 ESD (Size W x D x H mm: 310 x 180 x 550)

Cabinet trolley on page 131.

		•
Code	551-4ESD	554-4ESD
Includes drawers of type (quantity/drawer)	L-61-4ESD (48 pcs)	L-64-4ESD (24 pcs)
Cross dividers, ordered separately (quantity/drawer)	V-1-4ESD (5 pcs)	V-4-4ESD (5 pcs)

The frame is made of semiconductive polypropylene (PP), the drawers of semiconductive polystyrene (PS), and the shelves of galvanised steel.

This assembly holds 8 cabinets, which must be ordered separately.





Spacemisers for small-parts storage cabinets

Perfect for storage and identification of thousands of small components in retail, manufacturing, workshops and warehousing. A storage spacemiser holds 12 small-parts storage cabinets from series 550, which must be ordered separately. Owing to its robust base and divider shelf system, the spacemiser retains its cabinets firmly in place and has a load capacity of 400 kg.

Mounted on a ball-bearing base, the unit can be effortlessly rotated for ease of use. This assembly offers storage for up to 4320 different items on a floor area of only 0.25 sqm. The unit is easy to assemble.

Spacemiser

Size W x D x H mm	Max load kg	Code	Code ESD
500 x 500 x 1730*	400	12-550	12-550 ESD
*The overall dimensions of a comp	pletely assembled unit.		

Bench top spacemiser PTP-5

The product holds 2 small-parts storage cabinets from series 550 or 290 which must be ordered separately. The unit includes a ball bearing base.

Bench top spacemiser

Size $W \times D \times H mm^*$	Max load kg	Code	Code ESD
360 × 310 × 300 mm (series 290)* 360 × 310 × 560 mm (series 550) *	50	PTP-5	PTP-5 ESD
*The overall dimensions of a completely	assembled unit.		









ESD bench top spacemiser

Storage bin cabinets

These cabinets can be wall hung or mounted on turntables, or stood on a work top. This product is available in two depths, 300 and 400 mm.

This product includes a frame, bins and labels with protective shields. Backstops hold the bins when fully extended. The sturdy steel frame has been given a durable powder-coat finish in grey (RAL 7035), and the back of the cabinet includes holes for wall mounting. The bins are of clear polystyrene (PS), coloured polypropylene (PP) or recycled polypropylene (PP). The bins are detailed on page 197.





Storage bin cabinets

Colour		Code	Code	Code	Code
Crystal c	lear	0830-1	1630-1	0840-1	1640-1
Grey		0830-3	1630-3	0840-3	1640-3
Red		0830-5	1630-5	0840-5	1640-5
Blue		0830-6	1630-6	0840-6	1640-6
ESD		0830 ESD	1630 ESD	0840 ESD	1640 ESD
Includes (type/qu		3020 (8 pcs)	3010 (16 pcs)	4020 (8 pcs)	4010 (16 pcs)
Frame	width (mm) depth mm height (mm)	400 300 395	400 300 395	400 400 395	400 400 395
	riders, ordered separately /drawer)	D-20/ D-20-4ESD (max. 4 pcs)	D-10 / D-10-4ESD (max. 4 pcs)	D-20 / D-20-4ESD (max. 6 pcs)	D-10 / D-10-4ESD (max. 6 pcs)



Treston ReBOX storage bin cabinets

		Code	Code	Code	Code	
Recycled	l plastic	6083-30R	6163-30R	6084-30R	6164-30R	
Includes (type/qu		6320-30R (8 pcs)	6310-30R (16 pcs)	6420-30R (8 pcs)	6410-30R (16 pcs)	
Frame	width (mm) depth mm height (mm)	400 300 395	400 300 395	400 400 395	400 400 395	
	riders, ordered separately /drawer)	620 (max. 4 pcs)	610 (max. 4 pcs)	620 (max. 6 pcs)	610 (max. 6 pcs)	

The Treston ReBOX bins are detailed on page 200.

Spacemisers for storage bin cabinets



A free-standing spacemiser storage system for stores, production facilities, workshops and warehouses. This assembly holds 16 storage bin cabinets, which must be ordered separately. The sturdy, ball-bearing base has a load capacity of 800 kg. These assemblies offer storage for up to 1792 different items on a floor area of only 0.64 sqm. Easy to assemble — no tools required. The unit includes a ball-bearing base and shelves in four layers. The assembly is made of grey powder-coated steel (RAL 7035).

Spacemiser

Size $W \times D \times H$ mm	Max load kg	Storage bin depth mm	Code	Code ESD	
700 x 700 x 1680*	800	300	16-300	16-300 ESD	
800 x 800 x 1680*	800	400	16-400	16-400 ESD	
*The overall dimensions of a completely assembled unit.					



Retaining bars

Storage bin cabinets are also suitable for use in maintenance vehicles. Retaining bars, to be ordered separately as an accessory, keep the bins in place in a moving vehicle. Retaining bars are suitable for all models.

Code Name Code Retaining bar set, 4 pcs A 400



High density storage cabinets

High density storage cabinets are suitable for the organisation and sorting of large item quantities at production facilities, warehouses, stores and workshops. One cabinet can offer storage for 336 separate items on a floor area of only 0.25 m². If necessary, the cabinets can be equipped with castors or retaining bars.

This product includes a frame, bins and labels with protective shields. Backstops hold the bins when fully extended. Adjustable feet are provided for fine levelling of the cabinet on uneven surfaces. The load capacity of a cabinet is 240 kg, and that of a single shelf is 30 kg. The frame is made of grey powder-coated steel (RAL 7035). Profiled ends and a welded steel construction contribute to the general robustness of the frame. Details on the shelf bins can be found on page 197.





High density storage cabinets

Colour	Code	Code	
Grey	2440-3	4840-3	
Red	2440-5	4840-5	
Blue	2440-6	4840-6	
ESD	2440 ESD	4840 ESD	
Includes drawers	4020	4010	
(type/quantity)	(24 pcs)	(48 pcs)	
Frame depth	410	410	
width	605	605	
height	870	870	
Cross dividers, ordered	D-20 / D-20-4ESD	D-10 / D-10-4ESD	
separately (quantity/drawer)	(6 pcs)	(6 pcs)	

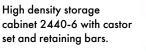
Castor set

Name	Size mm	Max load kg	Code	Code ESD
Castor set, 4 pcs	Ø 100	150	PS-LH	PS-LH ESD

Retaining bars

Name	Code			
Retaining bar set, 8 pcs	A-605			
Note! High density storage bin cabinets have no ready-made mounting ho				

Note! High density storage bin cabinets have no ready-made mounting holes on the back.







A series of durable, quality bins. The bin types to choose from are classic plastic (Treston Classic), sustainable wood-based bioplastic (Treston BiOX) and 100% recycled plastic (Treston ReBOX). Shelf bins are designed to fit all standard metric shelves, cabinets, paternosters and industrial workstations.

Treston Classic shelf bins

The shelf bin product family includes 11 different bin sizes to choose from. Bins of the same width stack securely, even if they are of different lengths. The depth dimensions are 300, 400, 500 and 600 mm, three different widths. Straight sides ensure an efficient use of space, and the bins are available in several bright colours to facilitate product identification. You can see the contents clearly through the transparent bins. Each bin comes with a label and protective cover.



A label with a protective shield is easy to clean and change when necessary. The shield and label is included.



Corrugated base stops items from sliding on the surface and makes picking up small items easy.



Shelf bins are designed to fit all metric shelving systems.



Individual bins can be sub-divided internally using dividers. Dividers are ordered separately.



Space is reserved for labels on the rear surface of drawers and on dividers. Labels are ordered separately.







RAL 3020







Black, ESD

Treston Classic shelf bins

reston Classic shelf					~ /	~ 1		Accessori		
Ma	terial	External dimensions W x D x H mm	Internal dimensions W x D x H mm	Capacity, litres	Quantity/ package	Colour	Code	Cross divider	Max. amount/ bin	Label + cover
	PS PP PP PP PP	92 x 300 x 82	75 x 257 x 70	1.3	30	Crystal clear Grey Red Blue ESD	3010-1 3010-3 3010-5 3010-6 3010-4ESD	D-10 D-10-4ESD	4 pcs.	S-10M
	PS PP PP PP PP	92 x 400 x 82	75 x 357 x 70	1.9	30	Crystal clear Grey Red Blue ESD	4010-1 4010-3 4010-5 4010-6 4010-4ESD	D-10 D-10-4ESD	6 pcs.	S-10M
	PS PP PP PP PP	92 x 500 x 82	75 x 457 x 70	2.4	30	Crystal clear Grey Red Blue ESD	5010-1 5010-3 5010-5 5010-6 5010-4ESD	D-10 D-10-4ESD	8 pcs.	S-10M
	PS PP PP PP PP	132 x 300 x 100	110 x 257 x 90	2.5	30	Crystal clear Grey Red Blue ESD	3015-1 3015-3 3015-5 3015-6 -	D-15	4 pcs.	S-15M
	PS PP PP PP PP	132 x 400 x 100	110 x 3 <i>57</i> x 90	3.2	20	Crystal clear Grey Red Blue ESD	4015-1 4015-3 4015-5 4015-6 4015-4ESD	D-15 D-15-4ESD	6 pcs.	S-15M
	PP PP PP PP	132 x 500 x 100	110 x 457 x 90	4.5	20	Grey Red Blue ESD	5015-3 5015-5 5015-6 5015-4ESD	D-15 D-15-4ESD	8 pcs.	S-15M
	PP PP PP PP	132 x 600 x 100	110 x 557 x 90	5.5	15	Grey Red Blue ESD	6015-3 6015-5 6015-6 6015-4ESD	D-15 D-15-4ESD	10 pcs.	S-15M
	PS PP PP PP PP	186 x 300 x 82	167 x 257 x 70	3.0	15	Crystal clear Grey Red Blue ESD	3020-1 3020-3 3020-5 3020-6 3020-4ESD	D-20 D-20-4ESD	4 pcs.	S-20M
	PS PP PP PP PP	186 x 400 x 82	167 x 357 x 70	4.2	15	Crystal clear Grey Red Blue ESD	4020-1 4020-3 4020-5 4020-6 4020-4ESD	D-20 D-20-4ESD	6 pcs.	S-20M
	PS PP PP PP PP	186 x 500 x 82	167 x 457 x 70	5.3	15	Crystal clear Grey Red Blue ESD	5020-1 5020-3 5020-5 5020-6 5020-4ESD	D-20 D-20-4ESD	8 pcs.	S-20M
	PS PP PP PP PP	186 x 600 x 82	167 x 557 x 70	6.5	15	Crystal clear Grey Red Blue ESD	6020-1 6020-3 6020-5 6020-6 6020-4ESD	D-20 D-20-4ESD	10 pcs.	S-20M

PS = Crystal clear polystyrene: temperature tolerance -40 ...+55°C.

PP = Coloured polypropylene: temperature tolerance -20 ... +75°C, withstands the effects of most oils, acids and solvents.

Treston BiOX shelf bins



Treston BiOX is the first wood-based bioplastic storage solution for industrial use. The carbon-neutral material of Treston BiOX bins is over 90% wood-based renewable material, residue from pulp production process, and cellulose fibres from sustainably managed forests. The quality as well as the look and feel of the bins, remains the same as with traditional plastic bins.



Looks like plastic, acts like plastic, but it is made of wood-based material.



Corrugated base stops items from sliding on the surface and makes picking up small items easy.



A label with a protective shield is easy to clean and change when necessary. The shield and label is included.



Withstands the effects of oils, most acids and solvents.



Individual bins can be sub-divided internally using dividers. Dividers are ordered separately.



Space is reserved for labels on the rear surface of drawers and on dividers. Labels are ordered separately.

ļ

All Treston bins and storage solutions gradually becoming available in bioplastic alternatives.

Treston BiOX shelf bins						Accessori	es	
	External dimensions W x D x H mm	Internal dimensions W x D x H mm	Capacity, litres	Quantity/ package	Code	Cross divider	Max. amount/bin	Label + cover
	92 x 300 x 82	75 x 257 x 70	1,3	30	3010-7 BIOX	D-10 BIOX	4 pcs	S-10M BIOX
	92 x 400 x 82	75 x 357 x 70	1,9	30	4010-7 BIOX	D-10 BIOX	6 pcs	S-10M BIOX
	92 × 500 × 82	75 x 457 x 70	2,4	30	5010-7 BIOX	D-10 BIOX	8 pcs	S-10M BIOX
	186 × 300 × 82	167 x 257 x 70	3,0	15	3020-7 BIOX	D-20 BIOX	4 pcs	S-20M BIOX
	186 × 400 × 82	167 x 357 x 70	4,2	15	4020-7 BIOX	D-20 BIOX	6 pcs	S-20M BIOX
	186 × 500 × 82	167 x 457 x 70	5,3	15	5020-7 BIOX	D-20 BIOX	8 pcs	S-20M BIOX

Bin material: Coloured bioplastic with fiber reinforcement. Temperature tolerance -20 ... +75°C, withstands the effects of oils, most acids and solvents. Forest green colour. Due to the wood-based bioplastic material the surface of the bin may show fibers which is completely normal.

Divider material: Transparent wood-based plastic (Woodly). Temperature tolerance -20...+50°C, good resistance against oils, moderate or limited resistance against polar solvents and highly acidic or alkaline media. Due to the wood-based bioplastic material the dividers may be slightly blurred.



Treston ReBOX shelf bins

Made from 100% recycled plastic, an environmentally friendly and economical range of

bins that offer versatile storage. The product family includes 9 different bin sizes to choose from. The depth alternatives are 300, 400 and 500 mm, 3 different widths. Large, white labels come as standard.



Treston ReBOX was formerly named Kennoset.



<u>M</u>

Treston ReBOX shelf	bins						Accesso	ries	
	Material	External dimensions W x D x H mm	Internal dimensions W x D x H mm	Capacity, litres	Quantity/ package	Code	Cross divider	Max. amount/ bin	Label
	PP	94 x 300 x 80	77 x 260 x 75	1,5	40	6310-30R	610	4 pcs	1778
	PP	94 x 400 x 80	77 x 360 x 75	2,1	40	6410-30R	610	6 pcs	1778
	PP	94 x 500 x 80	77 x 460 x 75	2,7	40	6510-30R	610	8 pcs	1778
	PP	186 x 300 x 80	173 x 260 x 75	3,4	20	6320-30R	620	4 pcs	1778
	PP	186 x 400 x 80	173 x 360 x 75	4,7	20	6420-30R	620	6 pcs	1778
- ANNIAL	PP	186 x 500 x 80	173 x 460 x 75	6,0	20	6520-30R	620	8 pcs	1778

PP = Recycled polypropylene: temperature tolerance -20 ... +75°C, withstands the effects of most oils, acids and solvents. Grey, contains small traces of ink residues and the colour tint may vary.

Treston ReBOX shelf	bins, stac	kable					Accesso	Accessories		
	Material	External dimensions W x D x H mm	Internal dimensions W x D x H mm	Capacity, litres	Quantity/ package	Code	Cross divider	Max. amount/ bin	Label	
	PP	160 x 300 x 85	145 x 240 x 81	2,8	20	6316-30R	616	2 pcs	3190	
	PP	160 x 400 x 85	145 x 340 x 81	4,0	20	6416-30R	616	3 pcs	3190	
	PP	160 x 500 x 85	145 x 440 x 81	5,2	20	6516-30R	616	4 pcs	3190	

PP = Recycled polypropylene: temperature tolerance -20 ... +75°C, withstands the effects of most oils, acids and solvents. Grey, contains small traces of ink residues and the colour tint may vary.

Stacking bins



Our stacking bins have been designed for daily use in stores, production facilities and warehouses. The bin types to choose from are classic plastic (Treston Classic) and 100% recycled plastic (Treston ReBOX). These bins have been designed to fit all standard metric shelves, paternosters and industrial workstations. Bins of the same width stack securely, even if they are of different lengths. Straight sides ensure an efficient use of space.

Treston Classic stacking bins

Our product range includes 8 bins of different sizes. The design, with a half-open front, allows excellent visibility and easy access to the bin's contents, making it easy to pick from. The colour options allow a storage system to be designed to meet the customer's requirements. The crystal clear bins are transparent, allowing easy visual identification. Bright colours make finding the right item easy.



The design, with a half-open front, allows excellent visibility and easy access to the bin's contents, making it easy to pick from.



A corrugated base stops items from sliding around on the surface and makes picking them up easier.



Bin rail 700 for stacking and picking bins. Includes screws for wall mounting. The load capacity is 50 kg. Length 700 mm. Made of grey epoxy enamelled steel profile. Stacking bins 1015 - 1930 are all suitable. Ordered separately.



A label with a self-adhesive protective shield is affixed to the front plate of the bin. Such labels are easy to change when necessary. Labels must be ordered separately.



Individual bins can be sub-divided internally using dividers. Steel dividers are powder-coated in a grey finish (RAL 7035). Dividers are ordered separately.



Self-adhesive barcodes can be affixed to the front plate and dividers of a bin.







Red, RAL 3020



Blue, RAL 5015



Black, ESD

Treston Classic stacking bins

reston Classic	c stacking	bins						Accesso	ories	
	Material	External dimensions W x D x H mm	Internal dimensions W x D x H mm	Capacity, litres	Quantity/ package	Colour	Code.	Cross divider	Max. amount/ bin	Label + cover
	PS PP PP PP PP	105 x 165 x 75	90 x 105 x 65	0.6	60	Crystal clear Grey Red Blue ESD	1015-1 1015-3 1015-5 1015-6 1015-4ESD	-	_	E-10
	PS PP PP PP PP	149 x 192 x 105	125 x 130 x 90	1.5	45	Crystal clear Grey Red Blue ESD	1520-1 1520-3 1520-5 1520-6 1520-4ESD	_		E-15
	PS PP PP PP PP	149 x 250 x 130	125 x 185 x 115	2.7	30	Crystal clear Grey Red Blue ESD	1525-1 1525-3 1525-5 1525-6 1525-4ESD	V-14	1 pc.	E-15
	PS PP PP PP	186 x 300 x 156	155 x 230 x 140	5.0	24	Crystal clear Grey Red Blue ESD	1930-1 1930-3 1930-5 1930-6 1930-4ESD	V-19	l pcs	E-20
	PS PP PP PP PP	186 x 400 x 156	155 x 330 x 140	7.2	24	Crystal clear Grey Red Blue ESD	1940-1 1940-3 1940-5 1940-6 1940-4ESD	V-19	3 pcs	E-20
P	PS PP PP PP	186 x 500 x 182	145 x 400 x 165	9.6	12	Crystal clear Grey Red Blue ESD	1950-1 1950-3 1950-5 1950-6 1950-4ESD*	V-195	3 pcs.	E-20
	PP PP PP PP	310 x 400 x 156	270 x 315 x 140	11.9	12	Grey Red Blue ESD	3040-3 3040-5 3040-6 3040-4ESD*	V-30	3 pcs.	E-20
	PP PP PP PP	310 x 500 x 182	270 x 400 x 165	17.8	8	Grey Red Blue ESD	3050-3 3050-5 3050-6 3050-4ESD*	V-30	3 pcs.	E-20

PS = Crystal clear polystyrene: temperature tolerance -40 ...+55°C.

*) Made to order. Request a quotation.

PP = Coloured polypropylene: temperature tolerance -20 ... +75 $^{\circ}\text{C},$ withstands the effects of most oils, acids and solvents.



Stacking bin trolley on page 130.

Up to 112 stacking bins can be attached to one trolley, must be ordered separately

Treston ReBOX stacking bins

Made from 100% recycled plastic, an environmentally friendly and economical

range of bins that offer versatile storage. The product family includes 7 different bin sizes to choose from. An open front makes picking easier, length dividers available for some bin models.



Treston ReBOX was formerly named Kennoset.



Treston ReBOX stacking I	oins						Accessories	
Ma	terial	External dimensions W x D x H mm	Internal dimensions W x D x H mm	Capacity, litres	Quantity/ package	Code	Divider	Label
-	PP	103 x160 x 73*	87 x 120 x 65	0,7	20	6547-30R	-	1790
	PP	146 x 250 x 12*	123 x 180 x120	2,7	20	6546-30R	-	1790
	PP	205 x 340 x 153*	180 x 285 x140	7,2	12	6545-30R	-	1790
	PP	310 x 500 x 180	270 x 410 x 170	18,8	8	6544-30R	-	1790

* Bin can be hung on wall-mounted bin rails.

PP = Recycled polypropylene: temperature tolerance -20 ... +75°C, withstands the effects of most oils, acids and solvents. Grey, contains small traces of ink residues and the colour tint may vary.

Treston ReBOX stack	king bins,	longitudinally div	vidable				Accessor	Accessories		
	Material	External dimensions W x D x H mm	Internal dimensions W x D x H mm	Capacity, litres	Quantity/ package	Code	Length divider	Max. amount/ bin	Label	
	PP	230 x 300 x 120	205 x 225 x 110	5,1	12	6323-30R	630-30R	1 рс	3189	
	PP	230 x 400 x 150	205 x 325 x 140	9,3	12	6423-30R	640-30R	1 рс	3189	
	PP	230 x 500 x 150	205 x 425 x 140	12,2	12	6523-30R	650-30R	l pc	3189	

PP = Recycled polypropylene: temperature tolerance -20 ... +75°C, withstands the effects of most oils, acids and solvents. Grey, contains small traces of ink residues and the colour tint may vary.

Storage and picking bins

Treston ReBOX storage bins

Particularly suitable for in-house material flows within factories and warehouses. Material: recycled polypropylene (PP) or semiconductive polypropylene (PP). Standard colour: grey.

External dimensions W x D x H mm	Capacity, litres	Quantity/ package	Code	Code ESD
185 x 490 x 250	12.1	12	1949-30R	1949-4ESD*
310 x 490 x 250	22.6	12	3149-30R	3149-4ESD*

* Made to order. Request a quotation.



Picking bins

All of the inner faces are rounded and the front has a distinctive sloping design which facilitates picking. Bins can be hung on the wall on bin rails, or mounted on workbench bin rails. Material: polystyrene (PS). Standard colour: blue RAL 5015.

External dimensions W x D x H mm	Capacity, litres	Quantity/ package	Code blue	Code ESD
99 x 160 x 70	1.1	60	30-1L-6	30-1L-4ESD
198 x 160 x 70	2.2	30	30-2L-6	30-2L-4ESD
198 x 160 x 70*	2.2	30	30-23L-6	30-23L-4ESD
* includes 2 fixed div	iders			



Bin rail

A wall mounting rail for stacking and picking bins. With fixing screws. Made of grey powder coated steel profile.

Length mm	Max load kg	Code
700	50	700



Small drawers

Crystal clear drawers come as standard with self-adhesive labels. Cross and length dividers are available as an accessory. The drawers and their dividers are made of crystal clear polystyrene (PS).

Small drawers							Access	ories		
	Material	External dimensions W x D x H mm	Internal dimensions W x D x H mm	Capacity, litres	Quantity/ package	Code	Cross divider	Max. amount/bin	Length divider	Max. amount/ bin
	PS	55 x 175 x 37	47 x 146 x 32	0.2	120	L-00	V-00	5 pcs	-	-
	PS	69 x 175 x 37	61 x 146 x 32	0.3	96	L-01	V-01	5 pcs	V-012	l pcs
	PS	138 x 175 x 37	128 x 146 x 32	0.6	48	L-02	V-02	5 pcs	V-012	3 pcs
	PS	92 x 175 x 59	82 x 146 x 55	0.7	45	L-04	V-04	5 pcs	V-0456	l pcs
in	PS	277 x 175 x 59	266 x 146 x 55	2.1	15	L06	V-06	5 pcs	V-0456	5 pcs
	PS	138 x 175 x 81	128 x 146 x 74	1.4	24	L-07	V-07	5 pcs	V-078	3 pcs

PS = crystal clear polystyrene

Small drawers ESD

Small drawers ES	D					Accessor	ies
	Material	External dimensions W x D x H mm	Capacity, litres	Quantity /package	Code ESD	Cross divider	Max. amount/bin
	PS	69 x 170 x 40	0.2	96	L-61-4ESD	V-1-4ESD	5 pcs
	PS	92 x 170 x 62	0.7	45	L-64-4ESD	V-4-4ESD	5 pcs

PS = semiconductive polystyrene

Stacking bin racks

On BR racks, stacking bins are inclined at a 20-degree angle, enabling the excellent presentation of products. They offer an efficient storage system for daily use when small components are required frequently. This product includes a grey steel frame in an epoxy powder-coated finish and seven fixed, forward-sloping storage levels, 930 mm in width. Stacking bins must be ordered separately.

Bin rack

Size W x D x H mm	Max load kg	Code	
990 x 500 x 1540	350*	BR-2530	
990 x 600 x 1670	350*	BR-4050	
*Load capacity 50 kg per level.			



1 x stacking bin rack BR-2530 35 x red stacking bin 1930-5

Suitable stacking bins

	Bin code	Quantity/ rail pair	Max. quantity/ rack
Bin rack BR-2530	1525	6 pcs	42 pcs
	1930	5 pcs	35 pcs
Bin rack BR-4050	1940	5 pcs	30 pcs
	1950	5 pcs	30 pcs
	3040	3 pcs	18 pcs
	3050	3 pcs	18 pcs
Details of stacking bins ca	n be found on po	ige 202.	



1 x stacking bin rack BR-4050 30 x grey stacking bin 1940-3





Spare parts

Arm adapters for MH/MA/MA2/MA4

Profile type	Workbench model	мн	MA	MA2	MA4
C-profiles	ТРН, ТРВ	AS2	AS2	AS2	AS4C
Upright profiles	Concept, QuatreX, TED, TP, Heavy duty	AS2	AS2	AS2	AS4

Arm adapters for Concept, QuatreX, TED, Quick Edge, TP and Heavy duty accessories with arms

Profile type	Workbench / trolley model	40 mm arm	60 mm arm
C-profiles	ТРН, ТРВ	-	E824 081-49
AL2X aluminum profiles	WB, QuatreX	890 524-49	890 525-49
Aluminum profiles	WTR	E821 573-49	E821 572-49

Castors

Name	Compatibility	Screw	Code
Castor set Ø 100	53 drawer unit		852 625-00
Castor set Ø 100	45 drawer units, Storage trolley	M10	852 768-00
Castor set Ø 100	Fitter's trolley, Concept and TP benches	M12	834 734-00
Castor set Ø 100 ESD	45 drawer units, Storage trolley	M10	852 774-00
Castor set Ø 100 ESD	Concept and TP benches	M12	860 429-00
Castor set Ø 100	WB bench, QuatreX bench, TED desk	M10	LCS100
Castor set Ø 100 ESD	WB bench, QuatreX bench, TED desk	M10	LCS100 ESD
Castor set Ø 125	TRTA trolley		LCS125
Castor set Ø 125 ESD	TRTA trolley		LCS125 ESD
Castor set Ø 50	Transport skate	M10	853 176-00
Castor set Ø 50 ESD	Transport skate ESD	M10	853 175-00
Fixed castor Ø 150	Service trolley		900 537-00
Swivel castor Ø 100	Service trolley		942 060-00
Swivel castor Ø125, brake	Treston Industrial Multi trolley	M10	10019-00
Swivel castor Ø125	Treston Industrial Multi trolley	M10	10021-00
Swivel castor Ø125 ESD, brake	Treston Industrial Multi trolley ESD	M10	10022-00
Swivel castor Ø125 ESD	Treston Industrial Multi trolley ESD	M10	10020-00
Support castor Ø 100	Tool storage system		943 690-00
Swivel castor Ø100	Heavy duty bench leg, Treston Tower, Heavy duty t	rolley	1987
Fixed castor Ø100	Heavy duty bench leg, Treston Tower, Heavy duty t	rolley	1988
Swivel castor Ø100	SAP trolley	M10	E100 NKM
Swivel castor Ø100 ESD	SAP trolley ESD	M10	e100 NK AM esd
Swivel castor Ø100, brake	SAP trolley	M10	EJ100 NKM
Swivel castor Ø100 ESD, brake	SAP trolley ESD	M10	ej100 NK AM ese

Spare parts for industrial cabinets

Name	Compatibility	Code
Rubber mat 550 x 420	Industrial cabinet 55/100	836716-00
Rubber mat 799 x 420	Industrial cabinet 80/100	836715-00

Drawer unit spare parts

Name	Size W x D x H	Compatibility	Code
Cover with an ESD mat, assembled	450 x 518 x14	45 drawer unit	W87 2107-49
Cover with a rubber mat, assembled	450 x 518 x14	45 drawer unit	W87 2107-41
Cover without mat	450 x 518 x14	45 drawer unit	872 107-49
ESD mat, light grey	445 x 513	45 drawer unit cover	836750-00
Rubber mat, black	445 x 513	45 drawer unit cover	836740-00
Shelf for cabinet version		45 drawer unit	872 043-49
Bracket pair for the shelf		45 drawer units	872 045-51
Castor set Ø 100 ESD		45 drawer units	852 774-00
Base		53 drawer unit	726 354-49
Top cover		53 drawer unit	726 258-49
Rubber mat	525 x 635	53 drawer unit's cover	723 124-00
Cover with rubber mat		70 drawer unit	834 904-41
Rubber mat	676 x 445	71/79 drawer unit's cover / Service trolley cover	854 036-00
Cover with rubber mat	906 x 736	90 drawer unit	854 258-41
Cover with rubber mat	1304 x 736	130 drawer unit	854 259-41

Drawer interior parts for drawer unit 45

Name	Compatibility	Code
Vertical divider	45/100 drawer	872 300-49
Vertical divider	45/150 and 45/200 drawers	872 301-49
Divider plate L=125	45/100 drawer	872 302-49
Divider plate L=185	45/100 drawer	872 303-49
Divider plate L=250	45/100 drawer	872 304-49
Divider plate L=375	45/100 drawe r	872 305-49
Divider plate L=125	45/150 and 45/200 drawers	872 306-49
Divider plate L=185	45/150 and 45/200 drawers	872 307-49
Divider plate L=250	45/150 and 45/200 drawers	872 308-49
Divider plate L=375	45/150 and 45/200 drawers	872 309-49
Divider holder set for drawer interiors (incl. 12 pcs)		853 003-00

Drawer interior parts for drawer units 53, 55, 70, 90 and 130

Name	Compatibility	Code
Divider, L=600	For drawer height 75	872 310-49
Divider, L=600	For drawer height 100	872 311-49
Divider, L=600	For drawer height 150&250	872 312-49
Middle plate, L=100	For drawer height 75	832 525-49
Middle plate, L=150	For drawer height 75	832 526-49
Middle plate, L=300	For drawer height 75	832 527-49
Middle plate, L=100	For drawer height 100	832 528-49
Middle plate, L=150	For drawer height 100	832 529-49
Middle plate, L=300	For drawer height 100	832 530-49
Middle plate, L=100	For drawer height 150 & 250	832 533-49
Middle plate, L=150	For drawer height 150 & 250	832 531-49
Middle plate, L=300	For drawer height 150 & 250	832 532-49
Middle plate holder set, 12 pcs		853 003-00
Divider side holder 75	For drawer height 75	854 282-49
Divider side holder 100	For drawer height 100	854 264-49
Divider side holder 150	For drawer height 150 & 250	854 265-49
Tool trough 150/4	150x150mm, 4x33 troughs	837 460-00
Tool trough 150/3	150x150mm, 3x45 troughs	837 450-00
Tool trough 150/2	150x150mm, 2x70 troughs	837 430-00
Middle plate, tool troughs, 33 mm	For tool trough 150/4	837 490-00
Middle plate, tool troughs, 45 mm	For tool trough 150/3	837 480-00
Middle plate, tool troughs, 70 mm	For tool trough 150/2	837 470-00
Pick-up box 149 x 85 x 48 mm		851 843-00

Spare parts labels for plastic bins, dividers and small drawers

Name	Size W x H mm	Min. order quantity	Compatibility	Code
Label for bin	82 x 41	15 pcs	30105010-1/-3/-5-/-6, 30105010-4ESD, 3010, 4010, 5010-7 BIOX	1868
Label for bin	12×41	15 pcs	30156015-1/-3/-5/-6, 30156015-4ESD	3532
Label for bin	176 x 41	15 pcs	30206020-1/-3/-5/-6, 30206020-4ESD, 3020, 4020, 5020-7 BIOX	1123
Label for bin	77 x 26	12 pcs	1949-30R, 1949-4ESD, 3149-30R, 3149-4ESD, 6546-30R, 6545-30R, 6544-30R	1789
Label for bin	85,5 x 36,5	40 pcs	6310-30R, 6410-30R, 6510-30R, 6320-30R, 6420-30R, 6520-30R	1778
Label for bin	57 x 18	20 pcs	6547-30R	1790
Label for bin	135 x 48	8/A4	6316-30R, 6416-30R, 6516-30R	3190
Label for bin	100 x 48	12/A4	6323-30R, 6423-30R, 6523-30R	3189
Label for cross divider	59 x 30	20 pcs	D-10, D-15, D-20, D-10-4ESD, D-15-4ESD, D-20-4ESD, D-10 BIOX, D-20 BIOX	1792
Label for cross divider	137 x 34	20 pcs	616	1828
Label for small drawer	42 x 15,5	95/ A4	L-00, 30-1L-6, 30-1L-4ESD, 30-2L-6, 30-2L-4ESD, 30-23L-6, 30-23L-4ESD	3195
Label for small drawer	52,5 x 15,5	76/A4	L-01, L-02	3196
Label for small drawer	70 x 24,6	36/A4	L-04, L-06	3197
Label for small drawer	52,5 x 22,7	52/A4	L-07	3198
Label for small drawer	65,5 x 17	12 pcs	L-61-4ESD	1119
Label for small drawer	86,5 x 25	12 pcs	L-64-4ESD	1120

TRESTON - WORKSPAC	CES FOR HAPPIER WORKFACES
--------------------	---------------------------

Download free eBooks



Increasing productivity with proper ergonomics

This informational e-book will help you learn how ergonomic environments can have a direct influence on employee well-being, the reduction of time and waste, and ultimately, greater productivity.



6-point checklist for creating and maintaining ESD-protected areas

This informational e-book lists 6 steps for setting up an ESD-protected area in your workplace. No matter whether you need just one workbench or a full-scale production line, the same principles apply to ensuring that ESD protection functions as it should.



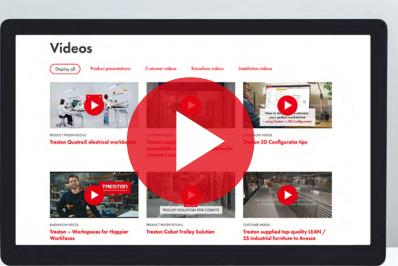
LEAN thinking perfects production processes

This e-book will help you understand LEAN philosophy and how Treston, as a manufacturer of technical facilities and ergonomic furniture, can help you with the LEAN thinking to perfect your production processes.

These and more educative and useful e-books available on our website: <u>treston.com/catalogues-and-brochures</u>



Product animations, informational videos and more!



treston.com/videos

What our customers say



"Several competitor products we viewed didn't give us the same level of confidence, modularity and robustness"

– David Walch, Operations Director, FT Technologies

CHRISTIE'S

"Treston was a great partner in designing a custom packing bench and worktable solution for Christie's."

> – Emily Sarokin, Christie's Auction House NYC



"The two most important goals were ergonomics and efficiency. This we have reached by using Treston."

> – Lisanne Broer-van Abeelen, bol.com fulfilment center



"Thank you for the informative day at Treston. Your great team impressed me with their knowledge."

– M. Huber, Kaiserslautern, SKS Welding Systems GmbH



"SNCF chose Treston for high quality, ergonomics and modularity enabling future modifications ."

– David Lacour, Head of Proximity Tachometry, SNCF Mobility Read all our customer stories at:

treston.com/about-us/ customer-stories

HEADQUARTERS

Treston Oy Sorakatu 1 FI-20730 Turku Tel. +358 10 4469 11 sales@treston.com www.treston.com

GERMANY

Treston Deutschland GmbH Friedrich-Ebert-Damm 143 22047 Hamburg Tel. +49 40 8816 5022 - 0 info.de@treston.com www.treston.de

USA

Treston, Inc. 156 Bluffs Court Canton, GA 30114 Tel. +1 770-721-7980 infousa@treston.com www.treston.us

FACTORIES

Treston Oy, Turku plant Sorakatu 1 FI-20730 Turku Tel. +358 10 4469 11 sales@treston.com www.treston.fi

Treston Deutschland GmbH Niederlassung Raunheim Frankfurter Straße 101 65479 Raunheim Tel. +49 6142 992 50 mail.de@treston.com www.treston.de

PREMIUM PARTNERS:

info.se@treston.com www.treston.se

Polygonvägen 73

Tel. +46 8 511 791 60

187 66 Täby

BENELUX

Human Workspace BV Mechelaarstraat 17 4903 RE Oosterhout Tel. +31 162 454 383 sales@humanworkspace.nl www.humanworkspace.nl

Treston Oy, Jyväskylä plant PO Box 33 (Sohlberginkatu 10)

FI-40351 Jyväskylä

sales@treston.com

www.treston.fi

SWEDEN

Treston AB

Tel. +358 10 4469 11

FRANCE

Treston France SARL Z.A.C. de la Bonne Rencontre 1, voie Gallo Romaine, Quincy-Voisins 77334 Meaux Cedex Tel. +33 1 64 17 11 11 infofr@treston.com www.treston.fr

UNITED KINGDOM

Treston Ltd Treston House 5b Bone Lane, Newbury Berkshire, RG14 5SH Tel. +44 1635 521521 salesuk@treston.com www.treston.com

NORWAY

Industrimøbler AS Bjørnerudveien 12A 1266 Oslo Tel. +47 22 25 05 00 post@industrimobler.no www.industrimobler.no



Thanks to our global sales network, you can receive local support and customer service anywhere in the world.

Find your nearest retailer: www.treston.com/contact-us



Workspaces for happier workfaces.

This is our aspiration. This is our promise. This is what Treston is all about.

With decades of experience, in-depth understanding of ergonomics in industrial environments, unmatched ESD competence and proven LEAN knowhow we at Treston are in a unique position to help our customers in keeping their business and people in good shape.

treston.com

CHRISTIE'S

"Treston was a great partner in designing a custom packing bench and worktable solution for Christie's."

> – Emily Sarokin, Christie's Auction House NYC



"Treston solutions' simple shape and colour and the ergonomic features make working easy and pleasant."

> – Thorsten Timmermann, Sennheiser